Proposed Re-evaluation Decision

PRVD2015-01

# **Glyphosate**

(publié aussi en français)

13 April 2015

This document is published by the Health Canada Pest Management Regulatory Agency. For further information, please contact:

Publications
Pest Management Regulatory Agency
Health Canada
2720 Riverside Drive
A.L. 6607 D
Ottawa, Ontario K1A 0K9

Internet: pmra.publications@hc-sc.gc.ca healthcanada.gc.ca/pmra Facsimile: 613-736-3758 Information Service: 1-800-267-6315 or 613-736-3799

pmra.infoserv@hc-sc.gc.ca



ISSN: 1925-0959 (print) 1925-0967 (online)

Catalogue number:

H113-27/2015-1E (print) H113-27/2015-1E-PDF (PDF version)

#### © Her Majesty the Queen in Right of Canada, represented by the Minister of Health Canada, 2015

All rights reserved. No part of this information (publication or product) may be reproduced or transmitted in any form or by any means, electronic, mechanical, photocopying, recording or otherwise, or stored in a retrieval system, without prior written permission of the Minister of Public Works and Government Services Canada, Ottawa, Ontario K1A 0S5.

# **Table of Contents**

Overview.		1
What Is	the Proposed Re-evaluation Decision?	
What Do	oes Health Canada Consider When Making a Re-evaluation Decision?	1
What Is	Glyphosate?	2
	Considerations	
Proposed	d Measures to Minimize Risk	7
	dditional Scientific Information is Being Requested?	
	ps	
Science Ev	valuation	9
1.0	Introduction	9
2.0	The Technical Grade Active Ingredient, Its Properties and Uses	9
2.1	Identity of the Technical Grade Active Ingredient	
2.2	Physical and Chemical Properties of the Technical Grade Active Ingredient	10
2.3	Polyethoxylated Tallow Amines	10
2.4	Description of Registered Glyphosate Uses	10
3.0	Impact on Human and Animal Health	
3.1	Toxicology Summary	11
3.2	Dietary Exposure and Risk Assessment	17
3.2.1	Determination of Acute Reference Dose	
3.2.2	Acute Dietary Exposure and Risk Assessment	
3.2.3	Determination of Acceptable Daily Intake	20
3.2.4	Chronic Dietary Exposure and Risk Assessment	20
3.3	Exposure from Drinking Water	
3.3.1	Concentrations in Drinking Water	
3.3.2	Drinking Water Exposure and Risk Assessment	
3.4	Occupational and Non-Occupational Exposure and Risk Assessment	21
3.4.1	Toxicology Endpoint Selection for Occupational and Non-Occupational Risk	
	Assessment	
3.4.2	Occupational Exposure and Risk Assessment	
3.4.3	Non-Occupational Exposure and Risk Assessment	
3.5	Aggregate Exposure and Risk Assessment	
3.5.1	Toxicology Endpoint Selection for Aggregate Risk Assessment	
3.5.2	Residential and Non-Occupational Aggregate Exposure and Risk Assessment	
3.6	Polyethoxylated Tallow Amines	
3.7	Incident Reports Related to Human Health	
4.0	Impact on the Environment	
4.1	Fate and Behaviour in the Environment	
4.2	Environmental Risk Characterization	
4.2.1	Risks to Terrestrial Organisms.	
4.2.2	Risks to Aquatic Organisms	
4.2.3	Incident Reports Related to the Environment	40

5.0	Value	41
5.1	Value of Glyphosate	41
5.2	Commercial Class Products	43
5.3	Domestic Class Products	43
6.0	Pest Control Product Policy Considerations	44
6.1	Toxic Substances Management Policy Considerations	44
6.2	Formulants and Contaminants of Health or Environmental Concern	
7.0	Organisation for Economic Co-operation and Development Status of	
	Glyphosate	46
8.0	Summary	47
8.1	Human Health and Safety	47
8.1.1	Dietary Risk	47
8.1.2	Non-Occupational Risk	47
8.1.3	Occupational Risk	47
8.1.4	Aggregate Risk	47
8.1.5	Polyethoxylated Tallow Amines	
8.2	Environmental Risk	48
8.3	Value	
9.0	Proposed Re-evaluation Decision	
9.1	Proposed Regulatory Actions	49
9.1.1	Proposed Regulatory Action Related to Human Health	49
9.1.2	Proposed Regulatory Action Related to the Environment	50
9.1.3	Other Label Amendments	
9.2	Additional Data Requirements	
List of Abb	breviations	53
Appendix 1		
	Discontinued Products or Products with a Submission for Discontinuation a	
	May 2012, Based Upon the PMRA's Electronic Pesticide Regulatory System	
	PRS) Database <sup>1</sup>	
Appendix 1	IIa Registered Commercial Class Uses of Glyphosate in Canada as of 3 May 20	)12.
	Uses From Discontinued Products or Products With a Submission for	
	Discontinuation are Excluded <sup>1</sup>	
Appendix 1	IIb Registered Domestic Class Uses of Glyphosate in Canada as of 23 October 2	2012.
	Uses from Discontinued Products or Products with a Submission for	
	Discontinuation are Excluded. <sup>1</sup>	69
Appendix 1	,	
	.1ASummary of Toxicology Studies for Glyphosate Acid	
	.1BSummary of Toxicology Studies for AMPA	
Table III	1.2 Toxicological Points of Departure for Use in Human Health Risk Assessment	
	Glyphosate Acid, AMPA, N-acetyl glyphosate and N-acetyl AMPA	
Appendix	, ,	
Table IV	7.1 Dietary Exposure and Risk Estimates for Glyphosate	93

Appendix V	Food Residue Chemistry Summary	. 95
Table V.1	Residue Definitions	
Appendix VI	Supplemental Maximum Residue Limit Information, International Situation and	d
	Trade Implications	101
Table VI.1		101
Table VI.2	Canadian Maximum Residue Limits and International Tolerances / Maximum	
	Residue Limits for Glyphosate	104
Table VI.3	Comparison of Residue Definitions derived by Canada, United States,	
	JMPR/Codex and European Union	
Appendix VII	Agricultural Mixer/Loader/Applicator and Postapplication Risk Assessment	111
	Commercial Mixer/Loader/Applicator Exposure and Risk Assessment	
Table VII.2	Mixer/Loader Tree Injection Exposure and Risk Assessment	111
	Commercial Postapplication Exposure and Risk Assessment	
	I Non-Occupational Risk Assessment	
Table VIII.	Adult Short-Term Residential Applicator Exposure	117
Table VIII.2	2Adult, Youth and Children Short-term Postapplication Exposure and Risk	
	Assessments on Lawns and Turf	118
Table VIII.3	3Adult, Youth and Children Short-term Postapplication Exposure and Risk	
	Assessments on Golf Course Turf	118
Table VIII.4	4Incidental Oral Exposure Estimates and MOEs for Hand-to-Mouth Transfer to	
	Children	119
Table VIII.	Sincidental Oral Exposure Estimate and MOE for Object-to-Mouth Transfer to	
	Children	
	Bystander Exposure and Risk Assessment	
Appendix IX	Aggregate Risk Assessment	
Table IX.1	Aggregate Risk Assessment	
Appendix X	Environmental Fate, Toxicity and Risk Assessment of Glyphosate	123
Table X.1	Fate and Behaviour of Glyphosate, Its Transformation Product AMPA and the	
	Formulant POEA in the Terrestrial Environment.	123
Table X.2	Fate and Behaviour of Glyphosate, its Transformation Product AMPA and the	
	Formulant POEA in the Aquatic Environment	133
Table X.3	Estimated Environmental Concentrations Based on Crop and Maximum	
m 11 *** 1	Application Rates of Canadian Registered Products Containing Glyphosate	136
Table X.4	Maximum Estimated Environmental Concentrations in Vegetation and Insects	
	after Direct Coarse Droplet Applications of Glyphosate at Maximum Rates on	
	Apples $(2 \times 4320 \text{ g ae/ha} + 1 \times 3960 \text{ g ae/ha})$ at 14-day Intervals and a 14.4 day	
m 11 xx 5	Foliar DT <sub>50</sub> )	
Table X.5	Refined Estimated Environmental Concentrations in Vegetation and Insects aft	
	Direct Coarse Droplet Applications of Glyphosate at Maximum Rates on Apple	
	$(2 \times 4320 \text{ g ae/ha} + 1 \times 3960 \text{ g ae/ha}$ at 14-day Intervals, 14.4 day Foliar DT <sub>50</sub>	
T 11 T 6	3% drift)	
Table X.6	The Estimated Environmental Concentration of Glyphosate in Water (mg a.e./I	/
	at 15 and 80 cm Depth as a Result of Direct Application from Uses on Various	
	Crops	138

Table X.7	Refined Estimated Environmental Concentration of Glyphosate in Water (mg a.e./L) at 15 and 80 cm Depth as a Result of Direct Application from Uses on Various Crops
Table X.8	Toxicity Values of Glyphosate Technical, Glyphosate Formulations and the Transformation Product AMPA to Earthworms and the Collembolan <i>Folsomia candida</i>
Table X.9	Toxicity Values of Glyphosate Technical and its Formulations to Honeybees 141
	Toxicity Values of Glyphosate Technical and its Formulations to Beneficial
	Insects
	Toxicity Values of Glyphosate Technical and its Formulations to Birds
	Toxicity Values of Glyphosate Technical and its Formulations to Mammals 148
	Toxicity Values of Glyphosate Technical and its Formulations to Terrestrial Plant – Seedling Emergence
	Toxicity Values of Glyphosate Technical and its Formulations to Terrestrial Plant – Vegetative Vigour
Table X.15	Effects of Single Exposure to a Glyphosate Formulation (Roundup Herbicide) on Two-Year-Old Green Ash, <i>Fraxinus subintegerrima</i> , Under Field Conditions (PMRA 1883054)
Table X.16	Toxicity Effects of Glyphosate Technical, Glyphosate Formulations, the Transformation Products AMPA and the Formulant POEA to Aquatic Organisms
Table X.17	Summary of Species Sensitivity Distributions (SSDs) for Glyphosate, Its Major Tramsformation Product AMPA and the Formulant POEA: HC <sub>5</sub> OR Most Sensitive Species by Taxonomic Group: Fish, Aquatic Invertebrates, Amphibians, AquaticPlants, Algae and Terrestrial Plants
Table X.18	Risk Quotients for Earthworms and the Soil Benefecials Exposed to the Glyphosate Technical, Glyphosate Formulations and the Transformation Product AMPA
Table X.19	Screening and Refinement Level Risk Assessment and Risk Quotients for Bees and Predators and Parasitic Arthropods Exposed to the Glyphosate Technical, Glyphosate Formulations and the Transformation Product AMPA
Table X.20	Screening Level Risk Assessment for Birds and Mammals Exposed to Glyphosate Technical
Table X.21	Risk Assessment Refinement for Birds Exposed to Glyphosate Technical 210
Table X.22	Screening Level Risk Assessment for Glyphosate Formulations Exposed to Wild Birds and Mammals – Single Application Rate
Table X.23	Further Characterization of Risks of Glyphosate Formulations to Wild Birds – Single Application Rate
Table X.24	Further Characterization of the Risk of Glyphosate Technical to Wild Mammals 214
	Further Characterization of Risks of Glyphosate Formulations to Wild Mammals – Single Application Rate
Table X.26	Risk Assessment (In-field and Off-field) and Risk Quotients for Terrestrial Vascular Plants (Seedling Emergence and Vegetative Vigour) at the Maximum Rate of Application for Glyphosate in Different Crop Productions

Table X.27	Screening Level Risk Assessment of Glyphosate Technical, Glyphoate Formulations, the Transformation Product AMPA and the Formulant POEA to
	Aquatic Organisms Following Ground Boom Application in Different Crop
	Productions
Table X.28	Further Risk Characterization of Glyphosate Technical, Glyphosate Formulations,
	Transformation Product AMPA and the Formulant POEA Exposed to Aquatic
	Organisms Following Drift from Ground Boom or Aerial Applications in
	Different Crop Productions
Table X.29	Further Risk Characterization of Glyphosate Technical and Glyphosate
	Formulations Exposed to Aquatic Organisms Following Runoff in Different Crop
	Productions 226
Table X.30	Further Risk Characterization of Glyphosate Technical, Glyphosate Formulations,
	Transformation Product AMPA and the Formulant POEA Exposed to Aquatic
	Organisms Using Freshwater Monitoring Data in Different Crop Productions 227
Appendix XI	Glyphosate Aquatic Ecoscenario and Drinking Water Assessment
Table XI.1	Major Groundwater and Surface Water Model Inputs for Level 1 Assessment of
	Glyphosate and AMPA (Combined Residues)
Table XI.2	1 ,
Table XI.3	Level 1 Aquatic Ecoscenario Modelling EECs (µg a.e./L) in Water Column for
m 11 *** 1	Glyphosate in a Water Body 0.8 m Deep, Excluding Spray Drift
Table XI.4	Level 1 Aquatic Ecoscenario Modelling EECs (µg a.e./L) in Water Column for
m 11 xxx 5	Glyphosate in a Water Body 0.15 m Deep, Excluding Spray Drift
Table XI.5	Level 1 Aquatic Ecoscenario Modelling EECs (µg a.e./L) in Pore Water for
m 11 xxx c	Glyphosate in a Water Body 0.8 m Deep, Excluding Spray Drift
Table XI.6	Level 1 Estimated Environmental Concentrations of the Combined Residue
T 11 XX 7	(Glyphosate and AMPA) in Potential Drinking Water
Table XI.7	Level 2 Estimated Environmental Concentrations of the Combined Residue
1. 3711	(Glyphosate and AMPA) in Potential Drinking Water
Appendix XII	1 2 31
Table 1	Buffer Zones for the Protection of Aquatic Organisms and Terrestrial Plants from
T 11 2	Spray Drift of Glyphosate Products Formulated with POEA
Table 2.	Buffer Zones for the Protection of Aquatic Organisms and Terrestrial Plants from
2 of orongos	Spray Drift of Glyphosate Products without POEA

#### **Overview**

# What Is the Proposed Re-evaluation Decision?

After a re-evaluation of the herbicide glyphosate, Health Canada's Pest Management Regulatory Agency (PMRA), under the authority of the <u>Pest Control Products Act</u> and Regulations, is proposing continued registration of products containing glyphosate for sale and use in Canada.

An evaluation of available scientific information found that products containing glyphosate do not present unacceptable risks to human health or the environment when used according to the proposed label directions. As a condition of the continued registration of glyphosate uses, new risk reduction measures are proposed for the end-use products registered in Canada. No additional data are being requested at this time.

This proposal affects the products containing glyphosate registered in Canada. Once the final re-evaluation decision is made, the registrant will be instructed on how to address any new requirements.

This Proposed Re-evaluation Decision is a consultation document<sup>1</sup> that summarizes the science evaluation for glyphosate and presents the reasons for the proposed re-evaluation decision. It also proposes new risk reduction measures to further protect human health and the environment.

The information is presented in two parts. The Overview describes the regulatory process and key points of the evaluation, while the Science Evaluation provides detailed technical information on the assessment of glyphosate.

The PMRA will accept written comments on this proposal up to 60 days from the date of publication of this document. Please forward all comments to Publications (please see contact information indicated on the cover page of this document).

# What Does Health Canada Consider When Making a Re-evaluation Decision?

Health Canada's pesticide re-evaluation program considers potential risks as well as the value of pesticide products to ensure they meet modern standards established to protect human health and the environment. Re-evaluation draws on data from registrants, published scientific reports, information from other regulatory agencies and any other relevant information.

In 2010, Health Canada published a re-evaluation work plan for glyphosate (REV2010-02) outlining the focus of this re-evaluation and indicating that the PMRA is working cooperatively with the United States Environmental Protection Agency on the re-evaluation of glyphosate. As part of this re-evaluation, the effect of Polyethoxylated Tallow Amines (POEA) and the metabolite and transformation product Aminomethylphosphonic acid (AMPA) are also included.

<sup>&</sup>quot;Consultation statement" as required by subsection 28(2) of the *Pest Control Products Act*.

For more details on the information presented in this overview, please refer to the Science Evaluation section of this consultation document.

## What Is Glyphosate?

Glyphosate is a non-selective herbicide registered for post-emergence control of a wide spectrum of weeds including annual and perennial broadleaf and grassy weeds, weedy trees and brush. It is registered under various forms including glyphosate acid, glyphosate isopropylamine or ethanolamine salt, glyphosate mono-ammonium or diammonium salt, glyphosate potassium salt and glyphosate dimethylamine salt. Another form, glyphosate trimethylsulfonium salt, was voluntarily discontinued by the registrant and therefore is not included in the current reevaluation.

Glyphosate is registered for use on the following Use-Site Categories (USC): Forests and Woodlots, Industrial Oil Seed Crops and Fibre Crops, Terrestrial Feed Crops, Terrestrial Food Crops, Industrial and Domestic Vegetation Control Non-food Sites, Ornamentals Outdoors and Turf.

Glyphosate products are formulated as solutions, pastes or tablets and can be applied using ground or aerial equipment. Some special application techniques are also used.

#### **Health Considerations**

## Can Approved Uses of Glyphosate Affect Human Health?

Products containing glyphosate acid are unlikely to affect your health when used according to label directions.

Potential exposure to glyphosate may occur through the diet (food and water), when handling and applying the products containing glyphosate, or by entering treated sites. When assessing health risks, two key factors are considered: the levels at which no health effects occur in animal testing and the levels to which people may be exposed. The dose levels used to assess risks are established to protect the most sensitive human population (for example, children and nursing mothers). Only uses for which exposure is well below levels that cause no effects in animal testing are considered acceptable for registration.

Toxicology studies in laboratory animals describe potential health effects from varying levels of exposure to a chemical and identify the dose at which no effects are observed. The health effects noted in animals occur at doses more than 100 times higher (and often much higher) than levels to which humans are normally exposed when glyphosate products are used according to label directions.

In laboratory animals, glyphosate was of low acute oral, dermal and inhalation toxicity. Glyphosate did not cause skin irritation or an allergic skin reaction. It was severely irritating to the eyes.

Short and long term (lifetime) animal toxicity tests, as well as numerous peer-reviewed studies from the published scientific literature were assessed for the potential of glyphosate to cause neurotoxicity, immunotoxicity, chronic toxicity, cancer, reproductive and developmental toxicity, and various other effects. The most sensitive endpoints used for risk assessment included clinical signs of toxicity and developmental effects. There was no indication that the young were more sensitive than the adult animal. The risk assessment approach ensures that the level of exposure to humans is well below the lowest dose at which these effects occurred in animal tests.

The World Health Organization's (WHO) International Agency for Research on Cancer (IARC) recently assigned a hazard classification for glyphosate as "probably carcinogenic to humans". It is important to note that a hazard classification is not a health risk assessment. The level of human exposure, which determines the actual risk, was not taken into account by WHO (IARC). Pesticides are registered for use in Canada only if the level of exposure to Canadians does not cause any harmful effects, including cancer.

#### Residues in Food and Water

#### Dietary risks from food and water are not of concern.

Reference doses define levels to which an individual can be exposed over a single day (acute) or lifetime (chronic) and expect no adverse health effects. Generally, dietary exposure from food and water is acceptable if it is less than 100% of the acute reference dose or chronic reference dose (acceptable daily intake). An acceptable daily intake is an estimate of the level of daily exposure to a pesticide residue that, over a lifetime, is believed to have no significant harmful effects.

Potential acute and chronic dietary exposures to glyphosate were estimated from residues of glyphosate and relevant metabolites in both treated crops and drinking water. Exposure to different subpopulations, including children and women of reproductive age, were considered. The acute dietary exposure estimate (in other words, from food and drinking water) at the 95<sup>th</sup> percentile represents 31% of the acute reference dose (ARfD) for females 13-49 years of age and ranges from 12% to 45% of the ARfD for all other population subgroups. The chronic dietary exposure estimate for the general population represents 30% of the acceptable daily intake (ADI). Exposure estimates for population subgroups range from 20% of the ADI (for adults aged 50 years or older) to 70% of the ADI (for children 1-2 years old). Thus, acute and chronic dietary risks are not of concern.

The Food and Drugs Act prohibits the sale of adulterated food; that is, food containing a pesticide residue that exceeds the established maximum residue limit (MRL). Pesticide MRLs are established for Food and Drugs Act purposes through the evaluation of scientific data under the *Pest Control Products Act*. Each MRL value defines the maximum concentration in parts per million (ppm) of a pesticide allowed in or on certain foods. Food containing a pesticide residue that does not exceed the established MRL does not pose a health risk concern.

Canadian MRLs for glyphosate are currently specified for a wide range of commodities (MRL database). Residues in all other agricultural commodities, including those approved for treatment in Canada but without a specific MRL, are regulated under Subsection B.15.002(1) of the Food and Drug Regulations, which requires that residues do not exceed 0.1 ppm. The current MRLs for glyphosate can be found in Appendix VII of this document. Separate MRLs have been established for the trimethylsulfonium (TMS) cation, the major metabolite of the glyphosate-TMS salt, in/on a variety of commodities. Given that all glyphosate-TMS-containing products have been discontinued, it is proposed that all MRLs for the TMS cation be revoked.

#### Risks in Residential and Other Non-Occupational Environments

#### Non-occupational risks are not of concern when used according to label directions.

Residential exposure may occur from the application of products containing glyphosate to residential lawns, and turf (including golf courses). Residential handler exposure would occur from mixing, loading and applying domestic-class glyphosate products. These products can be applied as a liquid by a manually pressurized handwand, backpack, sprinkler can and ready-to-use sprayer.

Residential postapplication exposure may occur while performing activities on treated areas. Treated areas include areas treated by residential handlers as well as residential areas treated by commercial applicators. Exposure would be predominantly dermal. Incidental oral exposure may also occur for children (1 to < 2 years old) playing in treated areas.

For all domestic class products, the target dermal and inhalation margins of exposure (MOE) were met for adults applying glyphosate and are not of concern. Residential postapplication activities also met the target dermal MOE for all populations (including golfers) and are not of concern. For incidental oral exposure, the target oral MOEs were met for children (1 to < 2 years old) and are not of concern.

Non-occupational scenarios were aggregated with background (chronic) dietary exposure (food and drinking water). The resulting aggregate risk estimates reached the target MOE for all uses and are not of concern

#### Non-occupational risks from bystander dermal exposure are not of concern.

Bystander exposure may occur when the general public enter non-cropland areas (for example, hiking through forests or parks) that have recently been treated with glyphosate. The resulting risk estimates associated with bystander dermal exposure exceeded the target MOE for all populations and are not of concern.

#### Occupational Risks from Handling Glyphosate

#### Occupational risks to handlers are not of concern when used according to label directions.

Risks to handlers are not of concern for all scenarios. Based on the precautions and directions for use on the original product labels reviewed for this re-evaluation, risk estimates associated with mixing, loading and applying activities exceeded target dermal and inhalation MOEs and are not of concern

#### Postapplication risks are not of concern for all uses.

Postapplication occupational risk assessments consider exposures to workers entering treated sites in agriculture. Based on the current use pattern for agricultural scenarios reviewed for this re-evaluation, postapplication risks to workers performing activities, such as scouting, exceeded target dermal MOEs and are not of concern. A restricted entry interval of 12 hours is proposed for agricultural sites.

#### **Polyethoxylated Tallow Amines**

POEA is a family of several compounds that are used as surfactants in many glyphosate products registered in Canada. No human health risks of concern were identified, provided end-use products contain no more than 20% POEA by weight. All of the currently registered glyphosate end-use products in Canada meet this limit.

#### **Environmental Considerations**

#### What Happens When Glyphosate Is Introduced Into the Environment?

When used according to proposed label directions, glyphosate products do not pose an unacceptable risk to the environment. Labelled risk-reduction measures mitigate potential risks posed by glyphosate formulations to non-target plants and freshwater/marine/estuarine organisms.

When glyphosate is released into the environment, it can enter soil and surface water. Glyphosate breaks down in soil and water and is not expected to persist for long periods of time. Glyphosate produces one major transformation product in soil and water, aminomethyl phosphonic acid (AMPA), which can persist in the environment. Carryover of glyphosate and AMPA into the next growing season is not expected to be significant. Glyphosate and AMPA are not expected to move downward through the soil and are unlikely to enter groundwater.

Glyphosate dissolves readily in water but is expected to move into sediments in aquatic environments. Glyphosate is not expected to enter the atmosphere. Glyphosate and AMPA are unlikely to accumulate in animal tissues.

Certain glyphosate formulations include a surfactant composed of POEA compounds. At high enough concentrations, POEA is toxic to aquatic organisms but is not expected to persist in the environment. While, in general, glyphosate formulations that contain POEA are more toxic to freshwater and marine/estuarine organisms than formulations that do not contain POEA, they do not pose an unacceptable risk to the environment when used as directed on the label.

In the terrestrial environment the only area of risk concern identified from the available data was for terrestrial plants and therefore spray buffer zones are required to reduce exposure to sensitive terrestrial plants.

Glyphosate formulations pose a negligible risk to freshwater fish and amphibians, but may pose a risk to freshwater algae, freshwater plants, marine/estuarine invertebrates and marine fish if exposed to high enough concentrations. Hazard statements and mitigation measures (spray buffer zones) are required on product labels to protect aquatic organisms.

Glyphosate, AMPA and POEA do not meet all Toxic Substances Management Policy (TSMP) Track 1 criteria and are not considered Track 1 substances. Other than incident reports of damage to plants, there are currently no environmental incident reports involving glyphosate in Canada.

#### **Value Considerations**

#### What is the Value of Glyphosate?

Glyphosate plays an important role in Canadian weed management in both agricultural production and non-agricultural land management and is the most widely used herbicide in Canada.

Glyphosate is an important herbicide for Canadian agriculture, for the following reasons:

- Due to its broad and flexible use pattern and its wide weed-control spectrum, it is the most widely used herbicide in several major crops grown in Canada such as canola, soybean, field corn and wheat. It is also one of only a few herbicides regularly used in fruit orchards such as apple.
- It is the essential herbicide for use on the glyphosate tolerant crops (GTCs) including canola, soybean, corn, sweet corn and sugar beet. The combination of GTCs and glyphosate has been adopted as an important agricultural production practice in Canada.
- It has a wide application window ranging from pre-seeding to after seeding (prior to crop emergence), in-crop, pre-harvest or post-harvest, providing a flexible and effective weed management program.
- It is one of few herbicides that can also be used as harvest management and desiccation treatment.
- Post-harvest stubble treatment with glyphosate allows reduced or zero tillage, which has facilitated the adoption of conservation agriculture that results in improved soil quality.

Glyphosate is also an important weed management tool and is widely used for weed control in non-agricultural land management, such as forestry, industrial areas, and along rights-of-way. It is an effective tool for control of many invasive weed species and is also used in the control of toxic plants such as poison ivy.

### **Proposed Measures to Minimize Risk**

Labels of registered pesticide products include specific instructions for use. Directions include risk-reduction measures to protect human health and the environment. These directions must be followed by law. As a result of the re-evaluation of glyphosate, the PMRA is proposing further risk-reduction measures for product labels.

#### **Human Health**

- To protect workers entering treated sites a restricted-entry interval of 12 hours is proposed for agricultural uses.
- To protect by standers, a statement indicating to apply only when the potential for drift to areas of human habitation or areas of human activity such as houses, cottages, schools and recreational areas is minimal is required.

#### Environment

- Environmental hazard statements to inform users of its toxicity to non-target species.
- Spray buffer zones to protect non-target terrestrial and aquatic habitats are required.
- To reduce the potential for runoff of glyphosate to adjacent aquatic habitats, precautionary statements for sites with characteristics that may be conducive to runoff and when heavy rain is forecasted are required. In addition, a vegetative strip between the treatment area and the edge of a water body is recommended to reduce runoff of glyphosate to aquatic areas.

# What Additional Scientific Information is Being Requested?

There are no additional data requirements proposed as a condition of continued registration of glyphosate products.

# **Next Steps**

Before making a final re-evaluation decision on glyphosate, the PMRA will consider any comments received from the public in response to this consultation document. A science-based approach will be applied in making a final decision on glyphosate. The PMRA will then publish a Re-evaluation Decision<sup>2</sup> that will include the decision, the reasons for it, a summary of comments received on the proposed decision and the PMRA's response to these comments.

<sup>&</sup>lt;sup>2</sup> "Decision statement" as required by subsection 28(5) of the *Pest Control Products Act*.

#### **Science Evaluation**

#### 1.0 Introduction

Glyphosate is a non-selective systemic herbicide. As an aminophosphonic analogue of the natural amino acid glycine, glyphosate is classified as a Weed Science Society of America Group 9 herbicide. It disrupts the shikimic acid pathway through inhibition of the enzyme 5-enolpyruvylshikimate-3-phosphate (EPSP) synthase. The resulting deficiency in EPSP production leads to reductions in aromatic amino acids (phenylalanine, tyrosine and tryptophan) that are vital for protein synthesis and plant growth.

Following the re-evaluation announcement for glyphosate, the registrants of the technical grade active ingredient indicated their support to continue registration of all uses included on the labels of end-use products (EPs) containing glyphosate in Canada. Registrants of all Canadian glyphosate products are listed in Appendix I.

Herbicide

#### The Technical Grade Active Ingredient, Its Properties and Uses 2.0

#### 2.1 **Identity of the Technical Grade Active Ingredient**

Glyphosate **Common Name** 

**Chemical Family** Organophosphorus

**Chemical Name** 

**Function** 

**International Union of Pure** N-(phosphonomethyl)glycine

and Applied Chemistry

(IUPAC)

2 *N*-(phosphonomethyl)glycine **Chemical Abstracts Service** 

(CAS)

**CAS Registry Number** 1071-83-6

Molecular Formula C<sub>3</sub>H<sub>8</sub>NO<sub>5</sub>P

Structural Formula HOOC—CH<sub>2</sub>—NH—CH<sub>2</sub>—P—OH

169.1

The purity (in other words, guarantee) of the currently registered technical grade active ingredient is provided in Appendix I.

Identity of relevant impurities of human health or environmental concern include the following:

Based on the manufacturing process used, impurities of human health or environmental concern as identified in the *Canada Gazette*, Part II, Vol. 142, No. 13, SI/2008-67 (2008-06-25), including TSMP Track 1 substances, are not expected to be present in the product.

#### 2.2 Physical and Chemical Properties of the Technical Grade Active Ingredient

Property	Result
Vapour pressure at 25°C	$1.31 \times 10^{-2} \text{ mPa}$
Ultraviolet (UV) / visible spectrum	Not expected to absorb at $\lambda > 300$ nm
Solubility in water at 20°C	10.5 g/L (pH 1.9)
n-Octanol/water partition coefficient at 20 °C	Log $K_{\text{ow}} < -3.2 \text{ (pH 2-5)}; K_{\text{ow}} < 6.3 \times 10^{-4}$
Dissociation constant (pKa)	2.34 (20°C), 5.73 (20°C), 10.2 (25°C)

#### 2.3 Polyethoxylated Tallow Amines

Polyethoxylated tallow amines (POEA) are surfactants consisting of a family of many compounds. The general structure for POEA is as follows:

$$H \left[ O \right]_{m}^{R} \left[ O \right]_{n}^{H}$$

In Canada, majority of the currently registered glyphosate end-use products contain the surfactant POEA.

#### 2.4 Description of Registered Glyphosate Uses

Appendix I lists all glyphosate products that are registered under the authority of the *Pest Control Products Act* as of 3 May 2012. A total of 169 products contain glyphosate including 19 technical grade active ingredients, 19 Manufacturing Concentration, 97 Commercial Class end-use products and 34 Domestic Class end-use products. Although glyphosate is registered in various forms, there are no differences in efficacy and toxicity end-points among glyphosate forms. Therefore, the assessments were based on the glyphosate acid form.

Appendix IIa and IIb list all the Commercial Class and Domestic Class uses, respectively, for which glyphosate is currently registered. All uses including uses registered through the PMRA User Requested Minor Use Label Expansion (URMULE) program were supported by the registrants at the time of initiation of re-evaluation and were therefore considered in the health and environmental risk assessments. Under the URMULE program, the data supporting the minor use registrations are generated by a user group or by the Pest Management Centre of Agriculture and Agri-Food Canada.

Uses of glyphosate belong to the following use site categories: Forests and Woodlots (Use-Site Category (USC 4), Industrial Oil Seed Crops and Fibre Crops (USC 7), Terrestrial Feed Crops (USC 13), Terrestrial Food Crops (USC 14), Industrial and Domestic Vegetation Control Non-food Sites (USC 16), Ornamentals Outdoors (USC 27) and Turf (USC 30).

## 3.0 Impact on Human and Animal Health

#### 3.1 Toxicology Summary

The toxicology database for glyphosate acid (hereafter called glyphosate) was extensive, consisting of all guideline toxicity studies required to characterize toxicity of a pesticide. For each study type currently required, several studies were available to satisfy the data requirements. Considered individually, some of these studies do not meet the current standards for testing, although they were considered acceptable at the time of their initial evaluation. Overall, the database was considered adequate to define the majority of the toxic effects that may result from exposure to glyphosate. Relevant acceptable scientific studies published in the peerreviewed literature were also incorporated into the hazard assessment, including those studies that were considered by the World Health Organization's (WHO) International Agency for Research on Cancer (IARC) in their recent hazard classification for glyphosate. Hazard identification, including carcinogenic potential, is an important component in the determination of the potential human health risk of a pesticide. The determination of such risk, however, is not solely driven by the hazard profile but is also a function of the potential exposure to the pesticide. For this reason, both the hazard and exposure potential must be considered together when performing a human health risk assessment for a pesticide, since an identified hazard may be offset by the fact that the potential for human exposure is considered to be sufficiently low so as not to pose a risk of concern to human health.

Metabolism studies in rats indicated that glyphosate was incompletely but rapidly absorbed following administration of single low, single high and repeated oral doses. At low doses, the peak plasma concentration was reached within an hour of dosing. Following single high doses, the peak plasma concentration was reached five hours after dosing. The bioavailable fraction was about 20-23%. The parent compound was the primary form detected in tissues and excreta, indicating glyphosate was not metabolized extensively. Approximately 1-5% of the administered dose (AD) was distributed in the gastrointestinal (GI) tract, liver, kidneys, bone, lungs, spleen, salivary glands and brain. The distribution phase was rapid with a distribution half-life of 20-30 minutes. About 1-9% of the AD was metabolized to aminomethylphosphonic acid (AMPA). Higher quantities (6-9% of AD) of AMPA were detected in feces than in urine

(<1% of AD). In single low- or high-dose oral studies, the excretion of glyphosate was rapid and nearly complete after 72 hours. The primary route of excretion was the feces (80-90% of AD) followed by urine (10-20% of AD) following single low, single high, and repeated oral doses. The elimination half-life of glyphosate was around 14 hours while the elimination half-life of AMPA was approximately 15 hours following oral doses of glyphosate.

Glyphosate was of low acute oral and inhalation toxicity in the rat, and of low dermal toxicity in the rabbit. Glyphosate was neither a dermal irritant nor a dermal sensitizer. It was severely irritating to rabbit eyes.

In oral repeat-dose toxicity studies, effects on salivary glands in rodents, decreased body weight, body-weight gain, and clinical signs of toxicity were consistently observed in all test species. Additional target organs of toxicity were liver and kidney in rats and dogs, and stomach in mice in most of these studies at higher dose levels. Changes in several clinical chemistry parameters were consistent with a mild dehydration. The high doses in most studies reached or exceeded the limit dose of testing (in other words, 1000 mg/kg bw/day) due to the low toxicity of glyphosate.

In guideline and non-guideline (National Toxicology Program-NTP) 90-day oral studies in rodents, the primary effect in rats was an increased incidence and severity of cytoplasmic alterations of the parotid and submandibular glands. Although this effect was also noted in mice, it occurred at a dose that exceeded the limit dose. The effects in the parotid gland in Sprague Dawley rats was considered to be at the threshold of toxicological adversity at the lowest dose tested (30 mg/kg bw/day) due to the mild nature of this effect, and given that these effects in the rat salivary glands were commonly observed starting at 100 mg/kg bw/day in other toxicity studies. In a 28-day oral study, salivary gland effects were noted in three rat strains at the limit dose, but with varying degrees of severity and reversibility. A 14-day mechanistic oral study in rats designed to test the hypothesis that the salivary gland effects of glyphosate were mediated through an adrenergic pathway did not provide conclusive evidence to substantiate this mechanism.

Other effects noted in the short-term studies included increased kidney and lungs weights in male mice, and decreased thymus weights, body weight, body-weight gain, and increased plasma bile acids in rats. In addition, decreased sperm counts were also noted in rats at dose groups where sperm analysis was conducted (three highest doses), with increased testis weights observed at higher dose levels. However, no effects were observed in the other examined sperm parameters (epididymal weights, epididymal sperm motility, total spermatid heads, and total spermatid heads/gram caudal tissue). The estrus cycle length was also slightly longer (5.4 days compared to 4.9 days) in the high-dose females.

In the 21-day dermal toxicity studies in rats and rabbits, no treatment-related systemic or dermal effects were noted in Wistar rats at doses up to 1000 mg/kg bw/day, while SD rats had increased incidences of erythema and desquamation of the skin and increased incidences of unilateral papillary necrosis, urothelial hyperplasia and pelvic dilation in the kidneys at this dose. Slight dermal irritation, but no systemic toxicity was observed in New Zealand White (NZW) rabbits. In a 90-day dog study, the only adverse effects noted were decreases in several clinical chemistry parameters at a very high dose, which were consistent with decreased food consumption.

Decreased ovary weights and increased serum ALP were also observed in females at the high dose. Three 12-month dog studies reported more systemic toxicity (body weight and epididymal effects) at lower dose levels in males compared to females. However, males were not more sensitive than females in other test species. One 12-month study had increased incidences of clinical signs of toxicity and increased liver and kidney weights in males. A second study reported a dose-related increased incidence of lymphoid nodules in the epididymis and decreased pituitary weight in males, with kidney tubular regeneration accompanied by epithelial cells and urinary protein in females at this same dose. Increased absolute and relative testis and ovary weights were found in the high-dose group.

A third study reported decreased levels of plasma phosphorus, decreased epididymides weights and increased transitional epithelial hyperplasia in the kidneys in males, with decreased plasma phosphorus levels and thyroid weights in the high-dose females only.

Glyphosate was not genotoxic in the standard battery of in vitro and in vivo tests assessing gene mutation, chromosome aberration, and mouse micronucleus anomalies. There was no evidence of carcinogenicity in four long-term rat studies. In mice, treatment with glyphosate was associated with a marginal increase in the incidence of unilateral tubulostromal adenomas in the ovaries, but only at the limit dose of testing. Although historical control data were unavailable, based on the marginal increase in the incidence of the ovarian tumours coupled with its occurrence at the limit dose and the negative findings in a battery of genotoxicity assays, these tumours were considered to be of low concern for human health risk assessment.

Chronic effects were assessed in four long-term rat toxicity studies. One study did not elicit any overt toxicity as the dose range was insufficiently high, whereas the high-dose group in the other three studies either exceeded or was at the limit dose of testing. Effects included increased incidences and severity of cellular alteration in the submandibular and parotid glands, and inflammation and hyperplasia of the squamous mucosa in the stomach in both sexes; decreased and/or absence of epididymal sperm, degeneration of seminiferous tubules, increased testis weight and testicular effects, and myeloid hyperplasia of the bone marrow in males; and increased kidney papillary necrosis in females. At or above the limit dose, males had a marginally increased incidence of necrosis in the glandular stomach and an increase in kidney papillary necrosis and prostatitis, while females had increased incidences of mammary gland hyperplasia and cataracts/lens fiber degeneration.

In three gavage rat developmental-toxicity studies, the high doses reached or exceeded the limit dose and no evidence for sensitivity of the young was observed. Maternal toxicity occurred at the limit dose in rats and included clinical signs of toxicity (salivation, and noisy respiration), hydronephrosis and one total litter resorption. In addition, mortality, and decreased body weight and body-weight gain were observed at doses above the limit dose. Developmental toxicity was also observed only at or above the limit dose. Effects comprised an increased incidence of skeletal variants, wavy ribs/rib distortions and hydroureter. Decreased fetal weight, reduced ossification, decreased numbers of viable fetuses/dam, and an increased incidence of absent kidneys and ureters were also observed at a dose that exceeded the limit dose by over three-fold. In three gavage developmental toxicity studies in rabbits, maternal toxicity comprised mainly of GI disturbances at similar dose levels, with excessive maternal mortality occurring at higher

doses in one study. Post-implantation loss and intra-uterine deaths were commonly noted at the highest dose tested. Developmental toxicity included decreased fetal body weight, reduced ossification, and increased incidences of 27<sup>th</sup> presacral vertebrae, and 13<sup>th</sup> rudimentary and full ribs. In one study an increased incidence of fetal cardiovascular variations accompanied with an increased incidence of fetal cardiovascular malformations (mainly interventricular septal defects) was noted at the highest dose tested. The observation of cardiovascular malformations was considered a serious effect in this study, although maternal toxicity was present at the same dose level. No evidence of sensitivity of the young was noted.

The reproductive toxicity of glyphosate was investigated in three, two-generation toxicity studies in rats. In two of these studies, the high dose reached or exceeded the limit dose. Parental toxicity included an increased incidence of hypertrophy of acinar cells with granular cytoplasm in the parotid and submandibular glands in both parental generations. At doses at or above the limit dose, there was decreased body weight and an increased incidence of soft stools or diarrhea in both parental generations, decreased body weight during gestation in F<sub>1</sub> females, increased liver and kidney weights in the P generation with increased incidences of transitional epithelial hyperplasia in the kidney, and glandular and luminal dilatation of the uterus in the  $F_1$  generation. Reproduction toxicity was noted only at a dose that exceeded the limit dose and included decreased litter size with no increase in the number of dead pups per litter. There were no effects on mating, pregnancy and fertility indices, sperm parameters, or reproductive performance. However, an increased mean number of estrual cycles (P generation) and decreased mean estrual cycle length (P and F<sub>1</sub> generations) in females was noted at the limit dose. Offspring toxicity consisted primarily of decreased body weight in pups. At doses at or exceeding the limit dose, there were decreases in litter size, a marginal increase in tubular dilatation/cysts in the kidneys, decreased pup spleen and thymus weights and an increased incidence of unilateral and bilateral pelvic dilatation of the kidneys. Although decreased body weight in pups was observed at non-maternally toxic dose in two of the three studies, this reduction in body weight was considered marginal and evidence from other studies in rats indicated that effects on the salivary glands (not assessed in these two reproduction toxicity studies) would be expected to occur at this dose level in the adult animals. Thus, no evidence of sensitivity of the young was observed in these reproduction toxicity studies.

The neurotoxic potential of glyphosate was investigated in acute and 90-day oral neurotoxicity studies in rats. In the acute oral (gavage) neurotoxicity study, decreased motor activity was observed in females on the first day of dosing. An increased incidence of reduced splay reflex and decreased motor activity in males was observed along with other findings (decreased activity, subdued behaviour, hunched posture, pinched in sides, tip-toe gait, hypothermia, abnormal respiratory noise, diarrhea, and a single mortality in females) at a dose level that was two-fold greater than the limit dose. In the 90-day dietary neurotoxicity study, decreased body-weight gain and food efficiency were noted in males. In the high-dose group, decreased body weight and an increased incidence of decreased pupillary response to light were observed in males. Decreased body-weight gain and motor activity on week 5 were observed in females of the high-dose group. Overall, findings in both acute and short-term neurotoxicity studies were considered to reflect systemic/general toxicity rather than evidence of selective neurotoxicity.

In a 28-day immunotoxicity study, dose-related increased T-cell dependent antibody response and total spleen activity were observed in the test animals. In addition, a non-dose related increase in spleen cellularity was noted. Although this test was designed to examine immunosuppression, an altered function of the immune system could not be ruled out.

#### **Epidemiology**

A number of published epidemiology studies were reviewed for incorporation into the hazard assessment of glyphosate, which included the subset of epidemiological information considered by the WHO (IARC) in their summary report for glyphosate. However, the majority lacked adequate characterization of glyphosate exposure, rendering them of limited use for supplementing the hazard assessment. A prospective cohort study of licensed pesticide applicators in Iowa and North Carolina, known as the Agricultural Health Study, examined the relationship between glyphosate exposure and cancer incidence. The most relevant finding in this study was the suggested association between multiple myeloma and glyphosate exposure. However, a number of confounding factors (for example, the lack of consideration of exposure to UV radiation from sunlight) rendered these findings inconclusive and chance occurrence could not be ruled out. The study investigators also indicated that this association required additional follow-up.

#### **Cancer Assessment**

In consideration of the strength and limitations of the large body of information on glyphosate, which included multiple short and long term (lifetime) animal toxicity studies, numerous in vivo and in vitro genotoxicity assays, as well as the large body of epidemiological information, the overall weight of evidence indicates that glyphosate is unlikely to pose a human cancer risk. This is consistent with all other pesticide regulatory authorities world-wide, including the most recent, ongoing comprehensive re-evaluation by Germany (Rapporteur Member State for the European Union) that was published for public consultation in 2014 (http://dar.efsa.europa.eu/dar-web/provision).

#### **Toxicity Studies on the Metabolite Aminomethylphosphonic Acid**

In a single dose metabolism study with radiolabelled metabolite aminomethylphosphonic acid (AMPA), absorption was incomplete. Small quantities of AMPA were recovered in most tissues, with the highest percent detected in the muscle and the GI tract. Over 90% of the AD was excreted as unchanged AMPA, indicating that AMPA was not further metabolized. Most of the excretion occurred via feces compared to urine. Overall, this study showed that AMPA possessed metabolic patterns that were similar to those of its parent compound, glyphosate.

AMPA was of low acute oral and dermal toxicity in the rat. AMPA was neither a dermal irritant in rabbits nor a dermal sensitizer in guinea pigs. It was minimally irritating to rabbit eyes.

In a 90-day oral study in rats, decreased liver weights were observed in males. An increased incidence and severity of mucosal hyperplasia of the bladder was also observed at a dose level greater the limit dose. Decreased body weight, and body-weight gain were observed in males.

An increased incidence of renal pelvic epithelial hyperplasia was observed at a dose that was about five-fold greater than the limit dose. In a supplemental oral 90-day study in rats, a slight reduction in body-weight gain in females and a slight increase in kidney weights in males were observed at the limit dose.

In a 30-day oral study in dogs, decreased red blood cell counts, hemoglobin concentration, and hematocrit levels were noted in females in all dose groups and in the high-dose group in males. Increased reticulocyte counts also accompanied these effects. However, in a 90-day oral study in dogs, no toxicity was observed at similar dose levels.

AMPA tested negative for gene mutation tests in bacteria and mammalian lymphoma cell lines and also tested negative in mouse micronucleus and unscheduled DNA synthesis assays.

In a gavage developmental toxicity study in rats, increased incidences of hair loss and soft and mucoid feces were noted in dams. Decreased body weight, body-weight gain and food consumption was observed at the limit dose of testing. Developmental toxicity included decreased body weight at the limit dose. No evidence of the sensitivity of the young was observed in this study. In a supplemental developmental toxicity study, no maternal toxicity was noted. Developmental toxicity included increased incidences of reduced ossification and skeletal variations

Overall, based on the available toxicity studies, AMPA was considered of no greater toxicological concern than glyphosate. Although no repeated dose toxicity studies were available for glyphosate metabolites resulting from genetically modified organism (GMO) crops (in other words, N-acetylglyphosate and N-acetyl AMPA), these metabolites were not considered to be of a greater toxicological concern than the parent compound, glyphosate, based on a European Food Safety Authority assessment. In summary, glyphosate toxicology endpoints were considered adequate for the risk assessment of AMPA and the acetylated metabolites of glyphosate.

Results of the toxicology studies conducted on laboratory animals with glyphosate and AMPA are summarized in Table 1A and Table 1B of Appendix III, respectively. The toxicology endpoints for use in the human health risk assessment are summarized in Table 2 of Appendix III.

#### Pest Control Products Act Hazard Characterization

For assessing risks from potential residues in food or from products used in or around homes or schools, the *Pest Control Products Act* requires the application of an additional 10-fold factor to threshold effects to take into account the completeness of the data with respect to the exposure of and toxicity to infants and children, and potential prenatal and postnatal toxicity. A different factor may be determined to be appropriate on the basis of reliable scientific data.

With respect to completeness of the toxicity database as it pertains to the toxicity to infants and children, the database contains several studies for each type of required guideline study including developmental toxicity studies in rats and rabbits, and two-generation reproduction toxicity studies in rats. In addition, applicable studies from the published scientific literature were considered, including reviews of studies that were submitted to the European Union Glyphosate Task Force.

With respect to identified concerns relevant to the assessment of risk to infants and children, the two-generation reproduction toxicity studies in rats provided no indication of increased sensitivity of the young. In these studies, offspring toxicity commonly consisted of decreased body weight observed at dose levels that produced toxicity to the adult animals. In addition, the prenatal developmental toxicity studies in rats did not demonstrate increased sensitivity of the fetuses to in utero exposure of glyphosate. In these studies, decreased fetal weights and number of viable fetus/dam, in addition to developmental abnormalities (absent kidneys and ureters, skeletal variants, wavy ribs, a single incidence of hydroureter) were observed at dose levels that reached or exceeded the limit dose and produced moderate to severe toxicity in maternal animals.

In developmental toxicity studies in the rabbits, there was no observed increase in susceptibility of the fetuses to in utero exposure of glyphosate. In these studies, an increased incidence of reduced ossification at various sites was commonly noted at dose levels that produced maternal toxicity. In one of these studies, an increased incidence of fetal cardiovascular malformations, comprised mainly of interventricular septal defects, was noted in the presence of maternal toxicity at the highest dose tested.

Overall, the endpoints in the young were well characterized. The increased incidence of fetal cardiovascular malformations noted in a rabbit developmental toxicity study was considered a serious endpoint. However, the concern regarding the serious nature of this effect was tempered by the presence of maternal toxicity at the same and lower dose levels in this study. Therefore, the *Pest Control Products Act* factor was reduced to three-fold when this endpoint was used to establish the point of departure. For all other scenarios, the *Pest Control Products Act* factor was reduced to one-fold since there were no residual uncertainties with respect to the completeness of the data, or with respect to potential toxicity to infants and children.

#### 3.2 Dietary Exposure and Risk Assessment

In a dietary exposure assessment, the PMRA determines how much of a pesticide residue, including residues in milk and meat, may be ingested with the daily diet. Exposure to glyphosate from potentially treated imported foods is also included in the assessment. These dietary assessments are age specific and incorporate the different eating habits of the population at various stages of life (infants, children, adolescents, adults and seniors). For example, the assessments take into account differences in children's eating patterns, such as food preferences and the greater consumption of food relative to their body weight when compared to adults. Dietary risk is then determined by the combination of the exposure and the toxicity assessments. High toxicity may not indicate high risk if the exposure is low. Similarly, there may be risk from a pesticide with low toxicity if the exposure is high.

The PMRA considers limiting use of a pesticide when risk exceeds 100% of the reference dose. The PMRA Science Policy Note SPN2003-03, *Assessing Exposure from Pesticides, A User's Guide*, presents detailed acute, chronic and cancer-risk assessment procedures.

Residue estimates used in the dietary risk assessment may be based conservatively (in other words, use upperbound estimates) on the maximum residue limits (MRLs) or the field trial data representing the residues that may remain on food after treatment at the maximum label rate. Surveillance data representative of the national food supply may also be used to derive a more accurate estimate of residues that may remain on food when it is purchased. These include the Canadian Food Inspection Agency (CFIA) National Chemical Residue Monitoring Program and the United States Department of Agriculture Pesticide Data Program (USDA PDP). Specific and empirical processing factors as well as specific information regarding percent of crops treated may also be incorporated to the greatest extent possible.

In situations where the need to mitigate dietary exposure has been identified, the following options are considered. Dietary exposure from Canadian agricultural uses can be mitigated through changes in the use pattern. Revisions of the use pattern may include such actions as reducing the application rate or the number of seasonal applications, establishing longer pre-harvest intervals (PHIs), and/or removing uses from the label. In order to quantify the impact of such measures, new residue chemistry studies that reflect the revised use pattern would be required. These data would also be required in order to amend MRLs to the appropriate level. Imported commodities that have been treated also contribute to the dietary exposure and are routinely considered in the risk assessment. The mitigation of dietary exposure that may arise from treated imports is generally achieved through the amendment or specification of MRLs.

Acute and chronic exposure and risk assessments were conducted using the Dietary Exposure Evaluation Model – Food Commodity Intake Database<sup>TM</sup> (DEEM-FCID<sup>TM</sup>, Version 2.14), which incorporates consumption data from the United States Department of Agriculture (USDA) Continuing Surveys of Food Intakes by Individuals (CSFII) from 1994 to 1996 and 1998. For more information on dietary risk estimates or residue chemistry information used in the dietary assessment, see Appendices IV, V and VI.

#### 3.2.1 Determination of Acute Reference Dose

#### General Population (Excluding Females 13-49 Years of Age)

To estimate acute dietary risk (one day), a rabbit developmental toxicity study with a no observed adverse effect level (NOAEL) of 100 mg/kg bw/day was selected for risk assessment. An increased incidence of soft stools and diarrhea was observed immediately following the start of dosing at 175 mg/kg bw/day. Standard uncertainty factors of 10-fold for interspecies extrapolation and 10-fold for intraspecies variability were applied. The *Pest Control Products Act* factor was reduced to one-fold for the reasons outlined in the *Pest Control Products Act* Hazard Characterization section. Therefore, the composite assessment factor (CAF) is 100.

The ARfD is calculated according to the following formula:

$$ARfD = \frac{NOAEL}{CAF} = \frac{100 \text{ mg/kg bw/day}}{100} = 1.0 \text{ mg/kg bw of glyphosate}$$

#### Females 13-49 years of age

To estimate acute dietary risk (one day) for females 13-49 years of age, a rabbit developmental toxicity study with a NOAEL of 150 mg/kg bw/day was selected for risk assessment. An increased incidence of cardiovascular malformations was observed at 450 mg/kg bw/day. Standard uncertainty factors of 10-fold for interspecies extrapolation and 10-fold for intraspecies variability were applied. The *Pest Control Products Act* factor was reduced to three-fold for the reasons outlined in the *Pest Control Products Act* Hazard Characterization section. Therefore, the composite assessment factor (CAF) is 300.

The ARfD is calculated according to the following formula:

$$ARfD = \frac{NOAEL}{CAF} = \frac{150 \text{ mg/kg bw/day}}{300} = 0.5 \text{ mg/kg bw of glyphosate}$$

#### 3.2.2 Acute Dietary Exposure and Risk Assessment

The acute dietary risk was calculated considering the highest ingestion of glyphosate that would be likely on any one day, and using food consumption and food residue values. The expected intake of residues is compared to the ARfD, which is the dose at which an individual could be exposed on any given day and expect no adverse health effects. When the expected intake of residues is less than the ARfD, then acute dietary exposure is not of concern.

The acute dietary exposure assessments were conducted for the acid form of glyphosate (including all the metabolites comprised in the residue definition), which is considered to be the common moiety for all currently registered forms of glyphosate.

Following the PMRA's tiered approach, basic (in other words, upperbound) exposure assessments were performed for females 13-49 years old and all other population subgroups by using MRL/tolerance-level residues for all commodities, default processing factors and assuming that all crops were 100% treated. Canadian MRLs, United States tolerances or Codex MRLs, whichever was greater, were used for all crops, including imports. Drinking water contribution to the exposure was accounted for by direct incorporation of the appropriately estimated environmental concentration (EEC), obtained from water modelling (see Section 3.3.1), into the dietary exposure evaluation model.

The acute exposure estimate at the 95<sup>th</sup> percentile for females 13-49 years old is 31% of the ARfD and therefore is not of concern. Acute exposure estimates at the 95<sup>th</sup> percentile for population subgroups other than females 13-49 years old range from 12% to 45% of the ARfD and therefore are also not of concern.

#### 3.2.3 Determination of Acceptable Daily Intake

To estimate dietary risk of long-term exposure, the 26-month chronic toxicity and carcinogenicity study in rats with a NOAEL of 32/34 mg/kg bw/day was selected for risk assessment. No treatment-related effects were noted in this study. This was the highest (combined) NOAEL for the long-term toxicity studies in rats. The lowest (combined) LOAEL was 100 mg/kg bw/day, based on reduction in body weight in male rats in the interim sacrifice and increased incidences and severity of cellular alterations in the parotid and submandibular glands in a 24-month chronic toxicity and carcinogenicity study in rats. These NOAELs/LOAELs were further supported by the NOAEL of 30 and the lowest observed adverse effect level (LOAEL) of 100 mg/kg bw/day in one-year studies in dogs. Standard uncertainty factors of 10-fold for interspecies extrapolation and 10-fold for intra-species variability were applied. The *Pest Control Products Act* was reduced to one-fold for the reasons outlined in the *Pest Control Products Act* Hazard Characterization section. Therefore, the CAF is 100.

The ADI is calculated according to following formula:

$$ADI = \frac{NOAEL}{CAF} = \frac{32 \text{ mg/kg bw/day}}{100} = 0.3 \text{ mg/kg bw/day of glyphosate}$$

This ADI provides a margin of 500 to the NOAEL of 150 mg/kg bw/day for the fetal cardiovascular malformations in the rabbit developmental toxicity study.

#### 3.2.4 Chronic Dietary Exposure and Risk Assessment

The chronic dietary risk was calculated by using the average consumption of different foods and the average residue values on those foods. This expected intake of residues was then compared to the ADI. When the expected intake of residues is less than the ADI, then chronic dietary exposure is not of concern.

The chronic dietary exposure assessments were conducted for the acid form of glyphosate (including all the metabolites comprised in the residue definition), which is considered to be the common moiety for all currently registered forms of glyphosate.

Following the PMRA's tiered approach, basic (in other words, upperbound) exposure assessments were performed for the general population and all population subgroups by using MRL/tolerance-level residues for all commodities, default processing factors and assuming that all crops were 100% treated. Canadian MRLs, US tolerances or Codex MRLs, whichever was greater, were used for all crops, including imports. Drinking water contribution to the exposure was accounted for by direct incorporation of the appropriate EEC, obtained from water modelling (see Section 3.3.1), into the dietary exposure evaluation model.

The chronic exposure estimate for the general population is 30% of the ADI and, therefore, is not of concern. Exposure estimates for population subgroups range from 20% to 70% of the ADI and, therefore, are not of concern.

#### 3.3 **Exposure from Drinking Water**

Residues of glyphosate and its metabolite aminomethylphosphonic acid (AMPA) in potential drinking water sources were estimated from modelling.

#### 3.3.1 Concentrations in Drinking Water

Drinking water EECs of combined residues of glyphosate and its transformation product AMPA in potential sources of drinking water were calculated using PRZM/EXAMS models for a small reservoir. EECs in groundwater were not calculated as leaching to groundwater was not detected. Most scenarios were run using 50-year weather data. Level 2 (refined) surface water modelling was carried out with nine scenarios across Canada to reflect typical crop uses, application rates and timing and application methods. The highest surface water reservoir daily peak EEC value of 0.267 ppm and yearly average EEC value of 0.197 ppm for combined residues of glyphosate and AMPA (please refer to Appendix XI, Table XI.7) were used in the acute and the chronic dietary exposure assessments, respectively.

#### 3.3.2 **Drinking Water Exposure and Risk Assessment**

Drinking water exposure estimates were combined with food exposure estimates, with EEC point estimates incorporated directly in the dietary (food + drinking water) assessments. Please refer to Sections 3.2.2 and 3.2.4 for details.

#### 3.4 Occupational and Non-Occupational Exposure and Risk Assessment

For the purpose of this assessment, information was summarized for glyphosate and each of the five salt forms. This integration of information was based on the fact that the majority of use patterns among the salt forms are similar and that although variations exist in terms of the range of use sites and rates of applications, these differences are limited.

Occupational and non-occupational risk is estimated by comparing potential exposures with the most relevant endpoint from toxicology studies to calculate a margin of exposure (MOE). This is compared to a target MOE incorporating uncertainty factors protective of the most sensitive subpopulation. If the calculated MOE is less than the target MOE, it does not necessarily mean that exposure will result in adverse effects, but mitigation measures to reduce risk would be required.

# 3.4.1 Toxicology Endpoint Selection for Occupational and Non-Occupational Risk Assessment

#### Incidental Oral, Short-term Dermal and Inhalation Routes

For incidental oral and occupational/bystander risk assessments for short-term dermal and inhalation routes, a 90-day oral study in rats was selected. A NOAEL was not established in this study. The LOAEL was 30 mg/kg bw/day based on an increased incidence and severity of cellular alteration in the parotid gland. This LOAEL was considered to be at the threshold of toxicological adversity due to the mild nature of the cellular alteration in the parotid glands at this dose level. As a result, an uncertainty factor (UF<sub>L</sub>) for extrapolating from a LOAEL to a NOAEL was not deemed necessary. Standard uncertainty factors of 10-fold for interspecies extrapolation and 10-fold for intraspecies variability were applied. Therefore, the target Margin of Exposure (MOE) is 100.

#### **Intermediate- and Long-term Dermal and Inhalation Routes**

For occupational/bystander risk assessments for intermediate- and long-term and dermal and inhalation routes, the 26-month chronic toxicity and carcinogenicity study in rats with a NOAEL of 32/34 mg/kg bw/day was selected for risk assessment. No treatment-related effects were noted in this study. This was the highest (combined) NOAEL for the long-term toxicity studies in rats. The lowest (combined) LOAEL was 100 mg/kg bw/day based on reduction in body weight in male rats in the interim sacrifice and increased incidences and severity of cellular alterations in the parotid and submandibular glands in a 24-month chronic toxicity and carcinogenicity study in rats. These NOAELS/LOAELS were further supported by the NOAEL of 30 and LOAEL of 100 mg/kg bw/day in one-year studies in dogs. Standard uncertainty factors of 10-fold for interspecies extrapolation and 10-fold for intraspecies variability were applied. Therefore, the target Margin of Exposure (MOE) is 100.

#### **Dermal Absorption**

Based on a chemical-specific in vivo dermal absorption study, a dermal absorption factor of 4% was determined for the exposure assessment of glyphosate.

#### 3.4.2 Occupational Exposure and Risk Assessment

Workers can be exposed to glyphosate through mixing, loading, or applying the pesticide, and when entering a treated site to conduct activities such as scouting.

#### Mixer, Loader, and Applicator Exposure and Risk Assessment

There are potential exposures to mixers, loaders and applicators. The following scenarios were assessed:

- Mixing/loading liquids.
- Liquid groundboom, aerial, airblast, mechanically pressurized handgun, backpack, roller, wick and other wiper implements, cut stump, right-of-way (ROW) sprayer, and injection application to trees.
- Injection application of pastes (pre-loaded cartridges) to trees.

Based on the number of applications and the timing of application, workers applying glyphosate would generally have a short (< 30 days) duration of exposure. Custom applicators may also have intermediate-term (in other words, up to several months) exposure for those crops with multiple applications. Injection applications to trees can occur year-round (except when the barks of trees are frozen), so exposure in these scenarios can be long-term.

Handler exposure was estimated based on the following personal protection:

Baseline PPE: Long sleeved shirt, long pants and chemical-resistant gloves (unless

> otherwise specified). For groundboom application, this scenario does not include gloves as the data quality was better for non-gloved scenarios

than gloved scenarios.

Dermal and inhalation exposures were estimated using data from the *Pesticide Handlers* Exposure Database (PHED), Version 1.1. The PHED is a compilation of generic mixer/loader applicator passive dosimetry data with associated software that facilitates the generation of scenario-specific exposure estimates based on formulation type, application equipment, mix/load systems and level of personal protective equipment (PPE).

Glyphosate is registered for cut stump applications for which no PHED scenario exists. It was assumed that exposure from mixing/loading and applying glyphosate by a manually pressurized handward would be comparable to the squirt bottle method used for cut stump applications.

Glyphosate is registered for tree injection applications for which no PHED scenario exists. For this scenario, the mixing and loading (liquid) scenario was used to estimate exposure of preparing the solution and loading the cartridges. Applicator exposure is expected to be minimal as activities are conducted in a closed system. It was assumed that this scenario would be protective of the preloaded paste cartridges scenario, as exposure during mixing and loading the liquid solution would be higher.

Glyphosate is not applied by hose-end spray or low-pressure nozzle gun sprayer connected to a truck. Therefore, these application equipment types were not assessed in the applicator risk assessment.

Mixer/loader/applicator exposure estimates are based on the best available data at this time. Route-specific MOEs for mixer/loader and applicators for agricultural crops, commercial and recreational areas are outlined in Appendix VII, Tables 1 and 2. Calculated dermal, inhalation, and combined (total exposure from dermal and inhalation routes) MOEs for mixer/loaders and applicators of glyphosate exceeded target MOEs for all uses and are not of concern.

#### Postapplication Worker Exposure and Risk Assessment

The postapplication occupational risk assessment considered exposures to workers who enter treated sites to conduct agronomic activities involving foliar contact (for example, scouting). Based on the glyphosate use pattern, there is potential for short-term (< 30 days) postapplication exposure to glyphosate residues for workers.

Activity-specific transfer coefficients (TCs) from the Agricultural Re-entry Task Force (ARTF) were used to estimate postapplication exposure resulting from contact with treated turf and foliage at various times after application. A TC is a factor that relates worker exposure to dislodgeable residues. TCs are specific to a given crop and activity combination (for example, hand harvesting apples, scouting late season corn) and reflect standard clothing worn by adult workers. Postapplication exposure activities include (but are not limited to): scouting, weeding, and transplanting.

As glyphosate is a non-selective herbicide, applications are usually made in the dormant season or prior to planting. If application is required when the crop is developing, sprays are directed between rows, and shields, wipers and rollers are used to prevent crop damage. In this case, it is unlikely that there will be significant residues on the foliage of these crops to which workers could come into contact when performing various postapplication activities. However, some activities, such as scouting and irrigation, may result in contact with treated foliage. Therefore, these postapplication activities were assessed.

Dislodgeable foliar residue (DFR) and turf transferrable residues (TTR) refer to the amount of residue that can be dislodged or transferred from a surface, such as the leaves of a plant or turf. There were no chemical-specific DFR or TTR studies submitted to the PMRA for the reevaluation of glyphosate; therefore the following defaults were used:

- A default peak value of 25% of the application rate with a dissipation rate of 10% per day was used for DFR.
- A default peak value of 1% of the application rate with a dissipation rate of 10% per day was used for TTR.

For workers entering a treated site, restricted entry intervals (REIs) are calculated to determine the minimum length of time required before people can safely enter after application. An REI is the duration of time that must elapse before residues decline to a level where performance of a specific activity results in exposures above the target MOE.

The PMRA is primarily concerned with the potential for dermal exposure for workers performing postapplication activities in crops treated with a foliar spray. Based on the vapour pressure of glyphosate, inhalation exposure is not likely to be of concern provided that the minimum 12-hour REI is followed.

Calculated dermal MOEs for worker postapplication exposure to glyphosate in commercial crops exceeded target MOEs and are not of concern. REIs were set at the standard minimum value of 12 hours for all postapplication activities. The postapplication exposure assessment is outlined in Appendix VII, Table 3.

#### 3.4.3 Non-Occupational Exposure and Risk Assessment

Non-occupational risk assessment involves estimating risks to the general population, including youth and children, during or after pesticide application.

The United States Environmental Protection Agency (USEPA) has generated standard default assumptions for developing residential exposure assessments for both applicator and postapplication exposures when chemical- and/or site-specific field data are limited. These assumptions may be used in the absence of, or as a supplement to, chemical- and/or site-specific data and generally result in high-end estimates of exposure. These assumptions are outlined in the Standard Operating Procedures (SOPs) for Residential Pesticide Exposure Assessments (2012). The following sections from the Residential SOPs were used to assess residential exposure to glyphosate:

• Section 3: Lawns and Turf

• Section 4: Gardens and Trees

#### Residential Handler Exposure and Risk Assessment

A residential applicator would be an adult who purchased a domestic-class glyphosate product for outdoor residential use.

Residential applicators are assumed to be wearing shorts, short-sleeved shirts, shoes and socks. Based on label directions, domestic-class glyphosate products are assumed to be applied two times per year (with a seven-day interval); therefore they would have potential for short-term (1-30 days) exposure during application to lawns or turf.

Domestic-class glyphosate products are available in both liquid and tablet (water soluble) formulations. For tablet formulations, the label instructs the handler to open the tablet packages and, without touching the tablets, drop them directly into water to dissolve. This would result in minimal handler exposure to the tablet itself. Thus, the tablet formulation was not assessed separately, as it was assumed that the risk assessment for the liquid formulation, which has a higher level of exposure, would be protective of exposure from the tablet formulation.

Based on the typical use pattern, the major scenarios identified were:

- mixing and loading liquids
- mixing and loading of water soluble tablets
- manually pressurized handwand, backpack and sprinkler (liquid) application to lawns and turf and gardens and trees
- ready-to-use sprayer application to lawns and turf, and gardens and trees

Calculated dermal, inhalation, and combined (total exposure from dermal and inhalation routes) MOEs for residential handler exposure to glyphosate exceeded target MOEs and are not of concern. The residential handler risk assessment is outlined in Appendix VIII, Table 1.

#### Residential Postapplication Exposure and Risk Assessment

Residential postapplication exposure refers to an exposure scenario in which an individual is exposed through dermal, inhalation, and/or incidental oral (non-dietary ingestion) routes as a result of being in a residential environment that has been previously treated with a pesticide. The area could have been treated by a residential applicator using a domestic-class product or a commercial applicator hired to treat the residential area.

There is potential for short-term exposure to adults, youth (11 to < 16 years old), and children (6 to < 11 years old and 1 to < 2 years old) through contact with transferable residues following commercial applications of glyphosate to turf, as well as following domestic applications of glyphosate to lawns and turf. Adults, youth and children have the potential for postapplication dermal exposure; children (1 to < 2 years old) also have the potential for incidental oral exposure. As the use rate of domestic class products is greater than the commercial use rate for residential settings, the postapplication assessment for products applied by a residential applicator is protective of the postapplication exposure to homeowners, youth and children after a commercial application of glyphosate to turf.

The following scenarios were assessed for the postapplication exposure to glyphosate:

- Lawns and Turf
  - o Adults, youth, and children (1 to < 2 years old) dermal exposure resulting from activities on turf
  - o Adult and youth dermal exposure resulting from mowing
  - o Adult, youth and children (6 to < 11 years old) dermal exposure resulting from golfing
  - o Children (1 to < 2 years old) incidental oral exposure

As per label directions, glyphosate can be applied twice per year (with a seven-day interval). This assumption was taken into consideration when determining postapplication risk.

The PMRA is primarily concerned with the potential for dermal exposure for homeowners performing postapplication activities in treated residential areas. Non-dietary ingestion of soil was not assessed as glyphosate becomes inactive once in the soil.

Postapplication dermal exposure using activity-specific TCs was calculated using estimates for foliar residue, leaf-to-skin residue transfer for individuals contacting treated foliage during certain activities, and exposure time. A TC is a factor that relates exposure to dislodgeable residues. It is the amount of treated surface that a person contacts while performing activities in a given period (usually expressed in units of cm<sup>2</sup> per hour) and is specific to a particular population.

For the residential postapplication assessment of glyphosate, transfer coefficients were derived in the Residential SOPs for activities conducted on turf, such as mowing and golfing.

Calculated dermal MOEs for residential postapplication exposure, golf and incidental oral exposure to glyphosate exceeded target MOEs and are not of concern. The residential postapplication risk assessment is outlined in Appendix VIII, Tables 2-5.

Exposure to homeowners who apply glyphosate and conduct postapplication activities in treated areas, along with potential dietary exposure, are considered in Section 3.5 – Aggregate Exposure and Risk Assessment.

#### **Dermal Bystander Exposure and Risk Assessment**

There is potential for short-term exposure to glyphosate for adults, youth (11 to < 16 years old) and children (6 to < 11 years old) by entry into treated non-cropland areas (in other words, hiking through forests or parks that have recently been treated with glyphosate).

Calculated dermal MOEs for bystander exposure to glyphosate exceeded target MOEs and are not of concern. Bystander exposure is outlined in Appendix VIII, Table 6.

#### 3.5 Aggregate Exposure and Risk Assessment

Aggregate exposure is the total exposure to a single pesticide that may occur from food, drinking water, residential and other non-occupational sources, and from all known or plausible exposure routes (oral, dermal and inhalation).

#### 3.5.1 Toxicology Endpoint Selection for Aggregate Risk Assessment

For aggregate risk assessment (all durations), the selected toxicological endpoint was the effect on salivary glands. Salivary glands were not examined in the dermal toxicity studies and a short-term inhalation study was not available. Effects on salivary glands could potentially result from exposure to glyphosate via inhalation or dermal routes, similar to the effects observed following oral exposure to glyphosate. Therefore, the most relevant study was the 26-month chronic toxicity and carcinogenicity study in rats with a NOAEL of 32/34 mg/kg bw/day. This was the highest (combined) NOAEL for the long-term toxicity studies in rats.

The lowest (combined) LOAEL was 100 mg/kg bw/day based on reduction in body weight in male rats in the interim sacrifice and increased incidences and severity of cellular alterations in the parotid and submandibular glands in a 24-month chronic toxicity and carcinogenicity study in rats. Standard uncertainty factors of 10-fold for interspecies extrapolation and 10-fold for intraspecies variability were applied. Therefore, the target **Margin of Exposure (MOE) is 100**.

#### 3.5.2 Residential and Non-Occupational Aggregate Exposure and Risk Assessment

In an aggregate risk assessment, the combined potential risk associated with food, drinking water and various residential exposure pathways is assessed. A major consideration is the likelihood of co-occurences of exposure.

For glyphosate, the following scenarios that were expected to co-occur are:

- Inhalation and dermal exposure to homeowners (adults) applying glyphosate to lawns/turf + postapplication dermal exposure (adults) performing activities in treated areas + chronic dietary (food and drinking water).
- Postapplication dermal exposure (youth and children [6 to < 11 years old]) from performing postapplication activities in treated lawns/turf + chronic dietary (food and drinking water).
- Postapplication dermal exposure (children 1 to < 2 years old) + incidental oral exposure (hand-to-mouth) from performing postapplication activities in treated lawns/turf + chronic dietary (food and drinking water).

When conducting the aggregate exposure assessment, two applications (with a seven-day interval) at the highest rate were assumed. All calculated MOEs reached the target MOE except for the children (1 to < 2 years old) for the postapplication + incidental oral exposure + chronic dietary scenario. Therefore, dietary and non-dietary exposure refinements were required.

The dietary exposure assessment used United States Tolerances or Codex MRLs whenever they happened to be greater than Canadian MRLs. However, domestic production and import statistics indicated that barley, oats and wheat consumed in Canada are almost totally produced in Canada (> 99%), with < 1% imported. Thus it was considered reasonable to use Canadian MRLs for these crops as a refinement in the calculation of the chronic dietary exposure estimates for the purpose of aggregation with residential exposure only, rather than the United States and Codex group tolerance of 30 ppm. The current Canadian MRLs in these cereal crops are as follows: barley (and barley flour) – 10 ppm, barley milling fractions (except flour) – 15 ppm, oat (and oat flour) – 15 ppm, oat milling fractions (except flour) – 35 ppm, wheat (and wheat flour) – 5 ppm, and wheat milling fraction (except flour) – 15 ppm.

In addition, assuming two applications (with a seven-day interval) at the maximum application rate is a highly conservative exposure assumption, as it is unlikely that children would be exposed to turf residues of the highest rate, at the lowest interval of application immediately after application. Therefore, a refinement using one application of glyphosate along with a seven-day time-weighted TTR average was used (the average resides of glyphosate were calculated over a seven-day span) for the entire aggregate assessment for all populations.

Using these refinements, all calculated MOEs exceeded the target MOE and are not of concern. The aggregate exposure estimates from residential scenarios are presented in Appendix IX, Table 1.

#### 3.6 Polyethoxylated Tallow Amines

Polyethoxylated tallow amines (POEA) is a family of several compounds that are used as surfactants in many glyphosate products registered in Canada. In 2010, the USEPA completed a human health risk assessment for phosphate ester, tallowamine, ethoxylated (ATAE), which is a subfamily of POEA (PMRA #2439855). The USEPA currently uses this assessment as the basis for the approval of POEA. The USEPA assessment is considered to be applicable to the Canadian exposure profile and can be relied upon by PMRA to evaluate POEA risks. This assessment was considered acceptable by the PMRA.

The USEPA ATAE assessment was based on very conservative assumptions (for example, all crops treated at 100%, highest application rates and default values). Since exposures from all pesticidal sources of POEA need to be considered, the potential occupational, non-occupational and aggregate exposures from 57 highly used herbicides, fungicides and insecticides were evaluated. Given this approach, the POEA risk assessment and conclusions apply broadly to all pesticide products.

No risks of concern were identified, provided end-use products contained no more than 20% POEA by weight. All of the currently registered glyphosate end-use products in Canada meet this limit.

In addition, no new toxicity data relevant to the hazard assessment of POEA were found following a search of the published scientific literature beyond that identified in the USEPA ATAE health risk assessment. As such, an updated risk assessment was not required.

#### 3.7 Incident Reports Related to Human Health

Since 26 April 2007, registrants have been legally required to report incidents to the PMRA that include adverse effects to the health of Canadians and to the environment. Information about the reporting of pesticide incidents can be found on the PMRA website. Incident reports were searched and reviewed for the active ingredient glyphosate. As of January 2014, the PMRA had received 71 human and 167 domestic animal incident reports involving glyphosate.

A total of 75 individuals were affected in the human incidents. In almost half of these incidents, the described effects were considered to be associated with the reported pesticide exposure. Major incident reports involving glyphosate occurred mainly in the United States as a result of accidental ingestion. Other highly acutely toxic active ingredients (such as diquat and paraquat) were also noted in these incidents. Therefore, any adverse effects could not be attributed specifically to glyphosate. Non-serious incidents, which included a prevalence of eye and skin irritation effects, occurred as a result of activities associated with application. Commercial class products were frequently identified in these incidents.

The domestic animal incidents involving glyphosate were mostly animal deaths that occurred in the United States. Overall, the reported symptoms in animals were clinical signs of toxicity such as vomiting. Contact with a treated area and ingestion of vegetation treated with a product containing glyphosate were commonly noted as activities leading to exposure in animal incidents.

No label changes resulting from these incident reports are considered necessary at this time.

# 4.0 Impact on the Environment

The environmental assessment was conducted based on data and information from registrants as well as from other regulatory agencies. Additional relevant data from published and unpublished scientific literature and monitoring data from federal and provincial governments were also considered.

# 4.1 Fate and Behaviour in the Environment

The fate and behaviour data for glyphosate and its transformation products in terrestrial and aquatic environments are presented in Appendix X, Tables X.1 and X.2.

Glyphosate enters the terrestrial environment when it is used as a herbicide in agriculture, forestry (site preparation) and non-cropland (right of ways and industrial sites). In the terrestrial environment, glyphosate is expected to be non-persistent to moderately persistent in aerobic soil (DT<sub>50</sub> 1.9-151 d), producing the major soil biotransformation product AMPA. Under anaerobic conditions (flooded soil), glyphosate is more readily bound to soil and less readily transformed. Phototransformation is not expected to be an important route of dissipation.

Glyphosate has a low vapour pressure  $(1.3 \times 10^{-7} \text{ Pa} \text{ at } 25^{\circ}\text{C})$  and a low Henry's law constant  $(2.1 \times 10^{-9} \text{ Pa m}^3)$  and is not expected to volatilize under field conditions from water or moist soil. Glyphosate is very soluble in water (12 000 mg a.e./L). Under Canadian field conditions (agriculture and forestry), glyphosate generally remains in the upper soil horizons and is considered to be non-persistent to moderately persistent (DT<sub>50</sub> ranging from 6 to 82 days). Adsorption/desorption studies, soil column leaching studies, soil thin layer chromatography (TLC) studies, ground water modelling, as well the criteria of Cohen et al. (1984) and the groundwater ubiquity score (GUS) all indicate that glyphosate has low mobility in soil, remains in the upper soil horizon and has a low potential to leach to groundwater. Detection of glyphosate in lower structured soil horizons (loams and clay loams) by several researchers is believed to be the result of preferential flow through macropores. Glyphosate is rarely detected in known drinking water sources and groundwater in Canada, further supporting the conclusion that glyphosate is unlikely to contaminate groundwater. In terrestrial environments, AMPA is produced mainly through soil biotransformation and is non-persistent to moderately persistent (DT<sub>50</sub> 2.1 to 107 days).

Glyphosate can enter aquatic environments through spray drift and runoff from the application site. Aerobic aquatic studies indicate that glyphosate dissipates rapidly from the water phase and partitions to sediment where transformation occurs more slowly (whole system  $DT_{50}$  7.1 to 135 days). AMPA is the major transformation product produced. Hydrolysis ( $DT_{50}$  at 25°C and pH 7 was estimated to be >162 days) and aquatic phototransformation ( $DT_{50}$  69 to 413 days at pH 7) of glyphosate are not important routes of dissipation. Under anaerobic conditions, glyphosate was non-persistent to persistent ( $DT_{50}$  7 to 208 days).

In aerobic aquatic environments, AMPA is found in both water and sediment and is non-persistent to moderately persistent (total system  $DT_{50}$  10 to 83.4 days). In the water column, AMPA partitions to the sediment where it is further transformed to  $CO_2$ .

The surfactant POEA is expected to be non-volatile, non-persistent in soil and water and immobile in soil and sediment. It is not likely to leach to groundwater due to rapid microbial transformation and strong adsorption to soil particles.

Glyphosate and AMPA are not expected to bioaccumulate in aquatic and terrestrial organisms due to their low octanol-water partition coefficients. Certain surfactants found in glyphosate formulations, that are derived from POEA compounds (mixture of 100 discrete tertiary amine molecules) may have the potential for bioaccumulation. However, given that the components of these compounds are easily broken down and that they are not persistent in soil and water, significant bioaccumulation under field conditions is unlikely.

# 4.2 Environmental Risk Characterization

The environmental risk assessment integrates the environmental exposure and ecotoxicology information to estimate the potential for adverse effects on non-target species. This integration is achieved by comparing exposure concentrations with concentrations at which adverse effects occur. EECs are concentrations of pesticide in various environmental media, such as food, water, soil and air. The EECs are estimated using standard models which take into consideration the application rate(s), chemical properties and environmental fate properties, including the dissipation of the pesticide between applications. EECs are presented in Appendix X, Tables X.3 to X.7. Ecotoxicology information includes acute and chronic toxicity data for various organisms or groups of organisms from both terrestrial and aquatic habitats including invertebrates, vertebrates and plants. Toxicity endpoints used in risk assessments may be adjusted to account for potential differences in species sensitivity as well as varying protection goals (in other words, protection at the community, population, or individual level). Summaries of toxicity data for both terrestrial and aquatic non-target organisms to glyphosate are presented in Appendix X, Tables X.8 to X.16.

Initially, a screening level risk assessment is performed to identify pesticides and/or specific uses that do not pose a risk to non-target organisms, and to identify those groups of organisms for which there may be a potential risk. The screening level risk assessment uses simple methods, conservative exposure scenarios (for example, direct application at a maximum cumulative application rate) and sensitive toxicity endpoints. A risk quotient (RQ) is calculated by dividing the exposure estimate by an appropriate toxicity value (RQ = exposure/toxicity), and the risk

quotient is then compared to the level of concern (LOC). If the screening level risk quotient is below the level of concern, the risk is considered negligible and no further risk characterization is necessary. If the screening level risk quotient is equal to or greater than the level of concern, then a refined risk assessment is performed to further characterize the risk. A refined assessment takes into consideration more realistic exposure scenarios (such as drift to non-target habitats) and might consider different toxicity endpoints. Refinements may include further characterization of risk based on exposure modelling, monitoring data (Appendix XI), results from field or mesocosm studies, and probabilistic risk assessment methods. Refinements to the risk assessment may continue until the risk is adequately characterized or no further refinements are possible. Data derived from monitoring studies may also be used in refining a risk assessment.

Where possible the analysis of toxicity data also includes the determination of the hazardous concentration to five percent of species (HC<sub>5</sub>) from species sensitivity distributions (SSDs) or determination of the most sensitive endpoint in each taxonomic group and category. The HC<sub>5</sub> is calculated for acute and chronic data sets using the  $LC_{50}/EC_{50}$  values and no observed effect concentration (NOEC) values as appropriate (EC<sub>25</sub> was also used for terrestrial plants when no other data was available). The HC<sub>5</sub> is the concentration that is assumed to be protective for ninety-five percent of species of the assessed taxonomic group or assemblage as related to the assessment endpoint and ecological protection goal. At an EEC equal to the HC<sub>5</sub>, ninety-five percent of all species (within each taxonomic group) are not expected to be exposed to concentrations exceeding their threshold toxicity value (for example, LC<sub>50</sub>, NOEC).

The software program ETX 2.0 was used with a log-logistic model to generate SSDs where sufficient toxicity endpoints were available for different taxa, using all available relevant information on toxicity. This reduces the uncertainty in risk estimates and provides endpoints that are scientifically robust as compared to single species toxicity test endpoints, as well as returning endpoints that are more ecologically relevant as compared to relying on the most sensitive species available. Median  $HC_5$  values are reported for SSDs and where possible are used to determine risk and mitigation measures. The variability in the data sets is indicated by the upper and lower bound  $HC_5$  estimates and the confidence limit of the fraction of species affected, which indicates the minimum and maximum percent of species that could be affected when exposed to the  $HC_5$  concentration.

Where an HC<sub>5</sub> value could not be determined due to insufficient species numbers or lack of model fit, etc., the most sensitive species endpoint was reported with the use of appropriate uncertainty factors. Where multiple data points are available for one species, a geometric mean was used to represent the sensitivity of the species. SSDs were determined for different glyphosate formulations, the transformation product AMPA and the formulant POEA for the following taxonomic groups (results are reported in Appendix X, Table X.17).

- Terrestrial plants
- Freshwater invertebrates, fish, algae, amphibians and aquatic plants
- Marine fish, invertebrates and algae

# 4.2.1 Risks to Terrestrial Organisms

Certain glyphosate formulations include the surfactant POEA, which has been shown to be toxic to aquatic organisms under laboratory conditions. For the environmental risk assessment, the technical grade active ingredient, transformation product AMPA, POEA and formulated end-use products were evaluated. Results for formulated end-use products were categorized into those products that contain POEA, those that do not and those for which information was not available to determine if they included POEA or not.

Summaries of the toxicity data considered in this review are presented in Appendix X, Tables X.8 to X.16. For the assessment of risk, toxicity endpoints chosen from the most sensitive species or obtained from the SSD were used as surrogates for the wide range of species that can be potentially exposed following treatment with glyphosate. The terrestrial assessment took into account the range of agricultural application rates that are registered for glyphosate, taking into consideration that there may be multiple applications of glyphosate in a single-use season.

All data sets were grouped by test material type including technical grade active ingredient (technical grade active ingredient, includes all forms of glyphosate actives), end-use products containing the surfactant POEA (EUP + POEA), end-use products that do not contain POEA (EUP NO POEA), POEA alone and the glyphosate transformation product AMPA. All toxicity values were normalized to acid equivalent (a.e.).

# **Terrestrial Invertebrates**

# Earthworms, Soil Beneficial Insects, Bees, Predators and Parasitic Arthropods

Acute and chronic studies indicate that glyphosate is not toxic to earthworms and the resulting risk quotients based on the maximum application rate indicate that glyphosate is not expected to pose a risk to earthworms (Appendix X, Table X.18). A risk to the soil beneficial arthropod *Folsomia candida* was observed at the screening level (from in-field treatment), but refinement of the risk assessment based on drift including a soil deposition factor and also on field studies from scientific publications (not reported in tables) indicated arthropod populations would recover from exposure to glyphosate applied at the maximum rate in apple orchards and canola fields (Appendix X, Table X.18).

Glyphosate is not acutely toxic (contact and oral) to adult bees and risk quotients indicate that glyphosate is not expected to pose a risk to adult bees (Appendix X, Table X.19). Chronic bee toxicity studies were not available for review; however, chronic effects are not expected based on the mode of action and the lack of effects in acute toxicity studies with adult bees (no sublethal effects or mortality at the highest test concentrations). Data on larval and brood toxicity were not available for review, however risks are not expected based on limited exposure (due to the mode of action of glyphosate), a lack of effects observed on adult bees and the lack of significant effects on other immature insects (chironomids and beneficial arthropods). This evidence, in combination with the absence of bee incident reports associated with the long history of use in Canada and foreign countries, indicates that glyphosate is unlikely to pose significant risks to honeybees for the proposed use pattern.

Under laboratory conditions, acute and chronic risks to predatory and parasitic arthropods were observed at the screening level (considering results from glass plate studies with both *Typhlodromus pyri* and *Aphidius rhopalosiphi*). Risk quotients also slightly exceeded the level of concern for *T. pyri* when considering results of extended laboratory conditions (leaf substrate) for apple, canola and potato uses (*T. pyri*, RQs = 1.9, 1.8 and 1.1 for apple, canola and potato uses, respectively). Refinement of the risk assessment and comparison with results obtained for other beneficial arthropods in recent scientific publications indicated that predator and parasitic arthropod populations would recover from exposure to glyphosate at the maximum rate of application in apple orchard and canola fields, respectively (7285 g a.e./ha and 6990 g a.e./ha) (Appendix X, Table X.19).

# Risk to Birds

A tiered assessment of the risks to birds progressing from a conservative screening assessment to a more refined assessment was conducted. In the vast majority of studies, no toxic effects were reported. Consequently, a very conservative assessment was conducted using risk quotients generated using the highest concentration tested even though in all but one case, no toxic effects were observed. This assessment found only very small exceedences of the LOC and concluded that the risk to birds from acute oral, dietary and reproduction exposure to glyphosate and its formulations is expected to be low.

The screening level risk quotients based on acute oral exposure of birds to glyphosate technical may slightly exceed the level of concern for small- and medium-sized birds (RQ < 1.9 and < 1.5 for small- and medium-sized birds, respectively). However, this is based on the maximum concentration tested and no adverse effects were observed. The screening level risk quotients for reproduction also slightly exceed the level of concern for all sizes of birds (RQs range from 1.0 to 2.0) (Appendix X, Table X.20). Risks were further characterized by expanding the scope of the assessment to include other guilds, dietary exposure, mean residue levels and off-field exposure. Note that the acute oral LD<sub>50</sub> and dietary LD<sub>50</sub> values are greater than the highest doses tested, and the reproduction NOELs are the highest doses tested. Thus, the risk quotients are very conservative and may not reflect a true concern.

Based on the crop and the type of equipment used, spray drift factors were applied to the in-field exposure values to obtain off-field exposure values. The product label specifies that the spray droplets must be at least coarse, based on the American Society of Agricultural Engineers (ASAE) classification. Consistent with the use pattern for apples considered in this assessment, for a coarse droplet size, the maximum spray drift deposition at one metre downwind from the point of application is 3% of the rate for field sprayer application to agricultural crops. In the refined assessment, risk quotients slightly exceed the level of concern for on-field exposure of small and medium insectivorous birds on an acute, dietary and reproduction basis (maximum and mean residues), and large herbivores on a dietary and reproduction basis (maximum residues only) (Appendix X, Table X.21).

For these groups, the risk quotients exceed the level of concern by only a small margin and most are "less than" values, which means that the level of concern may not actually be exceeded. The risk quotients for off-field exposure do not exceed the level of concern. It should be noted that none of the toxicity studies conducted with technical glyphosate resulted in measured toxic effects in birds.

Screening-level estimated dietary exposure (EDE) values and RQ calculations for birds exposed to single applications of glyphosate formulations are presented in Appendix X, Table X.22. Based on acute oral exposure to glyphosate formulations, the screening level risk quotients exceed the level of concern for all sizes of birds (RQ = 1.6 to 3.1). The risk to birds from exposure to glyphosate formulations was further characterized by expanding the scope of the assessment to include other guilds, dietary exposure, mean residue levels as well as off-field exposure. In the refined risk assessment, for acute oral exposure of birds to glyphosate formulations, risk quotients exceed only the level of concern for small and medium insectivores (maximum residues RQ = 2.4 to 3.1, mean residue RQ = 1.7 to 2.2), and large herbivores (maximum residue RQ = 1.5 to 1.6) (Appendix X, Table 23). None of the dietary toxicity studies conducted with glyphosate formulations resulted in measured toxic effects in birds (the dietary LD<sub>50</sub> values are greater than the highest doses tested), resulting in risk quotients for dietary exposure of birds to glyphosate formulations all having less than values (maximum residues RQ < 18.8 to < 0.7 and mean residues RQ < 13 to < 0.6) (Appendix X, Table X.23). The toxicity endpoints and associated risk quotients for dietary exposure are very conservative as they are based on an absence of effects.

Bird toxicity studies indicate that acute oral exposure (gavage) to glyphosate formulations can result in effects (and some risk quotients exceeding the level of concern). However, dietary studies, which are more representative of the potential route of exposure in the environment (in other words, through contaminated food items) reported that no toxic effects were observed with exposure to dried residues of the formulation in the diet. The predominant route of exposure will be from ingestion of dried residues on food items. It should be noted, however, that exposure to the sprayed formulation, which could occur via preening if birds are sprayed directly or through spray drift, was not considered in this assessment. Thus, more weight is given to conclusions of the dietary assessment than to the acute oral assessment. Therefore, the risk to birds from acute oral, dietary and reproduction exposure to glyphosate and its formulations is expected to be low. The absence of incident reports for birds related to the use of glyphosate supports this conclusion. Bird hazard statements are not required on glyphosate product labels.

## Risk to Mammals

Toxic effects were reported in only a few of the available studies conducted with mammals and these effects were observed only at very high doses. A tiered assessment of the risks to mammals progressing from a conservative screening assessment to a more refined assessment was conducted. This assessment found only very small exceedences of the LOC and concluded that the risk to mammals from acute oral and reproduction exposure to glyphosate and its formulations is expected to be low.

Screening level risk quotients exceed the level of concern for all sizes of mammals for acute oral exposure to glyphosate technical (RQ = 2.2 to 4.2) but did not exceed the level of concern for reproduction (RQ  $\leq$  0.9) (Appendix X, Table X.20). The risk to mammals from exposure to glyphosate technical was further characterized by expanding the scope of the assessment to include other guilds, dietary exposure, mean residue levels, off-field exposure as well as other endpoints. Eighteen acute oral glyphosate technical toxicity studies were available for mammals. Whereas a few studies measured effects at high doses, the majority indicated LD<sub>50</sub> values greater than the highest dose tested. Based on the most sensitive endpoint for acute oral exposure, the risk quotients exceed the level of concern for on-field exposure of small insectivorous mammals when considering maximum (RQ = 2.2) and mean (RQ = 1.5) residues, medium-sized insectivorous and herbivorous mammals when considering maximum and mean residues (maximum residue RQ = 1.9 to 4.2 and mean residue RQ = 1.3 to 1.5) and large-sized insectivorous and herbivorous mammals when considering maximum residues only (RQ = 1.0 to 2.3) (Appendix I, Table ). No risk quotients exceed the level of concern for off-field exposure. Given the range of toxicity values available, risk quotients were also calculated using the least sensitive acute oral endpoint for mammals. Based on an acute oral LD<sub>50</sub> of 5600 mg/kg bw, risk quotients very slightly exceed the level of concern for on-field exposure of medium-sized herbivorous mammals exposed to maximum residues of glyphosate (RQ = 1.2) (Appendix X, Table X.24).

Screening level acute oral exposure RQ values for glyphosate formulations exceed the level of concern for all sizes mammals (RQ = 5.7 to 11) (Appendix X, Table X.22). The risk to mammals from exposure to glyphosate formulations was further characterized by expanding the scope of the assessment to include other guilds, mean residue levels, off-field exposure as well as other endpoints. Fifty acute oral toxicity studies (based only on three distinct species) with glyphosate formulations were available for mammals. Eight of these studies measured effects at high doses, but the majority indicated  $LD_{50}$  values greater than the highest dose tested. Based on the most sensitive endpoint for acute oral exposure, the risk quotients exceed the level of concern for on field exposure of insectivorous and herbivorous mammals of all sizes (maximum residue RQ = 2.6 to 11, mean residue RQ = 1.2 to 3.9), and small and medium-sized frugivores (maximum residue RQ = 1.5 to 1.8) (Appendix I). Risk quotients for off-field exposure did not exceed the level of concern. Risk quotients were also calculated using the least sensitive acute oral endpoint. Based on an acute oral  $LD_{50}$  of > 4000 mg/kg bw, risk quotients do not exceed the level of concern for mammals of any size (RQs  $\leq$  0.5) (Appendix X, Table X.25).

Overall, available data indicate that risks to mammals following acute oral exposure to glyphosate and its formulations are low. If any, acute risks to mammals would be restricted to on-field exposure of only a few guilds (herbivores and perhaps insectivores). No reproductive risks to mammals are expected from the use of glyphosate. This conclusion is supported by the absence of incident reports for mammals related to the use of glyphosate. Mammalian hazard statements are not required on glyphosate product labels.

# **Risk to Non-target Terrestrial Plants**

Glyphosate is a broad spectrum herbicide and as such toxicity to susceptible non-target plants is expected if exposed to sufficiently high concentration. The risk assessment for non-target terrestrial plants identified some areas of potential risk and consequently measures to minimize exposure to non-target plants are required.

Based on EECs equal to the maximum cumulative application rates for the uses on apples, canola, corn and potatoes and the toxicity endpoints selected for seedling emergence (the most sensitive  $EC_{50}$ ) and vegetative vigour (the  $EC_{50}$  for formulation without POEA and  $HC_5$  of SSDs for formulations with POEA), all screening level risk quotients exceed the level of concern (Appendix X, Table X.26). The most sensitive terrestrial plant endpoint is the  $EC_{50}$  value of 0.014 kg a.e./ha for the end-use product without POEA based on vegetative vigour. Cumulative application rates were calculated using a soil  $DT_{50}$  of 32.6 days for seedling emergence and a foliar  $DT_{50}$  of 14.4 days for vegetative vigour, to account for dissipation between applications. The risk to terrestrial vascular plants was further characterized by looking at off-field exposure from drift.

For an ASAE coarse droplet size, the maximum spray drift deposition at one metre downwind from the point of application is 3% of the application rate for field sprayer application to agricultural crops and 17% for aerial application. Aerial application is registered for use on canola (pre-harvest), but not on apples, corn or potatoes. Based on the risk quotients using the off-field EECs from drift, the level of concern for terrestrial vascular plants is not exceeded for seedling emergence, but is exceeded for vegetative vigour in all cases, except for the use of formulations without POEA on potatoes (Appendix X, Table X.26).

To protect non-target terrestrial vascular plants, spray buffer zones are required on glyphosate product labels, both those with and without the surfactant POEA (Appendix XII).

# **Transformation Product (AMPA)**

Earthworms and birds were the only terrestrial organisms tested with the transformation product AMPA. The screening level risk quotients for acute and chronic exposure did not exceed the level of concern. Since AMPA is mainly formed in soils through biological processes, has a low  $\log K_{ow}$  (-2.36 to -1.63) and binds tightly to soil particles, exposure and risk to mammals and foliage dwelling arthropods is expected to be negligible. To date, no ecotoxicological incidents have been reported concerning AMPA. As such no additional studies are required at this time.

# **Endocrine Disruption**

The USEPA Endocrine Disruptor Screening Program (EDSP) is a scientific program to screen pesticides, other chemicals, and environmental contaminants for substances having the potential to affect the estrogen, androgen or thyroid hormone systems. Glyphosate was included in the second EDSP List. The PMRA will consider the results of these screening tests as they become available.

# 4.2.2 Risks to Aquatic Organisms

Glyphosate can enter water bodies and expose non-target aquatic organisms through runoff or via spray drift. The aquatic risk assessment was conducted following a tiered approach with a very conservative screening assessment followed by refinements if concerns were identified at the screening level. Overall there are few risks of concerns for aquatic organisms with the exception of aquatic plants and some marine invertebrates and these areas of concern were mainly identified with formulations containing the surfactant POEA.

Summaries of the aquatic toxicity data considered in this review are presented in Appendix X, Table 27. The most sensitive aquatic taxonomic group is freshwater plants and the acute  $HC_5$  value is 0.003 mg a.e./L for the EUP + POEA formulation. The order of species sensitivity was determined to be: freshwater plants (0.003 mg a.e./L) > marine fish and invertebrates (0.1 mg a.e./L) > freshwater algae (0.12 mg a.e./L) > freshwater invertebrates (0.19 mg a.e./L) > marine algae (0.33 mg a.e./L) > freshwater fish (0.36 mg a.e./L), and amphibians (0.86 mg a.e./L) (Appendix X, Table X.17).

Screening level risk quotients for all freshwater organisms that were tested with end-use products containing POEA following acute and/or chronic exposures were all above the level of concern. All tested glyphosate formulations that do not contain POEA had risk quotients below the level of concern, except for freshwater algae. Saltwater invertebrates (acute exposure) and algae (chronic exposure) exposed to glyphosate formulation containing POEA had risk quotients above the level of concern. The surfactant POEA tested alone had risk quotients above the level of concern for freshwater and marine/estuarine invertebrates and freshwater fish, confirming the international scientific consensus that POEA added to glyphosate increases the environmental risk to these organisms.

The transformation product AMPA is not toxic to aquatic organisms.

# Refined Risk Assessment for Aquatic Organisms and Potential Risk from Drift

The risk to aquatic organisms was further characterized by taking into consideration the concentrations of glyphosate that could be deposited in off-field aquatic habitats that are downwind and directly adjacent to the treated field through drift of spray. The spray drift data of Wolf and Caldwell (2001) was used to determine the maximum spray deposit into an aquatic habitat located one metre downwind from a treated field. Review of the labels for glyphosate containing end-use products indicate that the end-use products are applied by ground and aerial application methods. The maximum percentage of the applied spray that is expected to drift 1m downwind from the application site during spraying using field sprayer and aerial application methods is determined based on a coarse spray droplet size: field sprayer – 3%, aerial – 17%, respectively. Given the variation in percent drift off site for each of the application methods, the assessment of potential risk from drift was done using the maximum single application for potato (groundboom application: 4320 g a.e./ha) and the maximum cumulative application rate for canola (aerial application: 4320 + 4320 + 902 at 10-day intervals g a.e./ha). The EECs resulting from drift for these two crops cover the full range of EECs from drift anticipated from all application rates and application methods.

For freshwater snails, freshwater and saltwater fish and saltwater algae, the risk quotients, after refinement, were below the level of concern.

For freshwater invertebrates, the risk quotients derived for acute exposure to spray drift from the surfactant POEA alone exceeded the level of concern (RQ = 1.8 - 16.1). Based on acute toxicity endpoints (HC<sub>5</sub>) derived for POEA containing glyphosate formulations, the level of concern is slightly exceeded at the highest cumulative aerial application rate (RQ = 1.1).

For freshwater plants and marine/estuarine invertebrates, the level of concern is exceeded for acute effects at all application rates and for all application methods (freshwater plants RQ = 6.7 to 67 and marine/estuarine invertebrate RQ = 2 to 20), with the risk quotients being based on the toxicity to glyphosate formulations that contain POEA. Based on glyphosate formulations that do not contain POEA, the level of concern for acute effects is exceeded for freshwater algae at the highest application rate (RQ = 3.3).

Based on amphibian laboratory toxicity data, the level of concern is slightly exceeded for amphibians exposed to spray drift from glyphosate formulations containing POEA at the highest cumulative aerial application rate on an acute and chronic basis (acute RQ = 1.1, chronic RQ = 1.2), however the level of concern for acute and chronic effects is not exceeded when amphibian toxicity data derived from field and mesocosm level studies are considered (Appendix X, Table X.28).

To protect aquatic species, spray buffer zones are required on glyphosate product labels, both those with and without the surfactant POEA

# **Assessment of Potential Risk from Runoff**

Aquatic organisms can also be exposed to glyphosate applied to foliage as a result of runoff into a body of water. The linked models Pesticide Root Zone Model (PRZM) and Exposure Analysis Modeling System (EXAMS) were used to predict EECs resulting from runoff of glyphosate following application. Considering the crop uses and geographic crop distribution, as well as the available scenarios, nine standard regional scenarios were modelled to represent different regions of Canada. The Level 1 glyphosate EECs in a 1-ha receiving water body (15 and 80 cm deep) predicted by PRZM-EXAMS for these crops applications are presented in Tables XI.3-5, Appendix XI. The values reported by PRZM/EXAMS are 90<sup>th</sup> percentile concentrations of the concentrations determined at a number of time-frames including the yearly peak, 96-hr, 21-d, 60-d, 90-d and yearly average.

Acute and chronic risk quotient values were calculated using an EEC for the time frame that most closely matched the exposure time used to generate the endpoint. For example, a 96-hour LC<sub>50</sub> would use the 96-hour value generated by the model; a 21-day NOEC would use the 21-day EEC value. At the screening level, RQ values for organisms (acute and/or chronic exposure) exceeded the level of concern. The EECs used for calculation of the RQs were the highest values for the appropriate depth and appropriate time frame (in other words, potato-use scenario in Prince Edward Island); when the RQ based on the highest EEC exceeded the level of concern, an

RQ based on the lowest EEC values (apple-use scenario in British Columbia) was also calculated. Screening level acute and chronic RQ values for freshwater and marine organisms are reported in Appendix X, Table X.27.

Refinement was done for runoff, with all endpoints being based on exposure to glyphosate formulations containing POEA, unless otherwise indicated.

The risk quotients for runoff derived for acute exposure exceed the level of concern for freshwater algae and marine invertebrates (freshwater algae RQ = 1.6, marine invertebrates RQ = 9.6) at the highest EECs (potato-use scenario in Prince Edward Island), but not at the lowest EECs (apple-use scenario in British Columbia). The risk quotients derived for chronic exposure indicate that the level of concern is exceeded for freshwater aquatic plants (RQ = 26) at the highest EECs (potato-use scenario in Prince Edward Island), but not at the lowest EECs (apple-use scenario in British Columbia) (Appendix X, Table X.29).

# **Refinement with Monitoring Data**

The risk assessment was refined by considering all available Canadian monitoring data. A summary of water monitoring data is presented in Appendix XI. An EEC of 40.8 ug/L (the highest detection of glyphosate in surface water) was used for the refined risk assessment. Risk quotients were calculated for organisms (acute and/or chronic exposure) that showed exceedence of the level of concern at the screening level. The refined RQ values (Appendix X, Table X.30) indicate that the level of concern not exceeded for aquatic organisms with the exception of freshwater plants (RQ = 14).

Label statements are specified to help reduce runoff to aquatic habitats.

# 4.2.3 Incident Reports Related to the Environment

Since 26 April 2007, registrants have been required by law to report incidents to the PMRA that include adverse effects to Canadian health or the environment. Information about the reporting of pesticide incidents can be found on the PMRA website. Incident reports involving all forms of the active ingredient glyphosate were reviewed. As of 10 May 2013, there were 37 environmental incident reports in the PMRA database involving a form of the active ingredient glyphosate (PMRA# 2304789 and 2310009).

There were three major environmental incidents in which fish were killed when water used to douse a chemical warehouse fire was released into a stream. It was unclear which chemical may have been responsible for the fish mortality.

The remaining incidents were minor in nature and mostly involved grass damage following the direct application of a glyphosate product. There were six minor non-grass incidents that occurred following the drift of a glyphosate product onto non-target plants. Overall, there was a high degree of association between the reported environmental exposure to glyphosate and the effects observed.

Table 4.1 Minor Incidents Listed by Type of Organism Affected and Causality Level

Organism	<b>Highly Probable</b>	Probable	Possible	Unlikely	Total
Grass/Lawn	19	6			25
Herbaceous Plants	3	2		2	7
Trees or shrubs	1	2	1		4
Total	23	10	1	2	<b>36</b> <sup>1</sup>

One incident reported damage to onions (herbaceous plant) and two different types of trees. The total count of incidents by organism type (36) is therefore higher than the number of minor incident reports received.

The USEPA Ecological Incident Information System (EIIS) was also queried for glyphosate incidents that were available in the database as of 29 November 2012. There were 633 incident reports available in the EIIS database that involved glyphosate (116 incidents), glyphosate isopropylamine salt (516 cases) or glyphosate potassium salt (1 case). The most frequently reported site/crop affected was agricultural area (139 incidents), cotton (51 incidents), corn (36 incidents), soybean (27 incidents), and home/lawn (26 incidents). Plant damage (449 cases) and mortality (171 cases) were the most frequently reported symptoms. Of the 633 reports, nearly half were considered to be related to the misuse of a product (48%) and 95% were considered to have a certainty of at least possible (180 possible, 352 probable and 42 highly probable). 54% of all reports were the result of drift, while 23% were treated directly.

All the information stated above was considered in this evaluation and did not affect the risk assessment

# 5.0 Value

# 5.1 Value of Glyphosate

Glyphosate plays an important role in Canadian weed management in both agricultural production and non-agricultural land management and is the most widely used herbicide in Canada.

# Value to Canadian Agriculture

Glyphosate is an important herbicide for Canadian agriculture:

- Due to its broad and flexible use pattern and its wide weed control spectrum, it is the most widely used herbicide in several major crops grown in Canada such as canola, soybean, field corn and wheat. It is also one of only a few herbicides regularly used in fruit orchards such as apple.
- It is the essential herbicide for use on the glyphosate tolerant crops (GTCs) including canola, soybean, corn, sweet corn and sugar beet. The combination of GTCs and glyphosate has been adopted as an important and common agricultural production practice in Canada.

- It is identified by growers (in the Canadian Grower Priority Database [version 22, August 2011]) as a priority for 17 new uses relating to 17 commodities: almond, bluegrass, kentucky bluegrass, bromegrass, canary seed, creeping red fescue, fescue, bermuda grass, pearl millet (grain), orchard grass, peanut, pecan, ryegrass, soybean, sunflower, timothy and wheatgrass.
- Among all herbicides registered, glyphosate has the broadest range of use sites because it can be used on all crops when applied prior to planting. In addition, it has the widest weed control spectrum including annual and perennial weeds, weedy trees and brush.
- Compared to other non-selective herbicides, it controls weeds of various sizes as well as the roots of these weeds since glyphosate is translocated throughout the plant.
- Glyphosate can be tank-mixed with many residual herbicides to broaden the weed spectrum and extend the duration of weed control thus decreasing the number of herbicide applications while maximizing yield and lowering fuel and energy consumption.
- Glyphosate has a wide application window including pre-seeding, after seeding (prior to crop emergence), in-crop, pre-harvest and post-harvest, allowing a flexible and effective weed management program:
  - When applied prior to seeding, application of it does not delay the seeding step due to its non-residual activity, therefore increasing flexibility for farming practices while providing a clean start for the new crop.
  - Glyphosate can also be applied in-crop as a postemergence treatment in conventional crops either as spot treatment or with wiper and wick application to control weeds taller than crops, which otherwise are impossible to control with other herbicides.
  - The pre-harvest application of glyphosate provides additional benefits to growers as it functions both as a harvest management and a desiccation treatment: equalizing the ripening or advancing the ripening process in uneven crops to achieve an earlier and more uniform harvest, lowering harvested grain seed moisture content, and increasing combine harvester efficiency. As compared to alternative crop desiccators such as diquat, glufosinate and carfentrazone, glyphosate also controls perennial weeds and can be used in a wider range of crops.
  - O Post-harvest stubble treatment with glyphosate allows reduced or zero tillage, which has facilitated the adoption of conservation agriculture, where appropriate, thus reducing soil erosion, improving soil structure and retaining soil moisture as well as providing other benefits such as reduced tractor and fuel use.

# Value to Non-agricultural Land Management

Glyphosate is also an important weed control tool in non-agricultural land management for these reasons:

- Due to its flexible use pattern and broad weed control spectrum, it is the most widely used herbicide in forestry. It can be applied at various stages in the forest regeneration cycle including site preparation, conifer release and stand thinning stages. Compared to alternative herbicides such as phenoxy, sulfonylnurea and triclopyr, glyphosate controls a wider range of weeds. Special application methods such as cut stump or injection treatment allow for year round application.
- It is also one of the widely used herbicides for pasture renovation, around structures on farms, amenity and industrial areas, and along rights-of-way.
- It is an effective tool for the control of many invasive weed species and for the control of toxic plants such as poison ivy.

For some speciality or minor use crops, glyphosate provides specific selective weed control techniques (weed wipers, shrouded sprayers and stem injection) where in many cases selective use of glyphosate is the only method of weed control possible or remaining in pasture and rangeland, vegetables, fruit crops and for the control of invasive weeds among desirable plants/trees.

Glyphosate has a unique mode of action and is the only molecule that is highly effective at inhibiting the enzyme EPSP of the shikimate pathway. It plays a role in delaying herbicide resistance development in weeds when used in rotation or combination with active ingredients from other herbicide site of action groups. However, the current Canadian agricultural production system relies heavily on glyphosate, resulting in more and more occurrences of glyphosate-resistant weeds. Kochia, Canada fleabane, giant ragweed and common ragweed are examples of such resistant weeds reported in Canada. These glyphosate-resistant weeds affect the efficacy and broader value of glyphosate. In order to prevent or delay the development of glyphosate-resistant weeds, it is crucial to maintain diversity in weed management practices.

### 5.2 **Commercial Class Products**

A total of 97 Commercial Class end-use products containing glyphosate were registered as of 3 May 2012. All Commercial Class glyphosate uses are supported by the registrant. As risk concerns identified can be mitigated, alternatives to the uses of glyphosate are not presented in this document.

### 5.3 **Domestic Class Products**

A total of 34 Domestic Class products containing glyphosate were currently registered as of 3 May 2012. All Domestic Class glyphosate uses are supported by the registrant. As risk concerns identified can be mitigated, alternatives to the uses of glyphosate are not presented in this document.

# 6.0 Pest Control Product Policy Considerations

# **6.1** Toxic Substances Management Policy Considerations

The Toxic Substances Management Policy (TSMP) is a federal government policy developed to provide direction on the management of substances of concern that are released into the environment. The TSMP calls for the virtual elimination of Track 1 substances, those that meet all four criteria outlined in the policy: in other words, persistent (in air, soil, water and/or sediment), bio-accumulative, primarily a result of human activity and toxic as defined by the *Canadian Environmental Protection Act*.

During the review process, glyphosate was assessed in accordance with the PMRA Regulatory Directive DIR99-03<sup>3</sup> and evaluated against the Track 1 criteria. The PMRA has reached the following conclusions:

- Glyphosate does not meet all Track 1 criteria and is not considered a Track 1 substance (see Table 6.1).
- Glyphosate does not form any transformation products that meet the Track 1 criteria.

The use of glyphosate is not expected to result in the entry of TSMP Track 1 substances into the environment.

DIR99-03, The Pest Management Regulatory Agency's Strategy for Implementing the Toxic Substances Management Policy.

Table 6.1 Toxic Substances Management Policy Considerations – Comparisons to TSMP Track 1 Criteria

TSMP Track 1 Criteria		ck 1 Criterion Value	Glyphosate Are Criteria Met?
Toxic or toxic equivalent as defined by the Canadian Environmental Protection Act	Yes		Yes
Predominantly anthropogenic <sup>2</sup>		Yes	Yes
	Soil	Half-life ≥ 182 days	No for aerobic soils: 15.3-142 days. Some potential for anaerobic soils: 3-1699 days.
	Water	Half-life ≥ 182 days	No: 1-5.4 days (water phase in aerobic system).
	Sediment	Half-life ≥ 365 days	No: 26-58.1 days (sediment phase in aerobic system).
Persistence <sup>3</sup> :	Air	Half-life ≥ 2 days or evidence of long range transport	Glyphosate has a low vapour pressure of $6.0 \times 10^{-7}$ Pa at $20^{\circ}$ C ( $4.5 \times 10^{-9}$ mm Hg) and according to the classification of Kennedy and Talbert (1977) is expected to be relatively non-volatile under field conditions. However, the Henry's law constant of $0.168$ Pa m³/mole (equivalent to $1.66 \times 10^{-6}$ atm m³/mole and a calculated $1/\text{H} = 3.38 \times 10^{4}$ ) indicates that glyphosate is slightly volatile from water surface or moist soil. The EFSA (2009) reported that glyphosate volatilization from water, soil and plant surfaces is expected to be low.
Bioaccumulation <sup>4</sup>	Log	$K_{\text{ow}} \ge 5$	$Log K_{ow} = 4.1$ BCF = 248-430
Bioaccumulation		$\frac{7 \ge 5000}{7 \ge 5000}$	NA
Is the chemical a TSMP criteria must be met)?	Is the chemical a TSMP Track 1 substance (all four		No, does not meet TSMP Track 1 criteria.

<sup>&</sup>lt;sup>1</sup>All pesticides will be considered toxic or toxic equivalent for the purpose of initially assessing a pesticide against the TSMP criteria. Assessment of the toxicity criterion may be refined if required (in other words, all other TSMP criteria are met).

<sup>&</sup>lt;sup>2</sup>The policy considers a substance "predominantly anthropogenic" if, based on expert judgement, its concentration in the environment medium is largely due to human activity, rather than to natural sources or releases.

<sup>&</sup>lt;sup>3</sup> If the pesticide and/or the transformation product(s) meet one persistence criterion identified for one media (soil, water, sediment or air) than the criterion for persistence is considered to be met.

<sup>&</sup>lt;sup>4</sup>Field data (for example, bioaccumulation factors [BAFs]) are preferred over laboratory data (for example, bioconcentration factors [BCFs]) which, in turn, are preferred over chemical properties (for example,  $\log K_{ow}$ ).

# 6.2 Formulants and Contaminants of Health or Environmental Concern

During the review process, contaminants in the technical product are compared against the list in the *Canada Gazette*. The list is used as described in the PMRA Notice of Intent NOI2005-01<sup>5</sup> and is based on existing policies and regulations including: DIR99-03; and DIR2006-02<sup>6</sup>, and taking into consideration the Ozone-depleting Substance Regulations, 1998, of the *Canadian Environmental Protection Act* (substances designated under the Montreal Protocol). The PMRA has reached the following conclusions:

- Based on the manufacturing process used, impurities of human health or environmental concern as identified in the *Canada Gazette*, Part II, Vol. 142, No. 13, SI/2008-67 (2008-06-25), including TSMP Track 1 substances, are not expected to be present in the glyphosate products.
- Technical grade Glyphosate and its end-use products do not contain any formulants or contaminants of health or environmental concern identified in the *Canada Gazette*.

The use of formulants in registered pest control products is assessed on an ongoing basis through PMRA formulant initiatives and Regulatory Directive DIR2006-02 (PMRA Formulants Policy).

# 7.0 Organisation for Economic Co-operation and Development Status of Glyphosate

Canada is part of the Organisation for Economic Co-operation and Development (OECD), which groups member countries and provides a forum in which governments can work together to share experiences and seek solutions to common problems.

As part of the re-evaluation of an active ingredient, the PMRA takes into consideration recent developments and new information on the status of an active ingredient in other jurisdictions, including OECD member countries. In particular, decisions by an OECD member country to prohibit all uses of an active ingredient for health or environmental reasons are considered for relevance to the Canadian situation.

Glyphosate is currently acceptable for use in other OECD countries, including the United States, Australia and the European Union. As of 17 March 2015, no decision by an OECD member country to prohibit all uses of glyphosate for health or environmental reasons has been identified.

-

Canada Gazette, Part II, Volume 139, Number 24, SI/2005-114 (2005-11-30) pages 2641–2643: List of Pest Control Product Formulants and Contaminants of Health or Environmental Concern and in the order amending this list in the Canada Gazette, Part II, Volume 142, Number 13, SI/2008-67 (2008-06-25) pages 1611-1613. Part 1 Formulants of Health or Environmental Concern, Part 2 Formulants of Health or Environmental Concern that are Allergens Known to Cause Anaphylactic-Type Reactions and Part 3 Contaminants of Health or Environmental Concern.

NOI2005-01, List of Pest Control Product Formulants and Contaminants of Health or Environmental Concern under the New Pest Control Products Act.

<sup>&</sup>lt;sup>6</sup> DIR2006-02, PMRA Formulants Policy.

### 8.0 Summary

### 8.1 **Human Health and Safety**

The toxicology database submitted for glyphosate is adequate to define the majority of toxic effects that may result from exposure. Observations of slight systemic toxicity consisting of decreased body weight and body-weight gain, altered hepatic and renal functions, and diarrhea were common in the toxicity studies with glyphosate. Cellular changes in the salivary glands were also observed in the rodent studies. Glyphosate was not genotoxic or neurotoxic. A marginally increased incidence of ovarian adenomas was observed in mice, but at the limit dose only. These tumours were considered to be of low degree of concern for human health risk assessment. Glyphosate produced an altered response of the immune system. No evidence of increased sensitivity of the young was observed in the reproduction or prenatal developmental toxicity studies.

However, the finding of fetal cardiovascular malformations in the presence of maternal toxicity in a rabbit developmental toxicity was considered a serious effect. The risk assessment protects against the toxic effects noted above by ensuring that the level of human exposure is well below the lowest dose at which these effects occurred in the animal tests.

# 8.1.1 Dietary Risk

There were no dietary risk concerns from the acute and chronic dietary risk assessments (food and drinking water) for the general population and all population subgroups, including infants, children, teenagers, adults and seniors.

# 8.1.2 Non-Occupational Risk

Risks to residential applicators for all residential label uses are not of concern. Residential postapplication risk is not of concern, including from golfing and incidental oral exposure. There is no risk of concern for bystanders entering treated sites.

# 8.1.3 Occupational Risk

Risk estimates associated with mixing, loading and applying activities for all commercial label uses are not of concern.

Postapplication risks for workers were not of concern. An REI of 12 hours is required for all agricultural postapplication activities.

# 8.1.4 Aggregate Risk

There were no risks of concern from aggregate exposure to glyphosate from food, drinking water and residential uses.

# 8.1.5 Polyethoxylated Tallow Amines

No risks of concern were identified, provided end-use products contain no more than 20% POEA by weight.

# 8.2 Environmental Risk

Available studies indicate that in the natural environment, glyphosate is non-persistent to moderately persistent in soil and water and produces one major transformation product in soil and water, aminomethyl phosphonic acid (AMPA), which is non-persistent to persistent in the environment. Carryover of glyphosate and AMPA into the next growing season is not expected to be significant. Glyphosate and AMPA are expected to be immobile in soil and are unlikely to leach to groundwater. Glyphosate is very soluble in water and non-volatile and is expected to partition to sediment in aquatic environments. Glyphosate and AMPA are unlikely to bioaccumulate.

Certain glyphosate formulations include the surfactant POEA, which is non-persistent to slightly persistent in the environment and is toxic to aquatic organisms. In general, glyphosate formulations that contain POEA are more toxic to freshwater and marine/estuarine organisms than formulations that do not contain POEA. POEA compounds have the potential to bioaccumulate but given that the components are easily broken down and that it is not persistent in soil and water, significant bioaccumulation under field conditions is unlikely.

In the terrestrial environment the only area of risk concern identified from the available data was for terrestrial plants and therefore spray buffer zones are required to reduce exposure to sensitive terrestrial plants. Glyphosate formulations containing POEA may pose a risk to freshwater invertebrates, freshwater plants and marine/estuarine invertebrates. Glyphosate formulations that do not contain POEA may pose a risk to freshwater algae only. Glyphoste technical grade active ingredient is toxic to estuarine/marine fish. Hazard statements and mitigation measures (spray buffer zones) are required on product labels to protect aquatic organisms.

Due to its rapid dissipation and low toxicity, the transformation product AMPA is not expected to pose a risk to terrestrial and aquatic organisms based on proposed application rate of glyphosate.

# 8.3 Value

Glyphosate is an important herbicide for Canadian agriculture as well as for weed control in non-agricultural land management.

### **Proposed Re-evaluation Decision** 9.0

### 9.1 **Proposed Regulatory Actions**

After a re-evaluation of glyphosate, Health Canada's PMRA, under the authority of the *Pest* Control Products Act, is proposing continued registration of glyphosate and associated end-use products for certain uses of glyphosate in Canada, provided that the mitigation measures for the health and the environment described in this document are implemented.

# 9.1.1 Proposed Regulatory Action Related to Human Health

# 9.1.1.1 Proposed Label Amendments

- 1) Label amendments for the glyphosate technical product labels are proposed and summarized in Appendix XII.
- 2) The restricted entry interval of 12 hours is proposed for all agricultural uses (Appendix XII).
- 3) There may be potential for exposure to bystanders from drift following pesticide application to agricultural areas. In the interest of promoting best management practices and to minimize human exposure from spray drift or from spray residues resulting from drift, label statement is proposed under Use Precautions (Appendix XII).

# 9.1.1.2 Residue Definition for Risk Assessment and Enforcement

Glyphosate is registered for use on a wide range of conventional crops (in other words, glyphosate non-tolerant crops) as well as on transgenic crops (in other words, glyphosate tolerant crops). Currently registered transgenic crops include crops containing the 5-enolpyruvylshikimate-3-phosphate synthase (EPSPS) gene and/or the glyphosate oxidoreductase (GOX) gene and crops containing the glyphosate N-acetyl transferase (GAT) gene (in other words, soybeans, corn and canola). The residue definition (RD) in all conventional crops and in transgenic EPSPS/GOX crops is comprised of glyphosate and the metabolite AMPA. The RD in transgenic GAT crops is the sum of glyphosate and the metabolites N-acetylglyphosate, AMPA and N-acetyl AMPA. The RD in animal commodities is the sum of glyphosate and the metabolites N-acetylglyphosate and AMPA. These RDs are used for both enforcement and dietary risk assessment purposes. No modification to the current RDs is proposed as the result of this re-evaluation. The metabolites included in the RDs are expressed as stoichiometric equivalents of glyphosate. The RD in drinking water for dietary risk assessment is defined as the sum of glyphosate and the metabolite AMPA. The acetylated metabolites are not included in the RD for drinking water because they are not formed in soil. In other words, N-acetylglyphosate is not applied to plants; it is rather a metabolite produced in GAT crops as a result of the application of glyphosate.

# 9.1.1.3 Maximum Residue Limits for Glyphosate in Food

Maximum residue limits (MRLs) have been specified for residues of glyphosate (including all the metabolites comprised in the RDs) and the trimethylsulfonium (TMS) cation, the major metabolite of the discontinued glyphosate-TMS salt, in/on registered crops. Information on Canadian MRLs is presented in Appendix VI.

MRLs for pesticides in/on food are established by Health Canada's PMRA under the authority of the *Pest Control Products Act*. After the revocation of an MRL or where no specific MRL is specified for a pesticide under the *Pest Control Products Act*, Subsection B.15.002(1) of the Food and Drug Regulations applies. This requires that residues do not exceed 0.1 ppm, which is considered as a general MRL for enforcement purposes. Therefore, residues in/on all other crops appearing on the registered glyphosate labels are regulated under the general MRL not to exceed 0.1 ppm for glyphosate (including relevant metabolites) and 0.1 ppm for the TMS cation.

In general, when the re-evaluation of a pesticide has been completed, the PMRA intends to remove Canadian MRLs that are no longer supported. Given that all glyphosate-TMS-containing products have been discontinued, it is proposed that all MRLs for the TMS cation be revoked.

A complete list of MRLs established in Canada can be found in the PMRA MRL database on the Pesticides and Pest Management section of the Health Canada website. The database is an online query application that allows users to search for established MRLs regulated under the *Pest Control Products Act*. For supplemental MRL information regarding the international situation and trade implications, refer to Appendix VI.

# 9.1.1.4 Proposed Mitigation Measures Related to Products Containing Polyethoxylated Tallow Amines

The determination of acceptable risk for the POEA health evaluation is applicable to end-use products that contain no more than 20% POEA by weight. As such, registrants will be required to ensure that end-use products comply with the maximum of 20% POEA by weight.

# 9.1.2 Proposed Regulatory Action Related to the Environment

To reduce the effects of glyphosate in the environment, mitigation in the form of precautionary label statements and spray buffer zones are required. Environmental mitigation statements are listed in Appendix XII.

# 9.1.3 Other Label Amendments

Information on cumulative rate per year, maximum number of applications per year and minimum interval between applications is not currently specified on labels for use on agricultural cropland and non-cropland, as it is for fruit tree, berry and vine crops. In order for use directions for glyphosate products to be consistent with the assumptions used in the PMRA health risk assessment, it is recommended that labels be updated to include this information for all sites, as described in Appendix II.

# 9.2 Additional Data Requirements

No additional data are required under section 12 of the *Pest Control Products Act*.

Note that in addition to data supplied by registrants and published information, certain studies from non-glyphosate task forces were used in the risk assessments. These are included in the reference list of this document:

- Activity specific transfer coefficients from the Agricultural Reentry Task Force (ARTF, 2008) were used in the assessment of postapplication agriculture exposure.
- The USEPA Residential SOPs (2012) were also used in the risk assessment for glyphosate. Data from several exposure task forces were used to develop the Residential SOPs. Specifically ARTF, Agricultural Handlers Exposure Task Force (AHETF), and Outdoor Residential Exposure Task Force (ORETF) data are included in the scenarios used from the SOPs

Furthermore, the PMRA is in the process of revising its approach to buffer zones for all chemicals. Information (data, research) that would facilitate buffer zone refinement may be submitted during the consultation period of this Proposed Re-evaluation Decision. Buffer zones for glyphosate may be revised based on new information as a result of this process.

# List of Abbreviations

Abs. Absolute

AD administered dose ADI acceptable daily intake

ADME absorption, distribution, metabolism and excretion

AFC antibody forming cell a.e. acid equivalent

AHETF Agricultural Handlers Exposure Task Force

AHS agricultural health study

a.i. active ingredient

ALT alanine aminotransferase AMPA aminomethylphosphonic acid

ALP alkaline phosphatase AR applied radioactivity ARfD acute reference dose

ARTF Agricultural Re-entry Task Force

AST Aspartate transaminase ATPD area treated per day

atm atmosphere

BAF bioaccumulation factor BCF bioconcentration factor BUN blood urea nitrogen

bw body weight BWG body-weight gain

[Ca<sup>++</sup>] concentration of calcium CAF composite assessment factor CAS Chemical Abstracts Service

CFIA Canadian Food Inspection Agency

cm centimetres

cm<sup>2</sup> entimetres squared

CSFII Continuing Surveys of Food Intakes by Individuals

DA dermal absorption
DBH diameter at breast height
DFOP double first order in parallel
DFR dislodgeable foliar residue
DNA deoxyribonucleic acid

DT<sub>50</sub> dissipation time 50% (the time required to observe a 50% decline in

concentration)

 $DT_{90}$  dissipation time 90% (the time required to observe a 90% decline in

concentration)

EbR<sub>50</sub> effective biomass rate on 50% of the population  $EC_{25}$  effective concentration on 25% of the population  $EC_{50}$  effective concentration on 50% of the population

EDE estimated daily exposure

EEC estimated environmental concentration

EFSA European Food Safety Authority

**EIIS** Ecological Incident Information System from USEPA

**Environmental Protection Agency EPA** 

**EPSPS** 5-enolpyruvylshikimate-3-phosphate synthase effective rate on 50% of the population  $ER_{50}$ 

exposure re-evaluation section **ERS** 

et al. and others

Exposure Analysis Modeling System **EXAMS** 

 $F_1$ first generation second generation  $F_2$ 

pertaining to offspring produced from the second mating of the second generation  $F_{2b}$ 

FC food consumption food efficiency FE food ingestion rate FIR

**FOB** functional observational battery

gram(s)

**GAT** glyphosate *N*-acetyl transferase

GD gestation day

genetically modified organism **GMO** glyphosate oxidoreductase GOX **GUS** groundwater ubiquity score

hectare ha

HC historical control

hazardous concentration to 5% of the species HC<sub>5</sub>

**HED** Health Evaluation Directorate

hr(s) hour(s)

**HPLC** high performance liquid chromatography International Agency for Research on Cancer IARC

Immunoglobulin M IgM

**IUPAC** International Union of Pure and Applied Chemistry

IV intravenous(ly)

 $[K^{+}]$ concentration of potassium ion

kg kilogram(s)

soil-water partition coefficient  $K_d$  $K_{F}$ Freundlich adsorption coefficient organic-carbon partition coefficient  $K_{oc}$  $K_{ow}$ octanol-water partition coefficient

litre(s) L

 $LC_{50}$ lethal concentration to 50%

LD lactation day lethal dose to 50%  $LD_{50}$ 

lowest observed adverse effect level LOAEL

LOC level of concern

lowest observed effect concentration LOEC

LOD limit of detection LOO limit of quantitation lethal rate 50%  $LR_{50}$ 

metres m

 $m^2$ metres squared max maximum mg milligram min minutes

MIS maximal irritation score

mL millilitre

M/L/A mixer/loader/applicator mmHg millimetres of mercury MOE margin of exposure MRL maximum residue limit MS mass spectrometry MTD maximum tolerated dose

n/a not available
N/A not applicable
ND not determined

NOAEL no observed adverse effect level NOEC no observed effect concentration

NOEL no observed effect level

NR not reported

NTP National Toxicology Program

NZW New Zealand White OC organic carbon content

OECD Organisation for Economic Co-Operation and Development

OM organic matter content

ORETF Outdoor Residential Exposure Task Force

P parental generation pChE plasma cholinesterase

PDP Pesticide Data Program (United States data)
PHED Pesticide Handlers Exposure Database

PHI preharvest interval dissociation constant

PMRA Pest Management Regulatory Agency

PND postnatal day

POEA polyethoxylated tallow amine PPE personal protective equipment PRZM Pesticide Root Zone Model

ppm parts per million
RBC red blood cell
RD residue definition
REI restricted entry interval

Rel. relative

RfD reference dose ROW right-of-way

RSD Relative Standard Deviation

RQ risk quotient

S9 supernatant fraction from liver homogenate obtained by centrifuging at 9000 g

SD Sprague-Dawley SFO single first order

SOP standard operating procedure

 $t_{1/2}$  half-life

 $t_{rep \ 1/2}$  representative half-life of kinetic models

TC transfer co-efficient

TLC thin layer shromatography

TMS trimethylsulfonium

TSMP Toxic Substances Management Policy

TTR turf transferable residue

UF uncertainty factor

 $\begin{array}{ll} \mu g & microgram \\ \mu L & microlitres \\ USC & use site category \end{array}$ 

USDA United States Department of Agriculture

USEPA United States Environmental Protection Agency

UV ultraviolet

V<sub>ss</sub> volume of distribution at steady state

v/v volume per volume dilution WHO World Health Organization

Wk week Wt. weight

# Appendix I Products Containing Glyphosate that are Registered in Canada Excluding Discontinued Products or Products with a Submission for Discontinuation as of 3 May 2012, Based Upon the PMRA's Electronic Pesticide Regulatory System (e-PRS) Database<sup>1</sup>

Registration Number	Marketing Type <sup>2</sup>	Registrant Name	Product Name	Formulation Type	Guarantee <sup>3</sup> (Salt Form – g a.e./L)
29995	С	Agwest Inc.	Crush'r Plus	Solution	GPI-360
28322	С	Albaugh Inc.	Clearout 41 Plus Herbicide Solution	Solution	GPI-360
30093	С	Alligare, LLC.	Alligare Glyphosate 4+	Solution	GPI-360
29677	С	Chanoix Trading Inc.	Lajj Plus	Solution	GPI-360
26828	С		Cheminova Glyphosate Soluble Concentrate Herbicide	Solution	GPI-356
27287	С		Glyfos Au Soluble Concentrate Herbicide	Solution	GPI-360
28925	С		Cheminova Glyphosate (TM) II	Solution	GPI-356
29363	С	Cheminova Canada, Inc.	Glyfos Bio Herbicide	Solution	GPI-360
29364	С		Glyfos Bio 450 Herbicide	Solution	GPI-450
30234	С		Forza Bio Silvicultural Herbicide	Solution	GPI-360
30235	С		Forza Bio 450 Silvicultural Herbicide	Solution	GPI-450
27394	С		Prepass B Herbicide Solution (A Component Of Prepass Htm)	Solution	GPI-360;
27615	C		Vantage Plus Max Herbicide Solution	Solution	GPI-480
28245	C	Maverick II Herbicide Solution		Solution	GPI-480
28540	C	Dow Agrosciences	Eclipse II B Herbicide Solution	Solution	GPI-480
28977	C	Canada Inc.	Maverick III Herbicide Solution	Solution	GPX-480
29033	C Eclipse III B Herbicide		Solution	GPX-480	
29652	С		Prepass XC B Herbicide	Solution	GPX-480
29994	С		Vantage XRT Herbicide	Solution	GPX-480
21262	С	Ezject, Inc.	Diamondback Herbicide Shells	Paste	GPI-0.15
29731	С	Clabal A - Danida Inc	Glyking	Solution	GPI-360
29732	С	Global Ag Brands Inc.	Clean-Up	Solution	GPI-360
26846	С	Interprovincial	Glyphosate Herbicide – Agricultural and Industrial	Solution	GPI-360
29216	C	Cooperative Limited	Glyphosate Water Soluble Herbicide	Solution	GPI-309(+51)
29266	C		Knockout Extra	Solution	GPI-360
29517	C		Burndown	Solution	GPI-360
29524	С	Libertas Now Inc.	Clearcrop	Solution	GPI-360
29525	С		Cleanfield	Solution	GPI-360
29733	С		GP Advantage	Solution	GPI-360
28623	С	Loveland Products	Sharpshooter Plus Herbicide	Solution	GPI-360
28631	С	Canada Inc.	Sharpshooter Herbicide	Solution	GPI-356
29126	С	Mey Canada Corporation	Wise Up Herbicide Solution	Solution	GPI-356
19536	С	Monsanto Canada Inc.	Rustler Summerfallow Herbicide	Solution	GPI-108 DXB-182
20423	С	ivionsamo Canada IIIC.	Mocan 943 Water Soluble Herbicide	Solution	GPI-120 DIC-86

Registration Number	Marketing Type <sup>2</sup>	Registrant Name	Product Name	Formulation Type	Guarantee <sup>3</sup> (Salt Form – g a.e./L)
21572	С		Rustler Fallow Liquid Herbicide	Solution	GPI-132 DIC-60
25604	С		Roundup Fast Forward Preharvest Herbicide	Solution	GPI-300 GLG-16
25795	С		Roundup Fastforward Preseed Agricultural	Solution	GPI-300 GLG-10
25898	С		Focus Herbicide	Solution	GPI-132 DXB-82
25918	С		Mon 77759 Water Soluble Herbicide	Solution	GPI-300 GLG-36
26625	С		Mon 78027 Water Soluble Herbicide	Solution	GPI-180 GLG-131
26920	С		Roundup Transorb Max Liquid Herbicide	Solution	GPI-480
27200	С		Rustler Liquid Herbicide	Solution	GPI-194 DIC-46
29841	С		Mon 76431 Liquid Herbicide	Solution	GPP-540
29868	С		Mon 76429 Liquid Herbicide	Solution	GPP-540
29290	С	Newagco Inc.	Mpower Glyphosate	Solution	GPI-356
25866	С		Nufarm Credit Liquid Herbicide	Solution	GPI-356
27950	С		Credit Plus Liquid Herbicide	Solution	GPI-360
29124	С		Credit 45 Herbicide	Solution	GPI-450
29125	С		Nufarm Credit 360 Liquid Herbicide	Solution	GPI-360
29470	С	Nufarm Agriculture Inc.	Nuglo Herbicide	Solution	GPI-450
29471	С	inc.	Nufarm Glyphosate 450 Herbicide	Solution	GPI-450
29479	С		Polaris	Solution	GPI-360
29480	С	C Racketeer		Solution	GPI-360
29888	С		Credit Xtreme Herbicide	Solution	GPO-540
30442	С	Rack Petroleum Ltd.	The Rack Glyphosate	Solution	GPI-360
28802	С		Cycle Herbicide	Solution	GPP-500
29308	С		Touchdown Pro Herbicide	Solution	GPM-360
29341	С	Samuela Carrela Inc	Halex GT Herbicide	Solution	GPP-250 AME-250 MER-25
29552	С	Syngenta Canada Inc.	Takkle Herbicide	Solution	GPI-140 DIC-70
29644	С		Flexstar Herbicide	Solution	GPM-315 FOF-79
30412	С		Flexstar GT Herbicide	Solution	GPM-271 FOF-67
29022	С	Teragro Inc	Weed-Master Glyphosate 41 Herbicide	Solution	GPS-356
29629	С	Viterra Inc.	Viterra Glyphosate	Solution	GPI-360
24359	C+R		Glyfos Soluble Concentrate Herbicide	Solution	GPI-360
26401	C+R	Cheminova Canada, Inc.	Forza Silvicultural Herbicide	Solution	GPI-360
28924	C+R	inc.	Glyfos Soluble Concentrate Herbicide II	Solution	GPI-360
26171	C+R		Vantage Plus Herbicide Solution	Solution	GPI-360
26172	C+R		Vantage Herbicide Solution	Solution	GPI-356
26884	C+R		Vantage Forestry Herbicide Solution	Solution	GPI-356
28840	C+R	Dow Agrosciences Canada Inc.	Vantage Plus Max II Herbicide Solution	Solution	GPX-480
29588	C+R	Canada me.	GF-772 Herbicide	Solution	GPI-360
29773	C+R		Depose Herbicide Solution	Solution	GPI-356
29774	C+R		Durango Herbicide Solution	Solution	GPX-480

Registration Number	Marketing Type <sup>2</sup>	Registrant Name	Product Name	Formulation Type	Guarantee <sup>3</sup> (Salt Form – g a.e./L)
30423	C+R		Prepass 480 Herbicide Solution	Solution	GPX-480
30516	C+R		Vantage Max Herbicide Solution	Solution	GPS-480
27988	C+R		Ipco Factor 540 Liquid Herbicide	Solution	GPP-540
29775	C+R	Interprovincial Cooperative Limited	Matrix Herbicide Solution	Solution	GPX-480
30319	C+R	1	Vector Herbicide Solution	Solution	GPX-480
30076	C+R	Loveland Products Canada Inc.	Mad Dog Plus	Solution	GPI-360
29219	C+R	Makhteshim Agan Of North America Inc.	Glyphogan Plus Liquid Herbicide	Solution	GPI-356
19899	C+R		Vision Silviculture Herbicide	Solution	GPI-356
25344	C+R		Roundup Transorb Liquid Herbicide	Solution	GPI-360
27487	C+R		Roundup Weathermax With Transorb 2 Technology Liquid Herbicide	Solution	GPP-540
28486	C+R		Roundup Ultra 2 Liquid Herbicide	Solution	GPP-540
28487	C+R		R/T 540 Liquid Herbicide	Solution	GPP-540
28608	C+R		Mon 79828 Liquid Herbicide	Solution	GPP-540
28609	C+R	Monsanto Canada Inc.	Mon 79791 Liquid Herbicide	Solution	GPP-540
29498	C+R		Start Up Herbicide	Solution	GPP-540
30104	C+R		Mon 76669	Solution	GPP-540
27736	C+R		Vision Max Silviculture Herbicide	Solution	GPP-540
27764	C+R		Roundup Ultra Liquid Herbicide	Solution	GPP-540
27946	C+R		Renegade HC Liquid Herbicide	Solution	GPP-540
28198	C+R		Roundup Transorb HC Liquid Herbicide	Solution	GPP-540
27192	C+R		Touchdown IQ Liquid Herbicide	Solution	GPM-360
28072	C+R	Syngenta Canada Inc.	Touchdown Total Herbicide	Solution	GPP-500
29201	C+R		Traxion Herbicide	Solution	GPP-500
29009	C+R	Teragro Inc	Weed-Master Glyphosate Forestry Herbicide	Solution	GPI-356
26609	D		Glyfos Herbicide 143 Concentrate	Solution	GPI-143
26610	D	Cheminova Canada, Inc.	Glyfos Herbicide 7 Ready-To-Use	Solution	GPI-7
26827	D		Glyfos Concentrate 356 Herbicide	Solution	GPI-356
27351	D	Dow Agrosciences	Glyphosate 18% Herbicide Solution Concentrate	Solution	GPI-143
27352	D	Canada Inc.	Glyphosate 0.96% Herbicide Ready-To-Use	Solution	GPI-7
22627	D		Roundup Concentrate Non-Selective Herbicide	Solution	GPI-143
22759	D		Roundup Super Concentrate Grass & Weed Control	Solution	GPI-356
22807	D		Roundup Ready To Use Non-Selective Herbicide With Fastact Foam	Solution	GPI-7
23786	D		Roundup Quik Stik Non-Selective Herbicide Tablets	Tablet	GPS-60
24299	D	M C L.I.	Roundup Ready-To-Use Grass & Weed Control With Fastact Foam	Solution	GPI-7
26263	D	Monsanto Canada Inc.	Roundup Ready-To-Use With Fastact Foam Pull'n Spray Non-Selective Herbicide	Solution	GPI-7
27460	D		Roundup Ready-To-Use Non-Selective Herbicide	Solution	GPI-7.2
27506	D		Roundup Ready-To-Use Pull'n Spray Non- Selective Herbicide	Solution	GPI-14.0
27507	D		Roundup Ready-To-Use Pull'n Spray Poison Ivy & Brush Control Non-Selective Herbicide	Solution	GPI-14.0
28974	D		Roundup Pump'N Go	Solution	GPI-7

Registration Number	Marketing Type <sup>2</sup>	Registrant Name	Product Name	Formulation Type	Guarantee <sup>3</sup> (Salt Form – g a.e./L)
29003	D		Roundup Ready-To-Use Poison Ivy & Brush Control Non-Selective Herbicide	Solution	GPI-14
29034	D		Roundup Ready-To-Use Poison Ivy & Brush Control With Quick Connect Sprayer	Solution	GPI-14
27013	D		Later's Grass & Weed Killer Ready To Use	Solution	GPI-7
27014	D		Later's Grass & Weed Killer Concentrate	Solution	GPI-143
27015	D	Sure-Gro IP Inc.	Later's Grass & Weed Killer Super Concentrate	Solution	GPI-356
29580	D		Later's Grass & Weed Killer Ready To Use EZ Spray	Solution	GPI-7
29307	D		Touchdown Ready-To-Use Herbicide	Solution	GPM-8.4
29309	D	Syngenta Canada Inc.	Touchdown Super Concentrate Herbicide	Solution	GPM-360
29310	D		Touchdown Diquat Quick-Kill Ready-To-Use Herbicide	Solution	GPM-8.3 DIQ-0.28
28464	D		Totalex Concentrate Brush, Grass & Weed Killer Home Gardener	Solution	GPI-143
28467	D		Totalex Concentrate Brush, Grass & Weed Killer Virterra	Solution	GPI-143
28469	D		Totalex Ready-To-Use Brush, Grass & Weed Killer Virterra	Solution	GPI-7
28470	D		Totalex Ready-To-Use Brush, Grass & Weed Killer Home Gardener	Solution	GPI-7
28471	D		Totalex Super Concentrate Brush, Grass & Weed Killer Home Gardener	Solution	GPI-356
28472	D	Teragro Inc	Totalex Super Concentrate Brush, Grass & Weed Killer Virterra	Solution	GPI-356
28574	D		Totalex Rtu Brush, Grass & Weed Killer With 1 Touch Power Sprayer Home	Solution	GPI-7.0
28575	D	Totalex Rtu Brush, Grass & Weed Killer With 1 Touch Power Sprayer		Solution	GPI-7.0
28576	D		Totalex Extra Strength Rtu Brush, Grass & Weed Killer With 1 Touch Power Sprayer Home Gardener	Solution	GPI-14
28577	D		Totalex Extra Strength Rtu Brush, Grass & Weed Killer With 1 Touch Power Sprayer Virterra	Solution	GPI-14
25600	M	Cheminova Canada,	Glyphosate Concentrate Herbicide	Solution	GPI-46.3
27497	M	Inc.	Glyfos 356 MUC	Solution	GPI-356
26449	M		Glyphosate 62% Solution Manufacturing Concentrate	Solution	GPI-46
27074	М		Vantage Herbicide Solution Manufacturing Concentrate	Solution	GPI-356
27075	М	Dow Agrosciences Canada Inc.	Vantage Plus Herbicide Solution Manufacturing Concentrate	Solution	GPI-360
28783	M		Gf-1667 Herbicide Manufacturing Concentrate	Solution	GPX-49
28963	M		Glyphosate 85% Manufacturing Concentrate	Solution	GPS-85
29267	M	Libertas Now Inc.	Knockout 62	Solution	GPI-46.0
21061	М		Mon 0139 Solution Herbicide Manufacturing Concentrate	Solution	GPI-46.0
26919	М		Mon 77945 Herbicide Manufacturing Concentrate Solution	Solution	GPI-46
27183	M		Mon 77973 Herbicide Manufacturing Concentrate	Solution	GPS-85
27485	M	Monsanto Canada Inc.	Mon 78623 Herbicide Manufacturing Concentrate	Solution	GPP-47.3
28603	М		Mon 79380 Herbicide Manufacturing Concentrate	Solution	GPP-540
28604	М		Mon 79582 Herbicide Manufacturing Concentrate	Solution	GPP-540
28605	M		Mon 79544 Herbicide Manufacturing	Solution	GPP-540

Registration Number	Marketing Type <sup>2</sup>	Registrant Name	Product Name	Formulation Type	Guarantee <sup>3</sup> (Salt Form – g a.e./L)
			Concentrate		
28625	М		Mon 78087 Herbicide Manufacturing Concentrate	Solution	GPI-356
29123	M	Nufarm Agriculture Inc.	Nufarm Glyphosate IPA Manufacturing Concentrate	Solution	GPI-46
27871	M	Syngenta Canada Inc.	Glyphosate 600 SL Manufacturing Concentrate	Solution	GPS-600
29719	M	Teragro Inc	Teragro Glyphosate Manufacturing Concentrate	Solution	GPI-46
29645	T	Agromarketing Co. Inc.	Nasa Glyphosate Technical	Solid	GPS-96.37
28321	T	Albaugh Inc.	Clearout Glyphosate Technical	Solid	GPS-96.7
24337	T		Glyphosate Technical	Solid	GPS-85.8
29143	T	Cheminova Canada,	Glyfos Soluble Concentrate Herbicide 2	Solid	GPS-97.9
29326	T	Inc.	Cheminova Glyphosate Technical II	Solid	GPS-95.7
29530	T		Cheminova Glyphosate Technical III	Solid	GPS-98.2
26450	T Dow Agrosciences Glyphosate Technical Herbicide		Solid	GPS-96.3	
28967	T	Canada Inc.	Technical Glyphosate Herbicide	Solid	GPS-96.2
29265	T	Libertas Now Inc.	Knockout Tech	Solid	GPS-98.1
29799	T	M. C. di	Mey Corp Glyphosate Technical	Solid	GPS-98.5
30099	T	Mey Corporation	Mgt Glyphosate Technical	Solid	GPS-96.4
19535	T	Monsanto Canada Inc.	Glyphosate Technical Grade	Solid	GPS-96.3
29381	T	Newagco Inc.	Newagco Glyphosate Technical	Solid	GPS-96.0
28857	T	Nufarm Agriculture Inc.	Nufarm Glyphosate Technical Acid	Solid	GPS-96.5
29980	Т	Sharda Worldwide Exports Pvt. Ltd./Sharda International Fze	Sharda Glyphosate Technical Herbicide	Solid	GPS-96.2
24344	T		Glyphosate Acid Wet Paste Herbicide	Paste	GPS-88.8
28983	T	Syngenta Canada Inc.	Technical Touchdown Herbicide	Solid	GPS-97.1
29540	T		Touchdown Technical Herbicide	Solid	GPS-99
28882	T	Teragro Inc	Glyphosate Technical Herbicide	Solid	GPS-97.5

<sup>&</sup>lt;sup>1</sup>GPS = glyphosate acid, GPI = glyphosate isopropylamine or ethnolamine salt, GPM = glyphosate mono-ammonium or diammonium salt, GPP = glyphosate potassium salt, GPX = glyphosate dimethylsulfonium salt, and GPO = GPI + GPP. Note that GPT (gltphosate trimethylsulfonium salt) has been voluntarily discontinued by the registrant Syngenta Canada Inc.

<sup>&</sup>lt;sup>2</sup>C = Commercial Class, C+R = Commercial and Restricted Class, D = Domestic Class, M = Manufacturing Concentrate, T = Technical grade active ingredient.

<sup>&</sup>lt;sup>3</sup> AME = s-metolachlor, DIC = dicamba, DIQ = diquat, DXB = 2,4-D (isomer specific), FOF = fomesafen, GLG = glufosinate ammonium and MER = mesotrione.

Α.		.11	
Αp	nan	MIV.	
$\neg$	ווטע	uin	

# Appendix IIa Registered Commercial Class Uses of Glyphosate in Canada as of 3 May 2012. Uses From Discontinued Products or Products With a Submission for Discontinuation are Excluded<sup>1</sup>

		Weeds and/or Application Methods and		m Application (kg a.e./ha)	Maximum Number of	Minimum Interval	
USCs <sup>2</sup>	Sites <sup>3</sup>	Harvest Management	Equipment <sup>4</sup>	Single	Cumulative Per Year <sup>5</sup>	Applications Per Year <sup>5</sup>	Between Applications (Days) <sup>5</sup>
13 14	Wheat Barley Oats	Weed control: Annual and perennial weeds Harvest management	Boom or boomless  Aerial – Prairie provinces only (including Peace River region of British Columbia) – Restricted use  Knapsack or high-volume equipment (hose and handguns, hand sprayer or other suitable nozzle arrangement)	4.320	9.542	4	[7]
13 14	Rye	Annual weeds and foxtail barley	Field sprayer  Aerial – Prairie provinces only (including Peace River region of British Columbia) – Restricted use	0.902	0.902	1	Not applicable
7 13 14	Soybeans	Weed control: Annual and perennial weeds Harvest management	Boom or boomless  Aerial – Prairie provinces only (including Peace River region of British Columbia) – Restricted use  Knapsack or high-volume equipment (hose and handguns, hand sprayer or other suitable nozzle arrangement)  Boom or boomless  Roller applicators  Wick or other wiper applicators	4.320	9.542	6	[7]
7 13 14	Soybeans (Glyphosate tolerant or Roundup Ready soybean varieties or Roundup Ready 2 Yield soybean varieties)	Weed control: Annual and perennial weeds Harvest management	Boom or boomless Aerial – Prairie provinces only (including Peace River region of British Columbia) – Restricted use	4.320	12.062	5	For in crop treatment, 14 for sequential application and the second application must be no later than flowering stage of soybean.

		Weeds and/or	Application Methods and		m Application (kg a.e./ha)	Maximum Number of	Minimum Interval
USCs <sup>2</sup>	Sites <sup>3</sup>	Harvest Management	Application Methods and Equipment <sup>4</sup>	Single	Cumulative Per Year <sup>5</sup>	Applications Per Year <sup>5</sup>	Between Applications (Days) <sup>5</sup>
7 13 14	Corn	Annual and perennial weeds	Boom or boomless  Aerial – Prairie provinces only (including Peace River region of British Columbia) – Restricted use	4.320	8.640	3	[7]
			Knapsack or high-volume equipment (hose and handguns, hand sprayer or other suitable nozzle arrangement)				
7 13 14	Corn (glyphosate tolerant)	Annual and perennial weeds	Boom or boomless  Aerial – Prairie provinces only (including Peace River region of British Columbia) – Restricted use	4.320	10.445	4	[7]
14	Corn – Sweet (Roundup Ready 2 Technology)	Annual and perennial weeds	Boom or boomless  Aerial – Prairie provinces only (including Peace River region of British Columbia) – Restricted use	4.320	10.438	4	[7]
7 13 14	Canola	Weed Control: Annual and perennial weeds Harvest management	Boom or boomless  Aerial – Prairie provinces only (including Peace River region of British Columbia) – Restricted use	4.320	9.542	3	[7]
7 13 14	Canola (glyphosate tolerant)	Weed Control: Annual and perennial weeds Harvest management	Boom or boomless  Aerial – Prairie provinces only (including Peace River region of British Columbia) – Restricted use	4.320	10.890	5	[7]
7	Canola – Roundup Ready Hybrid canola seed production	When pollination is complete or near completion	Boom sprayer	0.902	1.804	2 (sequential application)	At least 5 days
13 14	Peas	Weed Control: Annual and perennial weeds Harvest management	Boom or boomless  Aerial – Prairie provinces only (including Peace River region of British Columbia) – Restricted use	4.320	9.542	3	[7]
14	Dry beans	Weed Control: Annual and perennial weeds Harvest management	Boom or boomless  Aerial – Prairie provinces only (including Peace River region of British Columbia) – Restricted use  Knapsack or high-volume equipment (hose and handguns, hand sprayer or other suitable nozzle arrangement)  Roller applicators	4.320	9.542	6	[7]

		Sites <sup>3</sup> Weeds and/or Harvest Management	Application Methods and		m Application (kg a.e./ha)	Maximum Number of	Minimum Interval
USCs <sup>2</sup>	Sites <sup>3</sup>		Equipment <sup>4</sup>	Single	Cumulative Per Year <sup>5</sup>	Applications Per Year <sup>5</sup>	Between Applications (Days) <sup>5</sup>
7 13 14	Flax (including low linoleic acid varieties)	Weed control: Annual and perennial weeds Harvest management	Boom or boomless  Aerial – Prairie provinces only (including Peace River region of British Columbia) – Restricted use	4.320	9.542	3	[7]
14	Lentils	Weed control: Annual and perennial weeds Harvest management	Boom or boomless  Aerial – Prairie provinces only (including Peace River region of British Columbia) – Restricted use	4.320	9.542	3	[7]
13 14	Chickpeas Lupin (dried) Fava bean (dried)	Weed control: Annual and perennial weeds Harvest management	Boom or boomless  Aerial – Prairie provinces only (including Peace River region of British Columbia) – Restricted use	4.320	9.542	3	[7]
7 13 14	Mustard (yellow/white, brown, oriental)	Weed control: Annual and perennial weeds Harvest management	Boom or boomless  Aerial – Prairie provinces only (including Peace River region of British Columbia) – Restricted use	4.320	9.542	3	[7]
13	Pearl millet (pearl millet grain is to be harvested for use as animal feed only. Do not graze treated pearl millet forage or cut for hay.)	Weed control: Annual and perennial weeds Harvest management	Boom or boomless  Aerial – Prairie provinces only (including Peace River region of British Columbia) – Restricted use	4.320	9.542	3	[7]
14	Sorghum (grain) (not for use as a forage crop)	Weed control: Annual and perennial weeds Harvest management	Boom or boomless  Aerial – Prairie provinces only (including Peace River region of British Columbia) – Restricted use	4.320	9.542	3	[7]
7 13 14	Sugar beets	Annual and perennial weeds	Boom or boomless  Aerial – Prairie provinces only (including Peace River region of British Columbia) – Restricted use  Knapsack sprayers, hand held and high-volume equipment handguns or other suitable nozzle arrangement	4.320	12.600	3	[7]
7 13 14	Sugar beets (Roundup Ready only)	Emerged annual and perennial weeds	Boom or boomless  Aerial – Prairie provinces only (including Peace River region of British Columbia) – Restricted use	0.902	3.607	4	10

*** 2 2	au 1	Weeds and/or	Application Methods and	Data (lvg a		Maximum Application Rate (kg a.e./ha)  Maximum Number of	
USCs <sup>2</sup>	Sites <sup>3</sup>	Harvest Management	Equipment⁴	Single	Cumulative Per Year <sup>5</sup>	Applications Per Year <sup>5</sup>	Between Applications (Days) <sup>5</sup>
14	Asparagus	Annual and perennial weeds	Boom or boomless	4.320	12.600	3	[7]
14	Ginseng (North American) – new garden (BC only) Ginseng	Volunteer grain	Boom sprayer, shielded sprayer, hand-held guns	0.902	0.902	1	Not applicable
	(North American) – Existing/estab lished gardens			0.902	1.804	2	[7]
13	Forage grasses and legume including seed production	Weed control: Annual and perennial weeds Harvest management	Boom or boomless  Knapsack or high-volume equipment (hose and handguns, hand sprayer or other suitable nozzle arrangement)	4.320	10.440	4	[7]
13	Pacture	Annual and perennial vegetation	Boom or boomless  Mist blower  Hand-held high volume	4.320	8.640	2	[7]
13	Pasture	Most herbaceous weeds, woody brush and trees	equipment  Ground Restricted use Aerial Restricted use	4.320	0.040	2	[/]
14	Strawberry	Annual and perennial weeds	Boom or boomless  Knapsack or high-volume equipment (hose and handguns, hand sprayer or other suitable nozzle arrangement)	4.320	12.600	4	[7]
			Wiper Boom or boomless				
14	Blueberry (highbush)	Annual and perennial weeds	Shielded sprayer, hand held and high-volume orchards guns  Knapsack or high-volume equipment (hose and handguns, hand sprayer or other suitable nozzle arrangement)	4.320	12.600	3	[7]
14	Blueberry (lowbush)	Annual and perennial weeds Woody brush	Boom or boomless  Shielded sprayer, hand held and high-volume orchards guns  Knapsack or high-volume equipment (hose and handguns, hand sprayer or other suitable nozzle arrangement)	4.320	12.600	3	[7]
14	Cranberry	Annual and perennial weeds	Boom or boomless Wipers and wicks	4.320	12.600	2	[7]
13 (apples only)	Apples Apricot Cherry – (Sweet/Sour) Peaches	Annual and perennial weeds	Boom sprayer, shielded sprayer, hand held and high- volume orchards guns Rollers	4.320	12.600	3	[7]

USCs <sup>2</sup>	Sites <sup>3</sup>	Weeds and/or Harvest	Application Methods and		ım Application (kg a.e./ha)	Maximum Number of	Minimum Interval Between
oses	Sites	Management	Equipment <sup>4</sup>	Single	Cumulative Per Year <sup>5</sup>	Applications Per Year <sup>5</sup>	Applications (Days) <sup>5</sup>
14	Pears Plums		Wick or other wiper applicators				
14	Grapes	Annual and perennial weeds	Boom sprayer, shielded sprayer, hand held and high- volume orchards guns Rollers Wick or other wiper applicators	4.320	12.600	3	[7]
14	Filberts or Hazelnut	Annual weeds	Boom or boomless  Shielded sprayer, hand held and high-volume orchards guns	4.320	12.600	[3]	[7]
14	Walnut, Chestnut, Japanese heartnut	Annual and perennial weeds	Boom sprayer, shielded sprayer, hand held and high- volume orchards guns Wipers	4.320	12.600	Apply as a directed spray or as a wiper solution	[7]
4 27	Shelterbelts  Nursery stock  Woody ornamentals  Including forest tree nursery and Christmas tree plantations — Deciduous	Annual and perennial weeds	Boom or boomless Rollers Wick or other wiper applicators	4.320	8.640	4	[7]
4 27	Short rotation intensive culture (SRIC) poplar	Annual and perennial weeds	Boom or boomless  Shielded sprayers for post-directed spray solution	4.320	4.320	3	42
7 13 14	All other crops – Pre- seeding	Annual and perennial weeds	Boom or boomless  Aerial – Prairie provinces only (including Peace River region of British Columbia – Restricted use	4.320	4.320	1	Not applicable
7 13 14	Summer fallow	Annual and perennial weeds	Boom or boomless  Aerial – Prairie provinces only (including Peace River region of British Columbia) – Restricted use	4.320	4.320	1	Not applicable
4	Forest and Woodlands	Herbaceous weeds, woody brush and trees, Ericaceous species (for example, Kalmia spp sheep laurel, lamb kill)	Boom or Boomless  Mist blower  Aerial – Restricted use  Hand held and high-volume equipment  Roller application  Wick or other wiper applicators	4.320	9.000  This is derived from the label of PCP# 29308 (glyphosate at 360 g/L) in which the annual maximum rate is 25	[2]	[7]

		Weeds and/or	Application Methods and		ım Application (kg a.e./ha)	Maximum Number of	Minimum Interval
USCs <sup>2</sup>	Sites <sup>3</sup>	Harvest Management	Equipment <sup>4</sup>	Single	Cumulative Per Year <sup>5</sup>	Applications Ap	Between Applications (Days) <sup>5</sup>
16	Non-crop land and industrial uses	Annual and perennial weeds Woody brush and trees	Injection application  Diamondback Herbicide injection system (EZJECT) and equipment  Cut stump application  Boom or boomless  Hand held and high-volume application:  Aerial application: Restricted use  Mist blower  Rollers  Wick or other wiper applicators  Injection applications  Diamondback Herbicide injection system (EZJECT) and equipment  Low pressure equipment (for example, squirt bottle or similar device)	4.320	L/ha.  The calculated cumulative rate per year is 8.640 kg a.e./ha.	[3]	[7]
30	Turf grass (Prior to establishment or renovation)	Annual and perennial weeds	Boom or boomless  Mist blower  Hand-held high-volume application	4.320	9.000	2.	[7]

- 1. All uses are supported by the registrants. Information in [] is provided by the registrants.
- 2. USCs 1 to 14 belong to the use sector AGRICULTURE AND FORESTRY, USCs 15-23 belong to the use sector INDUSTRY and USCs 24-33 belong to the use sector SOCIETY.
- 3. Sites are either as stated on the product label or as interpreted by the PMRA so as to achieve consistency in naming. For agricultural cropland use, the labels state that all crops can be treated with glyphosate prior to planting. This "prior to planting use on all crops" is captured in two parts. (1) It is captured in the Site column corresponding to the crop which appears on the labels for other use claim(s). For example, wheat appears on the label for in-crop spot treatment as well as pre-harvest application; the "prior to planting use" is added under the Wheat site; (2) It is captured in the "All other crops" section of the site column corresponding to the crop which does not appear on the label (for example, vegetables). Post-harvest stubble use is dealt with similarly. Thus, all claimed uses for a specific site are presented together.
- 4. The Equipment column covers application equipment appearing on all product labels listing all possible application equipment for the specific site. All aerial applications are restricted uses and in bold text.
- 5. Cumulative rate per year, maximum number of applications per year and minimum interval between applications: This information is currently specified for use on fruit tree, berry and vine crops but is not clearly specified for other uses such as agricultural cropland and non-cropland. For agricultural cropland use, crops can, in theory, be treated with glyphosate at each of four windows: pre-planting, in-crop spot, pre-harvest and/or post-harvest. Typically, only one application at most is made at each application window. However, the product labels also state that a repeat treatment is required if heavy rainfall occurs immediately after application. In a growing season, it is possible to do sequential applications at some or all application windows, in other words: prior to planting + in-crop spot + pre-harvest + post-harvest stubble. For forestry and non-cropland use, the product labels state that repeat applications may be necessary to control late germinating weeds, regeneration from underground parts or seeds, and new growth or second flush of weeds germinating from the canopy closure. In addition, for wiper applications, the product labels state that best results may be obtained if two applications are made in opposite directions. The cumulative product rate per year is expressed to reflect the possible repeat application required if heavy rainfall occurs immediately after application. The cumulative a.i. rate per year, maximum number of applications per year and minimum interval between applications for a specific site are expressed to reflect all possible applications across the growing season, representing the worst case scenario

# Appendix IIb Registered Domestic Class Uses of Glyphosate in Canada as of 23 October 2012. Uses from Discontinued Products or Products with a Submission for Discontinuation are Excluded.<sup>1</sup>

USCs <sup>2</sup>	Sites <sup>3</sup>	Sites <sup>3</sup> Weeds			m Application e (g a.e./m²)	Maximum Number of	Minimum Interval Between											
USCS	Sites	weeds	Equipment	Single	Cumulative Per Year	Applications Per Year	Applications (Days) <sup>4</sup>											
16	Hard to mow areas, around buildings, foundations and fence posts, lawn trimming/ edging,	Most annual and perennial grasses and weeds such as quackgrass, chickweed.		0.700	1.400													
	patio, vacant lots, storage and recreational areas, driveways and along fence lines	ragweed, knotweed, poison ivy, Canada thistle, milkweed and bindweed	Ground	0.386	0.771													
27	Around trees/shrub/	Most annual and perennial grasses and weeds such as quackgrass, chickweed.	Do not use hose-end sprayers	0.700	1.400	[2]												
21	27 ornamentals	ragweed, knotweed, poison ivy, Canada thistle, milkweed and bindweed	For Ready to Use products - Pull'N Spray or 1 Touch	0.386	0.771	[2] Heavy rainfall immediately after application may wash the chemical off the foliage and repeat treatment may be required.	[7]											
14	Garden renovation	Most annual and perennial grasses and weeds such as quackgrass, chickweed, ragweed, knotweed, poison ivy, Canada thistle, milkweed and bindweed	Power Sprayer or	0.700	1.400													
27	27 Garden renovation		nozzle or with child resistant	0.386	0.771													
30			ragweed, knotweed, poison ivy, Canada thistle, milkweed Closus or EZ SPRA	ragweed, knotweed, poison ivy, Canada	ragweed, knotweed, poison ivy, Canada	ragweed, knotweed, poison ivy, Canada	ragweed, knotweed, poison ivy, Canada	ragweed, knotweed, poison ivy, Canada	ragweed, knotweed, poison ivy, Canada	ragweed, knotweed, poison ivy, Canada	ragweed, knotweed, poison ivy, Canada closure lock or EZ	0.700	1.400	Use a repeat application on				
30	Lawn renovation			Pump'N Go	0.386	0.771	any seedlings that regrow from seeds or as											
16	Brush control (for	Most brush such as poplar, alder, maple		0.700	1.400	new seedlings and vegetation emerge.												
10	domestic use)	and raspberry		0.386	0.771													
14	In flower beds and vegetable gardens																	
27	In large areas for garden plot preparation	Poison ivy and brush	Ready to Use  – Pull'N	0.355	0.710													
30	In large areas for lawn replacement	Most types of weeds and grasses	Spray	0.333	V./10													

1. All uses are supported by the registrants and the Glyphosate Task Force.

<sup>2.</sup> USCs 1 to 14 belong to the use sector AGRICULTURE AND FORESTRY, USCs 15-23 belong to the use sector INDUSTRY and USCs 24-33 belong to the use sector SOCIETY.

<sup>3.</sup> Sites are either as stated on the product label or as interpreted by the PMRA so as to achieve consistency in naming.

<sup>4.</sup> Information in [] is provided by the registrants.

Δn	nandıv	IIIn
Λþ	pendix	III

#### **Appendix III Toxicity Profile and Endpoints for Health Risk** Assessment

#### **Summary of Toxicology Studies for Glyphosate Acid** Table III.1A

**Note**: Effects noted below are known or assumed to occur in both sexes unless otherwise noted; in such cases, sex-specific effects are separated by semi-colons. Effects on organ weights are known or assumed to reflect changes in absolute weight and relative (to body weight) weight unless otherwise noted.

Study Type/ Animal/ PMRA #	Study Results
	Toxicokinetic Studies
Single Dose	<b>Absorption</b> : Peak blood radioactivity levels were reached within 1 <sup>st</sup> and 2 <sup>nd</sup> hours of oral
(Gavage or IV)	administration for the low and high-dose groups, respectively. The peak blood radioactivity level was about 0.20% of the administered dose (AD) for the low oral dose and about 0.70%
F344 Rat	of the AD for the high oral dose. The 10-fold increase in the oral dose resulted in a 35-fold increase in the peak blood concentrations. The blood radioactivity versus time plot fit a two-
PMRA#: 2391579	compartment model with a rapid distribution phase of 30 minutes and slower elimination phase of 13 hours. Blood radioactivity levels declined rapidly following an intravenous dose of 5.6 mg/kg such that within 6 hours of dosing, over 90% of radioactivity was recovered in the urine. Comparison of the pattern of elimination following i.v. and oral administration of <sup>14</sup> C glyphosate suggested that the compound was incompletely absorbed. <b>Distribution</b> : Most of the radioactivity levels in the tissues were recovered in the gastrointestinal (GI) tract (mostly in the small intestine) up to the 12-hour time point following single oral administration of the low and high doses. Radioactivity was also detected in the liver, kidneys, skin and blood, but in comparably small amounts to the small and large intestines (0.1-0.7% of AD in these tissues and at different time-points). The tissue radioactive residues decreased from 12% of total radioactivity to less than 1% within 24 hours. <b>Excretion</b> : Following oral administration of <sup>14</sup> C-glyphosate, elimination was similar in the low and high-dose groups although a higher percentage (58-74%) of radioactivity excreted through the feces and a lower portion (~ 35%) excreted through the urine. The fecal excretion peaked towards the end of the measurement (72-hour time point) for both dose groups. The urinary excretion of the radioactivity plateaued at 12 hours in the low-dose group and at 72 hours in the high-dose groups. Following the intravenous administration of a low dose (5.6 mg/kg) of <sup>14</sup> C-glyphosate, the elimination was rapid (90% excreted within 6 hours) and occurred
Single Dose (IP)	primarily through the urine.  Metabolism: The major radioactive excreted component was unchanged glyphosate.
Sprague-Dawley Rat	<b>Excretion</b> : feces (6-14%), urine (74-78%) after 5 days, negligible excretion via air. Tissue retention at 120 hrs was 1%.
PMRA#: 2391580	
Single Dose (Gavage)	Absorption: Rapidly absorbed  Metabolism: The major radioactive excreted component was unchanged glyphosate. 6.9 to 8.6% of AD in feces extracts corresponded to Aminomethylphosphonic acid (AMPA)  Expections in princ (14% in \$\frac{1}{2}\$, 25 40% in \$\frac{1}{2}\$) and feece (81% in \$\frac{1}{2}\$) of the 148 km and is in the context of
Wistar Rat PMRA#: 1184961	<b>Excretion</b> : in urine (14% in $\emptyset$ , 35-40% in $\mathbb{P}$ ) and feces (81% in $\emptyset$ ) after 48hrs, negligible excretion via air.

Single Dose (Gavage)  Distribution: Less than 0.19% in ♀ 1AD present in the GI tract after 72 hrs. Tissue concentrations were in bone, liver, and kidneys.  Mistar Rat  Distribution: About 90% excreted within 24 hrs of dosing. In urine (13% in ♂, 11% in ♀) and feces (60.3% in ♂, 11% in ♀) after 24 hours. In urine (13% in ♂, 11.3% in ♂, 11% in ♀) and feces (60.3% in ♂, 11% in ♀) and feces (80.3% in ♀) and feces (80.3% in ♂, 11% in ♀) and feces (80.3% in ♀) and feces	C4 d T a/	
Single Dose (Gavage)   Absorption: Incomplete (based on increased rapid fecal excretion)	Study Type/ Animal/ PMRA #	Study Results
Distribution: Autoradiograms showed greater intensity of the radioactivity in bones and kidneys (reducing to negligible amounts by 48 hrs in kidneys.)    Exerction: In urine (17.9% in ♂, 12.8% in ♥) and feces (59.3% in ♂, 80.3% in ♥) after 24 hours. In urine (34% in ♂, 12.5% in ♥) and feces (60.5% in ♂, 91.2% in ♥) after 48 hours. Radioactivity recovered in the expired air was negligible.    Single Dose (Gavage)		Absorption: Incomplete (based on increased rapid fecal excretion)
Wistar Rat   Kidneys (reducing to negligible amounts by 48 hrs in kidneys.)	(Gavage)	
Excretion: In urine (17.9% in ♂, 12.8% in ♀) and feces (59.3% in ♂, 80.3% in ♀) after 24 hours. In urine (34% in ♂, 12.5% in ♀) and feces (60.5% in ♂, 91.2% in ♀) after 48 hours. Radioactivity recovered in the expired air was negligible.  Single Dose (Gavage)  Wistar Rat  Mistar Rat  PMRA#: 1212027  Excretion: About 90% excreted within 24 hrs of dosing. In urine (13% in ♂, 11% in ♀) and feces (88.5% in ♂, 89% in ♀) after 72 hours  Single Dose (Gavage)  Distribution: Less than 0.12% of AD present in the GI tract after 72 hrs. Tissue concentrations accounted for 0.5% of AD. Highest concentrations were in bone, liver, kidneys and lungs.  Absorption: Incomplete (based on increased rapid fecal excretion)  Distribution: Less than 0.12% of AD present in the GI tract after 72 hrs. Tissue concentrations accounted for 0.5% of AD. Highest concentrations were in bone, liver, and kidneys.  PMRA#: 1212028  Excretion: About 90% excreted within 24 hrs of dosing. In urine (11% in ♂, 11% in ♀) and feces (87% in ♂, 91% in ♀) after 72 hours  Single Dose (Gavage)  Absorption: Based on excretion and tissue distribution, the extent of absorption of an oral dose of glyphosate did not exceed 21%.  Wistar Rat  Distribution: Tissue concentrations were not examined in this study.  Metabolism: Poor metabolism since the parent (unchanged) compound excreted in the urine.  Excretion: Unchanged glyphosate acid with < 1% AMPA in urine. Unchanged glyphosate acid in feces  1000 mg/kg bw in urine (16.0% in ♂, 16.7% in ♀) and feces (79.3% in ♂, 63.9% in ♀) 10 mg/kg bw: in urine (10.5% in ♂, 10.5% in ♀) and feces (79.3% in ♂, 63.9% in ♀) 10 mg/kg bw: in urine (10.5% in ♂, 10.5% in ♀) and feces (79.3% in ♂, 63.9% in ♀) 10 mg/kg bw: in urine (10.5% in ♂, 10.5% in ♀) and feces (79.3% in ♂, 63.9% in ♀) 10 mg/kg bw: in urine (16.27% in ♂, 10.5% in ♀) and feces (74.8% in ♀) and feces (52.9% in ♂, 72.1% in ♀)  Mistar Rat  Distribution: The residues in Carcass accounted for 2% of the dose in fasted animals. The residues in Gl tract were 0.23% in fasted and		
Single Dose (Gavage)   Distribution: Less than 0.19/0.17% in ♂/9 and feees (60.5% in ♂, 91.2% in ♀) after 48 hours. Radioactivity recovered in the expired air was negligible.    Wistar Rat	Wistar Rat	kidneys (reducing to negligible amounts by 48 hrs in kidneys.)
Single Dose (Gavage)   Distribution: Less than 0.19/0.17% in ♂/9 and feees (60.5% in ♂, 91.2% in ♀) after 48 hours. Radioactivity recovered in the expired air was negligible.    Wistar Rat	DMD A#: 1212026	Exerction: In uring (17.0% in $\frac{1}{2}$ . 12.8% in $\frac{1}{2}$ ) and faces (50.3% in $\frac{1}{2}$ .80.3% in $\frac{1}{2}$ ) after 24.
Radioactivity recovered in the expired air was negligible.   Absorption: Incomplete (based on increased rapid fecal excretion)   Distribution: Less than 0.19/0.17% in ♂/2 of AD present in the GI tract after 72 hrs. Tissue concentrations accounted for 0.5% of AD. Highest concentrations were in bone, liver, kidneys and lungs.    Excretion; About 90% excreted within 24 hrs of dosing. In urine (13% in ♂, 11% in ♀) and feces (88.5% in ♂, 89% in ♀) after 72 hours   Single Dose (Gavage)	1 WIKA#. 1212020	
Absorption: Incomplete (based on increased rapid fecal excretion)		
Wistar Rat Wistar Rat PMRA#: 1212027  Single Dose (Gavage)  Mistribution: Less than 0.19/0.17% in ♂/♀ of AD present in the GI tract after 72 hrs. Tissue concentrations accounted for 0.5% of AD. Highest concentrations were in bone, liver, kidneys and lungs.  Excretion: About 90% excreted within 24 hrs of dosing. In urine (13% in ♂, 11% in ♀) and feces (88.5% in ♂, 89% in ♀) after 72 hours  Aborption: Incomplete (based on increased rapid fecal excretion)  Distribution: Less than 0.12% of AD present in the GI tract after 72 hrs. Tissue concentrations accounted for 0.5% of AD. Highest concentrations were in bone, liver, and kidneys.  PMRA#: 1212028  Excretion: About 90% excreted within 24 hrs of dosing. In urine (11% in ♂, 11% in ♀) and feces (87% in ♂, 91% in ♀) after 72 hours  Absorption: Based on excretion and tissue distribution, the extent of absorption of an oral dose of glyphosate did not exceed 21%.  Wistar Rat  Distribution: Tissue concentrations were not examined in this study.  Metabolism: Poor metabolism since the parent (unchanged) compound excreted in the urine.  Excretion: Unchanged glyphosate acid with < 1% AMPA in urine. Unchanged glyphosate acid in feces  1000 mg/kg bw bile duct cannula dose: in urine (20.8% in ♂, 16.3% in ♀) and feces (39.1% in ♂, 3.0.5% in ♀), bile (0.06% in ♂ and ♀) after 48 hrs.  1000 mg/kg bw: in urine (16.0% in ♂, 16.7% in ♀) and feces (79.3% in ♂, 63.9% in ♀)  In mg/kg bw: in urine (12.7% in ♂, 10.5% in ♀) and feces (79.3% in ♂, 55.2% in ♀)  Absorption: higher in fasted vs. non-fasted animals based on urinary and fecal radioactivity levels  Wistar Rat  Distribution: The residues in carcass accounted for 2% of the dose in fasted and 0.5% in non-fasted animals. The residues in GI tract were 0.23% in fasted and 0.13% in non-fasted animals.  Excretion: in urine (fasted: 51%, non-fasted: 15%) and feces (fasted: 47%, non-fasted: 85%)  Distribution: The residues in ♂, 74.6% in ♀) and feces (fasted: 47%, non-fasted: 85%)  Distribution: In urine (88.3% in ♂, 74.6% in ♀) and feces (	Single Dose	
oncentrations accounted for 0.5% of AD. Highest concentrations were in bone, liver, kidneys and lungs.  Excretion; About 90% excreted within 24 hrs of dosing. In urine (13% in ♂, 11% in ♀) and feces (88.5% in ♂, 89% in ♀) after 72 hours  Single Dose (Gavage)  Distribution: Less than 0.12% of AD present in the GI tract after 72 hrs. Tissue concentrations accounted for 0.5% of AD. Highest concentrations were in bone, liver, and kidneys.  PMRA#: 1212028  Excretion; About 90% excreted within 24hrs of dosing. In urine (11% in ♂, 11% in ♀) and feces (87% in ♂, 91% in ♀) after 72 hours  Single Dose (Gavage)  Distribution: Tissue concentrations were not examined in this study.  PMRA#: 1212029  Metabolism: Poor metabolism since the parent (unchanged) compound excreted in the urine.  Excretion: Unchanged glyphosate acid with < 1% AMPA in urine. Unchanged glyphosate acid in feces  1000 mg/kg bw bile duct cannula dose: in urine (20.8% in ♂, 16.3% in ♀) and feces (39.1% in ♂, 30.5% in ♀), bile (0.06% in ♂ and ♀) after 48 hrs.  1000 mg/kg bw in urine (16.0% in ♂, 16.7% in ♀) and feces (79.3% in ♀) and feces (52.9% in ♂, 72.1% in ♀)  10 mg/kg bw: in urine (16.0% in ♂, 16.7% in ♀) and feces (74.8% in ♂, 63.9% in ♀)  10 mg/kg bw: in urine (12.7% in ♂, 10.5% in ♀) and feces (74.8% in ♂, 10.5% in ♀)  Single Dose (Gavage)  Wistar Rat  Distribution: The residues in carcass accounted for 2% of the dose in fasted and 0.5% in non-fasted animals. The residues in GI tract were 0.23% in fasted and 0.13% in non-fasted animals. The residues in GI tract were 0.23% in fasted and 0.13% in non-fasted animals. The residues in GI tract were 0.23% in fasted and 0.13% in non-fasted animals. The residues in GI tract were 0.23% in fasted and 0.13% in non-fasted animals. The residues in GI tract were 0.23% in fasted and 0.13% in non-fasted animals. The residues in GI tract were 0.23% in fasted and 0.13% in non-fasted animals. The residues in GI tract were 0.23% in fasted and 0.13% in non-fasted animals. The residues in GI tract were 0.23% in fasted	_	
and lungs.  Excretion; About 90% excreted within 24 hrs of dosing. In urine (13% in ♂, 11% in ♀) and feces (88.5% in ♂, 89% in ♀) after 72 hours  Single Dose (Gavage)  Wistar Rat  PMRA#: 1212028  Excretion; About 90% excreted within 24 hrs of dosing. In urine (11% in ♂, 11% in ♀) and feces (88.5% in ♂, 99% in ♀) after 72 hours  Single Dose (Gavage)  PMRA#: 1212028  Excretion; About 90% excreted within 24hrs of dosing. In urine (11% in ♂, 11% in ♀) and feces (87% in ♂, 91% in ♀) after 72 hours  Single Dose (Gavage)  Absorption: Based on excretion and tissue distribution, the extent of absorption of an oral dose of glyphosate did not exceed 21%.  Wistar Rat  Distribution: Tissue concentrations were not examined in this study.  Metabolism: Poor metabolism since the parent (unchanged) compound excreted in the urine.  Excretion: Unchanged glyphosate acid with < 1% AMPA in urine. Unchanged glyphosate acid in feces  1000 mg/kg bw bile duct cannula dose: in urine (20.8% in ♂, 16.3% in ♀) and feces (39.1% in ♂, 30.5% in ♀), bile (0.06% in ♂ and ♀) after 48 hrs. 1000 mg/kg bw in urine (16.0% in ♂ and ♀) after 48 hrs. 1000 mg/kg bw in urine (16.0% in ♂, 16.7% in ♀) and feces (79.3% in ♂, 63.9% in ♀) 10 mg/kg bw in urine (16.0% in ♂, 10.5% in ♀) and feces (79.3% in ♂, 63.9% in ♀) 10 mg/kg bw in urine (12.7% in ♂, 10.5% in ♀) and feces (74.8% in ♂, 55.2% in ♀)  Single Dose (Gavage)  Wistar Rat  Distribution: The residues in carcass accounted for 2% of the dose in fasted and 0.5% in non-fasted animals. The residues in GI tract were 0.23% in fasted and 0.13% in non-fasted animals.  Excretion: in urine (fasted: 51%, non-fasted: 15%) and feces (fasted: 47%, non-fasted: 85%)  Distribution: Around 3% of radioactivity was recovered in all tissues that included in decreased order of concentration: bone, spleen, kidneys, lungs, liver, GI tract and salivary glands.  PMRA#: 1212032  Excretion: in urine (88.3% in ♂, 74.6% in ♀) and feces (5.1% in ♂, 14.2% in ♀) after 72 hours  Absorption: Incomplete (based on increased rapid fecal exc		
Excretion: About 90% excreted within 24 hrs of dosing. In urine (13% in ♂, 11% in ♀) and feces (88.5% in ♂, 89% in ♀) after 72 hours  Single Dose (Gavage)  Wistar Rat  Distribution: Less than 0.12% of AD present in the GI tract after 72 hrs. Tissue concentrations accounted for 0.5% of AD. Highest concentrations were in bone, liver, and kidneys.  Excretion: About 90% excreted within 24hrs of dosing. In urine (11% in ♂, 11% in ♀) and feces (87% in ♂, 91% in ♀) after 72 hours  Single Dose (Gavage)  Wistar Rat  Distribution: Tissue concentrations were not examined in this study.  Metabolism: Poor metabolism since the parent (unchanged) compound excreted in the urine.  Excretion: Unchanged glyphosate acid with < 1% AMPA in urine. Unchanged glyphosate acid in feces  1000 mg/kg bw bile duct cannula dose: in urine (20.8% in ♂, 16.3% in ♀) and feces (39.1% in ♂, 30.5% in ♀), bile (0.06% in ♂ and ♀) after 48 hrs. 1000 mg/kg bw: in urine (16.0% in ♂, 16.7% in ♀) and feces (79.3% in ♂, 63.9% in ♀) 10 mg/kg bw: in urine (16.0% in ♂, 10.5% in ♀) and feces (79.3% in ♂, 63.9% in ♀) 10 mg/kg bw: in urine (16.0% in ♂, 10.5% in ♀) and feces (74.8% in ♂, 55.2% in ♀)  Ningle Dose (Gavage)  Wistar Rat  Distribution: The residues in carcass accounted for 2% of the dose in fasted and 0.5% in non-fasted animals. The residues in GI tract were 0.23% in fasted and 0.13% in non-fasted animals. The residues in GI tract were 0.23% in fasted and 0.13% in non-fasted animals. The residues in GI tract were 0.23% in fasted and 0.13% in non-fasted animals. The residues in GI tract were 0.23% in fasted and 0.13% in non-fasted animals. The residues in GI tract were 0.23% in fasted and 0.13% in non-fasted animals. The residues in GI tract were 0.23% in fasted and 0.13% in non-fasted animals. The residues in GI tract were 0.23% in fasted and 0.13% in non-fasted animals. The residues in GI tract were 0.23% in fasted and 0.13% in non-fasted animals. The residues in GI tract were 0.23% in fasted and 0.13% in non-fasted animals. The residues in GI tract	Wistar Rat	
Excretion: About 90% excreted within 24 hrs of dosing. In urine (13% in ♂, 11% in ♀) and feces (88.5% in ♂, 89% in ♀) after 72 hours   Single Dose (Gavage)   Distribution: Less than 0.12% of AD present in the GI tract after 72 hrs. Tissue concentrations accounted for 0.5% of AD. Highest concentrations were in bone, liver, and kidneys.    PMRA#: 1212028   Excretion: About 90% excreted within 24hrs of dosing. In urine (11% in ♂, 11% in ♀) and feces (87% in ♂, 91% in ♀) after 72 hours   Single Dose (Gavage)   Absorption: Based on excretion and tissue distribution, the extent of absorption of an oral dose of glyphosate did not exceed 21%.    Wistar Rat   Distribution: Tissue concentrations were not examined in this study.    Metabolism: Poor metabolism since the parent (unchanged) compound excreted in the urine.   Excretion: Unchanged glyphosate acid with < 1% AMPA in urine. Unchanged glyphosate acid in feces	DMD A #. 1212027	and lungs.
feces (88.5% in ♂, 89% in ♀) after 72 hours	PMIKA#: 1212027	Everation: About 90% everated within 24 hrs of dosing In uring (13% in 3 11% in 3) and
Absorption: Incomplete (based on increased rapid fecal excretion)   Distribution: Less than 0.12% of AD present in the GI tract after 72 hrs. Tissue concentrations accounted for 0.5% of AD. Highest concentrations were in bone, liver, and kidneys.    PMRA#: 1212028		
Distribution: Less than 0.12% of AD present in the GI tract after 72 hrs. Tissue concentrations accounted for 0.5% of AD. Highest concentrations were in bone, liver, and kidneys.    PMRA#: 1212028	Single Dose	
wistar Rat    Counted for 0.5% of AD. Highest concentrations were in bone, liver, and kidneys.   PMRA#: 1212028   Excretion; About 90% excreted within 24hrs of dosing. In urine (11% in ♂, 11% in ♀) and feces (87% in ♂, 91% in ♀) after 72 hours   Single Dose (Gavage)   Absorption: Based on excretion and tissue distribution, the extent of absorption of an oral dose of glyphosate did not exceed 21%.   Wistar Rat   Distribution: Tissue concentrations were not examined in this study.   PMRA#: 1212029   Metabolism: Poor metabolism since the parent (unchanged) compound excreted in the urine.   Excretion: Unchanged glyphosate acid with < 1% AMPA in urine. Unchanged glyphosate acid in feces   1000 mg/kg bw bile duct cannula dose: in urine (20.8% in ♂, 16.3% in ♀) and feces (39.1% in ♂, 30.5% in ♀), bile (0.06% in ♂ and ♀) after 48 hrs.   1000 mg/kg bw: in urine (16.0% in ♂, 16.7% in ♀) and feces (79.3% in ♂, 63.9% in ♀) 10 mg/kg bw: in urine (16.0% in ♂, 16.7% in ♀) and feces (79.3% in ♂, 63.9% in ♀) 10 mg/kg bw: in urine (12.7% in ♂, 10.5% in ♀) and feces (74.8% in ♂, 55.2% in ♀)   10 mg/kg bw: in urine (12.7% in ♂, 10.5% in ♀) and feces (74.8% in ♂, 55.2% in ♀)   10 mg/kg bw: in urine (12.7% in ♂, 10.5% in ♀) and feces (74.8% in ♂, 55.2% in ♀)   10 mg/kg bw: in urine (16.2% in ♂, 10.5% in ♀) and feces (74.8% in ♂, 55.2% in ♀)   10 mg/kg bw: in urine (16.2% in ♂, 10.5% in ♀) and feces (74.8% in ♂, 55.2% in ♀)   10 mg/kg bw: in urine (16.2% in ♂, 10.5% in ♀) and feces (74.8% in ♂, 55.2% in ♀)   10 mg/kg bw: in urine (16.2% in ♂, 10.5% in ♀) and feces (74.8% in ♂, 55.2% in ♀)   10 mg/kg bw: in urine (16.2% in ♂, 10.5% in ♀) and feces (74.8% in ♂, 55.2% in ♀)   10 mg/kg bw: in urine (16.2% in ♂, 10.5% in ♀) and feces (74.8% in ♂, 55.2% in ♀)   10 mg/kg bw: in urine (16.2% in ♂, 10.5% in ♀)   10 mg/kg bw: in urine (16.2% in ♂, 10.5% in ♀)   10 mg/kg bw: in urine (16.2% in ♂, 10.5% in ♀)   10 mg/kg bw: in urine (16.2% in ♂, 10.5% in ♀)   10 mg/kg bw: in urine (16.2% in ♂, 10.5% in ♀)   10 mg/kg bw: in urine (16.2% in ♂, 10		
Excretion: About 90% excreted within 24hrs of dosing. In urine (11% in ♂, 11% in ♀) and feces (87% in ♂, 91% in ♀) after 72 hours  Single Dose (Gavage)  Absorption: Based on excretion and tissue distribution, the extent of absorption of an oral dose of glyphosate did not exceed 21%.  Wistar Rat  Distribution: Tissue concentrations were not examined in this study.  Metabolism: Poor metabolism since the parent (unchanged) compound excreted in the urine.  Excretion: Unchanged glyphosate acid with < 1% AMPA in urine. Unchanged glyphosate acid in feces  1000 mg/kg bw bile duct cannula dose: in urine (20.8% in ♂, 16.3% in ♀) and feces (39.1% in ♂, 30.5% in ♀), bile (0.06% in ♂ and ♀) after 48 hrs.  1000 mg/kg bw: in urine (16.0% in ♂, 16.7% in ♀) and feces (79.3% in ♂, 63.9% in ♀) 10 mg/kg bw: in urine (16.0% in ♂, 16.7% in ♀) and feces (79.3% in ♀) and feces (52.9% in ♂, 72.1% in ♀)  Single Dose (Gavage)  Wistar Rat  Distribution: The residues in carcass accounted for 2% of the dose in fasted and 0.5% in nonfasted animals. The residues in GI tract were 0.23% in fasted and 0.13% in non-fasted animals. The residues in GI tract were 0.23% in fasted and 0.13% in non-fasted animals.  Excretion: in urine (fasted: 51%, non-fasted: 15%) and feces (fasted: 47%, non-fasted: 85%)  Distribution: Around 3% of radioactivity was recovered in all tissues that included in decreased order of concentration: bone, spleen, kidneys, lungs, liver, GI tract and salivary glands.  Excretion: in urine (88.3% in ♂, 74.6% in ♀) and feces (5.1% in ♂, 14.2% in ♀) after 72 hours  Single Dose (Gavage)  Absorption: Incomplete (based on increased rapid fecal excretion)		1
Single Dose (Gavage)  Absorption: Based on excretion and tissue distribution, the extent of absorption of an oral dose of glyphosate did not exceed 21%.  Wistar Rat  Distribution: Tissue concentrations were not examined in this study.  Metabolism: Poor metabolism since the parent (unchanged) compound excreted in the urine.  Excretion: Unchanged glyphosate acid with < 1% AMPA in urine. Unchanged glyphosate acid in feces  1000 mg/kg bw bile duct cannula dose: in urine (20.8% in ♂, 16.3% in ♀) and feces (39.1% in ♂, 30.5% in ♀), bile (0.06% in ♂ and ♀) after 48 hrs.  1000 mg/kg bw: in urine (16.0% in ♂, 16.7% in ♀) and feces (79.3% in ♂, 39.9% in ♀)  10 mg/kg bw: in urine (16.0% in ♂, 16.5% in ♀) and feces (79.3% in ♂, 30.5% in ♀)  Single Dose (Gavage)  Absorption: higher in fasted vs. non-fasted animals based on urinary and fecal radioactivity levels  Distribution: The residues in carcass accounted for 2% of the dose in fasted and 0.5% in non-fasted animals. The residues in GI tract were 0.23% in fasted and 0.13% in non-fasted animals.  Excretion: in urine (fasted: 51%, non-fasted: 15%) and feces (fasted: 47%, non-fasted: 85%)  Distribution: Around 3% of radioactivity was recovered in all tissues that included in decreased order of concentration: bone, spleen, kidneys, lungs, liver, GI tract and salivary glands.  Excretion: in urine (88.3% in ♂, 74.6% in ♀) and feces (5.1% in ♂, 14.2% in ♀) after 72 hours  Single Dose (Gavage)  Absorption: Incomplete (based on increased rapid fecal excretion)	Wistar Rat	accounted for 0.5% of AD. Highest concentrations were in bone, liver, and kidneys.
Single Dose (Gavage)  Absorption: Based on excretion and tissue distribution, the extent of absorption of an oral dose of glyphosate did not exceed 21%.  Wistar Rat  Distribution: Tissue concentrations were not examined in this study.  Metabolism: Poor metabolism since the parent (unchanged) compound excreted in the urine.  Excretion: Unchanged glyphosate acid with < 1% AMPA in urine. Unchanged glyphosate acid in feces  1000 mg/kg bw bile duct cannula dose: in urine (20.8% in ♂, 16.3% in ♀) and feces (39.1% in ♂, 30.5% in ♀), bile (0.06% in ♂ and ♀) after 48 hrs.  1000 mg/kg bw: in urine (16.0% in ♂, 16.7% in ♀) and feces (79.3% in ♂, 39.9% in ♀)  10 mg/kg bw: in urine (16.0% in ♂, 16.5% in ♀) and feces (79.3% in ♂, 30.5% in ♀)  Single Dose (Gavage)  Absorption: higher in fasted vs. non-fasted animals based on urinary and fecal radioactivity levels  Distribution: The residues in carcass accounted for 2% of the dose in fasted and 0.5% in non-fasted animals. The residues in GI tract were 0.23% in fasted and 0.13% in non-fasted animals.  Excretion: in urine (fasted: 51%, non-fasted: 15%) and feces (fasted: 47%, non-fasted: 85%)  Distribution: Around 3% of radioactivity was recovered in all tissues that included in decreased order of concentration: bone, spleen, kidneys, lungs, liver, GI tract and salivary glands.  Excretion: in urine (88.3% in ♂, 74.6% in ♀) and feces (5.1% in ♂, 14.2% in ♀) after 72 hours  Single Dose (Gavage)  Absorption: Incomplete (based on increased rapid fecal excretion)	DMD A #. 1212020	Enanction, About 000/ accorded within 24har of designs. In unique (110/ in 1/2 110/ in 0) and
Single Dose (Gavage)       Absorption: Based on excretion and tissue distribution, the extent of absorption of an oral dose of glyphosate did not exceed 21%.         Wistar Rat       Distribution: Tissue concentrations were not examined in this study.         PMRA#: 1212029       Metabolism: Poor metabolism since the parent (unchanged) compound excreted in the urine.         Excretion: Unchanged glyphosate acid with < 1% AMPA in urine. Unchanged glyphosate acid in feces       1000 mg/kg bw bile duct cannula dose: in urine (20.8% in ♂, 16.3% in ♀) and feces (39.1% in ♂, 30.5% in ♀), bile (0.06% in ♂ and ♀) after 48 hrs.         1000 mg/kg bw in urine (16.0% in ♂ and ♀) after 48 hrs.       1000 mg/kg bw after 14 unlabelled doses: in urine (10.5% in ♂, 10.5% in ♀) and feces (52.9% in ♂, 72.1% in ♀)         Single Dose (Gavage)       Absorption: higher in fasted vs. non-fasted animals based on urinary and fecal radioactivity levels         Bistribution: The residues in carcass accounted for 2% of the dose in fasted and 0.5% in non-fasted animals. The residues in Gl tract were 0.23% in fasted and 0.13% in non-fasted animals.         PMRA#: 1212031       Excretion: in urine (fasted: 51%, non-fasted: 15%) and feces (fasted: 47%, non-fasted: 85%)         Single Dose (IV)       Distribution: Around 3% of radioactivity was recovered in all tissues that included in decreased order of concentration: bone, spleen, kidneys, lungs, liver, Gl tract and salivary glands.         PMRA#: 1212032       Excretion: in urine (88.3% in ♂, 74.6% in ♀) and feces (5.1% in ♂, 14.2% in ♀) after 72 hours         Single Dose (Gavage)       Absorption: Incomplete (base	PWIKA#. 1212028	
(Gavage)       of glyphosate did not exceed 21%.         Wistar Rat       Distribution: Tissue concentrations were not examined in this study.         PMRA#: 1212029       Metabolism: Poor metabolism since the parent (unchanged) compound excreted in the urine.         Excretion: Unchanged glyphosate acid with < 1% AMPA in urine. Unchanged glyphosate acid in feces         1000 mg/kg bw bile duct cannula dose: in urine (20.8% in ♂, 16.3% in ♀) and feces (39.1% in ♂, 30.5% in ♀), bile (0.06% in ♂ and ♀) after 48 hrs.         1000 mg/kg bw: in urine (16.0% in ♂ and ♀) after 48 hrs.         1000 mg/kg bw: in urine (16.0% in ♂ and ♀) after 48 hrs.         1000 mg/kg bw: in urine (16.0% in ♂ and ♀) after 48 hrs.         1000 mg/kg bw: in urine (16.0% in ♂ and ♀) and feces (79.3% in ♂, 63.9% in ♀)         10 mg/kg bw: in urine (12.7% in ♂, 10.5% in ♀) and feces (74.8% in ♂, 55.2% in ♀)         Single Dose (Gavage)       Absorption: higher in fasted vs. non-fasted animals based on urinary and fecal radioactivity levels         Wistar Rat       Distribution: The residues in carcass accounted for 2% of the dose in fasted and 0.5% in non-fasted animals. The residues in GI tract were 0.23% in fasted and 0.13% in non-fasted animals.         PMRA#: 1212031       Excretion: in urine (fasted: 51%, non-fasted: 15%) and feces (fasted: 47%, non-fasted: 85%)         Single Dose (IV)       Distribution: Around 3% of radioactivity was recovered in all tissues that included in decreased order of concentration: bone, spleen, kidneys, lungs, liver, GI tract and salivary glands. <th< td=""><td>Single Dose</td><td></td></th<>	Single Dose	
Mistar Rat  PMRA#: 1212029  Metabolism: Poor metabolism since the parent (unchanged) compound excreted in the urine.  Excretion: Unchanged glyphosate acid with < 1% AMPA in urine. Unchanged glyphosate acid in feces  1000 mg/kg bw bile duct cannula dose: in urine (20.8% in ♂, 16.3% in ♀) and feces (39.1% in ♂, 30.5% in ♀), bile (0.06% in ♂ and ♀) after 48 hrs.  1000 mg/kg bw: in urine (16.0% in ♂, 16.7% in ♀) and feces (79.3% in ♂, 63.9% in ♀)  10 mg/kg bw after 14 unlabelled doses: in urine (10.5% in ♂, 10.5% in ♀) and feces (52.9% in ♂, 72.1% in ♀)  10 mg/kg bw: in urine (12.7% in ♂, 10.5% in ♀) and feces (74.8% in ♂, 55.2% in ♀)  Single Dose (Gavage)  Wistar Rat  Distribution: The residues in carcass accounted for 2% of the dose in fasted and 0.5% in non-fasted animals. The residues in GI tract were 0.23% in fasted and 0.13% in non-fasted animals.  PMRA#: 1212031  Excretion: in urine (fasted: 51%, non-fasted: 15%) and feces (fasted: 47%, non-fasted: 85%)  Single Dose (IV)  Distribution: Around 3% of radioactivity was recovered in all tissues that included in decreased order of concentration: bone, spleen, kidneys, lungs, liver, GI tract and salivary glands.  PMRA#: 1212032  Excretion: in urine (88.3% in ♂, 74.6% in ♀) and feces (5.1% in ♂, 14.2% in ♀) after 72 hours  Single Dose (Gavage)  Absorption: Incomplete (based on increased rapid fecal excretion)		
Metabolism: Poor metabolism since the parent (unchanged) compound excreted in the urine.  Excretion: Unchanged glyphosate acid with < 1% AMPA in urine. Unchanged glyphosate acid in feces  1000 mg/kg bw bile duct cannula dose: in urine (20.8% in ♂, 16.3% in ♀) and feces (39.1% in ♂, 30.5% in ♀), bile (0.06% in ♂ and ♀) after 48 hrs. 1000 mg/kg bw in urine (16.0% in ♂, 16.7% in ♀) and feces (79.3% in ♂, 63.9% in ♀) 10 mg/kg bw after 14 unlabelled doses: in urine (10.5% in ♂, 10.5% in ♀) and feces (52.9% in ♂, 72.1% in ♀) 10 mg/kg bw: in urine (12.7% in ♂, 10.5% in ♀) and feces (74.8% in ♂, 55.2% in ♀)  Single Dose (Gavage)  Wistar Rat  Distribution: The residues in carcass accounted for 2% of the dose in fasted and 0.5% in non-fasted animals. The residues in GI tract were 0.23% in fasted and 0.13% in non-fasted animals.  Excretion: in urine (fasted: 51%, non-fasted: 15%) and feces (fasted: 47%, non-fasted: 85%)  Single Dose (IV)  Distribution: Around 3% of radioactivity was recovered in all tissues that included in decreased order of concentration: bone, spleen, kidneys, lungs, liver, GI tract and salivary glands.  Excretion: in urine (88.3% in ♂, 74.6% in ♀) and feces (5.1% in ♂, 14.2% in ♀) after 72 hours  Single Dose (Gavage)  Absorption: Incomplete (based on increased rapid fecal excretion)		
Excretion: Unchanged glyphosate acid with < 1% AMPA in urine. Unchanged glyphosate acid in feces  1000 mg/kg bw bile duct cannula dose: in urine (20.8% in ♂, 16.3% in ♀) and feces (39.1% in ♂, 30.5% in ♀), bile (0.06% in ♂ and ♀) after 48 hrs.  1000 mg/kg bw: in urine (16.0% in ♂, 16.7% in ♀) and feces (79.3% in ♂, 63.9% in ♀)  10 mg/kg bw after 14 unlabelled doses: in urine (10.5% in ♂, 10.5% in ♀) and feces (52.9% in ♂, 72.1% in ♀)  10 mg/kg bw: in urine (12.7% in ♂, 10.5% in ♀) and feces (74.8% in ♂, 55.2% in ♀)  Single Dose (Gavage)  Wistar Rat  Distribution: The residues in carcass accounted for 2% of the dose in fasted and 0.5% in non-fasted animals. The residues in GI tract were 0.23% in fasted and 0.13% in non-fasted animals.  Excretion: in urine (fasted: 51%, non-fasted: 15%) and feces (fasted: 47%, non-fasted: 85%)  Single Dose (IV)  Distribution: Around 3% of radioactivity was recovered in all tissues that included in decreased order of concentration: bone, spleen, kidneys, lungs, liver, GI tract and salivary glands.  PMRA#: 1212032  Excretion: in urine (88.3% in ♂, 74.6% in ♀) and feces (5.1% in ♂, 14.2% in ♀) after 72 hours  Single Dose (Gavage)  Absorption: Incomplete (based on increased rapid fecal excretion)	Wistar Rat	<b>Distribution</b> : Tissue concentrations were not examined in this study.
Excretion: Unchanged glyphosate acid with < 1% AMPA in urine. Unchanged glyphosate acid in feces  1000 mg/kg bw bile duct cannula dose: in urine (20.8% in ♂, 16.3% in ♀) and feces (39.1% in ♂, 30.5% in ♀), bile (0.06% in ♂ and ♀) after 48 hrs.  1000 mg/kg bw: in urine (16.0% in ♂, 16.7% in ♀) and feces (79.3% in ♂, 63.9% in ♀)  10 mg/kg bw after 14 unlabelled doses: in urine (10.5% in ♂, 10.5% in ♀) and feces (52.9% in ♂, 72.1% in ♀)  10 mg/kg bw: in urine (12.7% in ♂, 10.5% in ♀) and feces (74.8% in ♂, 55.2% in ♀)  Single Dose (Gavage)  Wistar Rat  Distribution: The residues in carcass accounted for 2% of the dose in fasted and 0.5% in non-fasted animals. The residues in GI tract were 0.23% in fasted and 0.13% in non-fasted animals.  Excretion: in urine (fasted: 51%, non-fasted: 15%) and feces (fasted: 47%, non-fasted: 85%)  Single Dose (IV)  Distribution: Around 3% of radioactivity was recovered in all tissues that included in decreased order of concentration: bone, spleen, kidneys, lungs, liver, GI tract and salivary glands.  PMRA#: 1212032  Excretion: in urine (88.3% in ♂, 74.6% in ♀) and feces (5.1% in ♂, 14.2% in ♀) after 72 hours  Single Dose (Gavage)  Absorption: Incomplete (based on increased rapid fecal excretion)	PMR A#: 1212029	Metabolism: Poor metabolism since the parent (unchanged) compound excreted in the urine
in feces  1000 mg/kg bw bile duct cannula dose: in urine (20.8% in ♂, 16.3% in ♀) and feces (39.1% in ♂, 30.5% in ♀), bile (0.06% in ♂ and ♀) after 48 hrs. 1000 mg/kg bw: in urine (16.0% in ♂, 16.7% in ♀) and feces (79.3% in ♂, 63.9% in ♀) 10 mg/kg bw after 14 unlabelled doses: in urine (10.5% in ♂, 10.5% in ♀) and feces (52.9% in ♂, 72.1% in ♀) 10 mg/kg bw: in urine (12.7% in ♂, 10.5% in ♀) and feces (74.8% in ♂, 55.2% in ♀)  Single Dose (Gavage)  Wistar Rat  Distribution: The residues in carcass accounted for 2% of the dose in fasted and 0.5% in non-fasted animals. The residues in GI tract were 0.23% in fasted and 0.13% in non-fasted animals.  Excretion: in urine (fasted: 51%, non-fasted: 15%) and feces (fasted: 47%, non-fasted: 85%)  Single Dose (IV)  Distribution: Around 3% of radioactivity was recovered in all tissues that included in decreased order of concentration: bone, spleen, kidneys, lungs, liver, GI tract and salivary glands.  Excretion: in urine (88.3% in ♂, 74.6% in ♀) and feces (5.1% in ♂, 14.2% in ♀) after 72 hours  Single Dose (Gavage)  Absorption: Incomplete (based on increased rapid fecal excretion)	1 WIKA#. 121202)	Metabolism. Foor inclusionism since the parent (unchanged) compound exercice in the urine.
in feces  1000 mg/kg bw bile duct cannula dose: in urine (20.8% in ♂, 16.3% in ♀) and feces (39.1% in ♂, 30.5% in ♀), bile (0.06% in ♂ and ♀) after 48 hrs. 1000 mg/kg bw: in urine (16.0% in ♂, 16.7% in ♀) and feces (79.3% in ♂, 63.9% in ♀) 10 mg/kg bw after 14 unlabelled doses: in urine (10.5% in ♂, 10.5% in ♀) and feces (52.9% in ♂, 72.1% in ♀) 10 mg/kg bw: in urine (12.7% in ♂, 10.5% in ♀) and feces (74.8% in ♂, 55.2% in ♀)  Single Dose (Gavage)  Wistar Rat  Distribution: The residues in carcass accounted for 2% of the dose in fasted and 0.5% in non-fasted animals. The residues in GI tract were 0.23% in fasted and 0.13% in non-fasted animals.  Excretion: in urine (fasted: 51%, non-fasted: 15%) and feces (fasted: 47%, non-fasted: 85%)  Single Dose (IV)  Distribution: Around 3% of radioactivity was recovered in all tissues that included in decreased order of concentration: bone, spleen, kidneys, lungs, liver, GI tract and salivary glands.  Excretion: in urine (88.3% in ♂, 74.6% in ♀) and feces (5.1% in ♂, 14.2% in ♀) after 72 hours  Single Dose (Gavage)  Absorption: Incomplete (based on increased rapid fecal excretion)		<b>Excretion</b> : Unchanged glyphosate acid with < 1% AMPA in urine. Unchanged glyphosate acid
d, 30.5% in ♀), bile (0.06% in ♂ and ♀) after 48 hrs.         1000 mg/kg bw: in urine (16.0% in ♂, 16.7% in ♀) and feces (79.3% in ♂, 63.9% in ♀)         10 mg/kg bw after 14 unlabelled doses: in urine (10.5% in ♂, 10.5% in ♀) and feces (52.9% in ♂, 72.1% in ♀)         10 mg/kg bw: in urine (12.7% in ♂, 10.5% in ♀) and feces (74.8% in ♂, 55.2% in ♀)         Single Dose (Gavage)       Absorption: higher in fasted vs. non-fasted animals based on urinary and fecal radioactivity levels         Wistar Rat       Distribution: The residues in carcass accounted for 2% of the dose in fasted and 0.5% in non-fasted animals. The residues in GI tract were 0.23% in fasted and 0.13% in non-fasted animals.         PMRA#: 1212031       Excretion: in urine (fasted: 51%, non-fasted: 15%) and feces (fasted: 47%, non-fasted: 85%)         Single Dose (IV)       Distribution: Around 3% of radioactivity was recovered in all tissues that included in decreased order of concentration: bone, spleen, kidneys, lungs, liver, GI tract and salivary glands.         PMRA#: 1212032       Excretion: in urine (88.3% in ♂, 74.6% in ♀) and feces (5.1% in ♂, 14.2% in ♀) after 72 hours         Single Dose (Gavage)       Absorption: Incomplete (based on increased rapid fecal excretion)		
d, 30.5% in ♀), bile (0.06% in ♂ and ♀) after 48 hrs.         1000 mg/kg bw: in urine (16.0% in ♂, 16.7% in ♀) and feces (79.3% in ♂, 63.9% in ♀)         10 mg/kg bw after 14 unlabelled doses: in urine (10.5% in ♂, 10.5% in ♀) and feces (52.9% in ♂, 72.1% in ♀)         10 mg/kg bw: in urine (12.7% in ♂, 10.5% in ♀) and feces (74.8% in ♂, 55.2% in ♀)         Single Dose (Gavage)       Absorption: higher in fasted vs. non-fasted animals based on urinary and fecal radioactivity levels         Wistar Rat       Distribution: The residues in carcass accounted for 2% of the dose in fasted and 0.5% in non-fasted animals. The residues in GI tract were 0.23% in fasted and 0.13% in non-fasted animals.         PMRA#: 1212031       Excretion: in urine (fasted: 51%, non-fasted: 15%) and feces (fasted: 47%, non-fasted: 85%)         Single Dose (IV)       Distribution: Around 3% of radioactivity was recovered in all tissues that included in decreased order of concentration: bone, spleen, kidneys, lungs, liver, GI tract and salivary glands.         PMRA#: 1212032       Excretion: in urine (88.3% in ♂, 74.6% in ♀) and feces (5.1% in ♂, 14.2% in ♀) after 72 hours         Single Dose (Gavage)       Absorption: Incomplete (based on increased rapid fecal excretion)		
1000 mg/kg bw: in urine (16.0% in ♂, 16.7% in ♀) and feces (79.3% in ♂, 63.9% in ♀)     10 mg/kg bw after 14 unlabelled doses: in urine (10.5% in ♂, 10.5% in ♀) and feces (52.9% in ♂, 72.1% in ♀)     10 mg/kg bw: in urine (12.7% in ♂, 10.5% in ♀) and feces (74.8% in ♂, 55.2% in ♀)		
10 mg/kg bw after 14 unlabelled doses: in urine (10.5% in ♂, 10.5% in ♀) and feces (52.9% in ♂, 72.1% in ♀)   10 mg/kg bw: in urine (12.7% in ♂, 10.5% in ♀) and feces (74.8% in ♂, 55.2% in ♀)   Single Dose (Gavage)		
In mg/kg bw: in urine (12.7% in ♂, 10.5% in ♀) and feces (74.8% in ♂, 55.2% in ♀)         Single Dose (Gavage)       Absorption: higher in fasted vs. non-fasted animals based on urinary and fecal radioactivity levels         Wistar Rat       Distribution: The residues in carcass accounted for 2% of the dose in fasted and 0.5% in non-fasted animals. The residues in GI tract were 0.23% in fasted and 0.13% in non-fasted animals.         PMRA#: 1212031       Excretion: in urine (fasted: 51%, non-fasted: 15%) and feces (fasted: 47%, non-fasted: 85%)         Single Dose (IV)       Distribution: Around 3% of radioactivity was recovered in all tissues that included in decreased order of concentration: bone, spleen, kidneys, lungs, liver, GI tract and salivary glands.         PMRA#: 1212032       Excretion: in urine (88.3% in ♂, 74.6% in ♀) and feces (5.1% in ♂, 14.2% in ♀) after 72 hours         Single Dose (Gavage)       Absorption: Incomplete (based on increased rapid fecal excretion)		
Single Dose (Gavage)  Wistar Rat  Distribution: The residues in carcass accounted for 2% of the dose in fasted animals. The residues in GI tract were 0.23% in fasted and 0.13% in non-fasted animals. The residues in GI tract were 0.23% in fasted and 0.13% in non-fasted animals. Excretion: in urine (fasted: 51%, non-fasted: 15%) and feces (fasted: 47%, non-fasted: 85%)  Single Dose (IV)  Distribution: Around 3% of radioactivity was recovered in all tissues that included in decreased order of concentration: bone, spleen, kidneys, lungs, liver, GI tract and salivary glands.  PMRA#: 1212032  Excretion: in urine (88.3% in ♂, 74.6% in ♀) and feces (5.1% in ♂, 14.2% in ♀) after 72 hours  Single Dose (Gavage)  Absorption: Incomplete (based on increased rapid fecal excretion)		
Wistar Rat  Distribution: The residues in carcass accounted for 2% of the dose in fasted and 0.5% in nonfasted animals. The residues in GI tract were 0.23% in fasted and 0.13% in non-fasted animals.  Excretion: in urine (fasted: 51%, non-fasted: 15%) and feces (fasted: 47%, non-fasted: 85%)  Single Dose (IV)  Distribution: Around 3% of radioactivity was recovered in all tissues that included in decreased order of concentration: bone, spleen, kidneys, lungs, liver, GI tract and salivary glands.  PMRA#: 1212032  Excretion: in urine (88.3% in ♂, 74.6% in ♀) and feces (5.1% in ♂, 14.2% in ♀) after 72 hours  Single Dose (Gavage)  Absorption: Incomplete (based on increased rapid fecal excretion)		
Wistar Rat  Distribution: The residues in carcass accounted for 2% of the dose in fasted and 0.5% in non-fasted animals. The residues in GI tract were 0.23% in fasted and 0.13% in non-fasted animals.  Excretion: in urine (fasted: 51%, non-fasted: 15%) and feces (fasted: 47%, non-fasted: 85%)  Single Dose (IV)  Distribution: Around 3% of radioactivity was recovered in all tissues that included in decreased order of concentration: bone, spleen, kidneys, lungs, liver, GI tract and salivary glands.  PMRA#: 1212032  Excretion: in urine (88.3% in ♂, 74.6% in ♀) and feces (5.1% in ♂, 14.2% in ♀) after 72 hours  Single Dose (Gavage)  Absorption: Incomplete (based on increased rapid fecal excretion)	_	
PMRA#: 1212031  Excretion: in urine (fasted: 51%, non-fasted: 15%) and feces (fasted: 47%, non-fasted: 85%)  Single Dose (IV)  Distribution: Around 3% of radioactivity was recovered in all tissues that included in decreased order of concentration: bone, spleen, kidneys, lungs, liver, GI tract and salivary glands.  PMRA#: 1212032  Excretion: in urine (88.3% in ♂, 74.6% in ♀) and feces (5.1% in ♂, 14.2% in ♀) after 72 hours  Single Dose (Gavage)  Absorption: Incomplete (based on increased rapid fecal excretion)	(Gavage)	levels
PMRA#: 1212031  Excretion: in urine (fasted: 51%, non-fasted: 15%) and feces (fasted: 47%, non-fasted: 85%)  Single Dose (IV)  Distribution: Around 3% of radioactivity was recovered in all tissues that included in decreased order of concentration: bone, spleen, kidneys, lungs, liver, GI tract and salivary glands.  PMRA#: 1212032  Excretion: in urine (88.3% in ♂, 74.6% in ♀) and feces (5.1% in ♂, 14.2% in ♀) after 72 hours  Single Dose (Gavage)  Absorption: Incomplete (based on increased rapid fecal excretion)	Wistor Dot	Distribution: The regidues in correspondent of far 20/ of the deep in factor of 50/ in more
PMRA#: 1212031       Excretion: in urine (fasted: 51%, non-fasted: 15%) and feces (fasted: 47%, non-fasted: 85%)         Single Dose (IV)       Distribution: Around 3% of radioactivity was recovered in all tissues that included in decreased order of concentration: bone, spleen, kidneys, lungs, liver, GI tract and salivary glands.         PMRA#: 1212032       Excretion: in urine (88.3% in ♂, 74.6% in ♀) and feces (5.1% in ♂, 14.2% in ♀) after 72 hours         Single Dose (Gavage)       Absorption: Incomplete (based on increased rapid fecal excretion)	wistai Kat	
Excretion: in urine (fasted: 51%, non-fasted: 15%) and feces (fasted: 47%, non-fasted: 85%)  Single Dose (IV)  Distribution: Around 3% of radioactivity was recovered in all tissues that included in decreased order of concentration: bone, spleen, kidneys, lungs, liver, GI tract and salivary glands.  PMRA#: 1212032  Excretion: in urine (88.3% in ♂, 74.6% in ♀) and feces (5.1% in ♂, 14.2% in ♀) after 72 hours  Single Dose (Gavage)  Absorption: Incomplete (based on increased rapid fecal excretion)	PMRA#: 1212031	and animals. The residues in G1 dact were 0.25 /v in fasted and 0.15 /v in non-fasted animals.
Single Dose (IV)  Distribution: Around 3% of radioactivity was recovered in all tissues that included in decreased order of concentration: bone, spleen, kidneys, lungs, liver, GI tract and salivary glands.  PMRA#: 1212032  Excretion: in urine (88.3% in ♂, 74.6% in ♀) and feces (5.1% in ♂, 14.2% in ♀) after 72 hours  Single Dose (Gavage)  Absorption: Incomplete (based on increased rapid fecal excretion)	1212001	<b>Excretion</b> : in urine (fasted: 51%, non-fasted: 15%) and feces (fasted: 47%, non-fasted: 85%)
Wistar Rat glands.  PMRA#: 1212032 Excretion: in urine (88.3% in ♂, 74.6% in ♀) and feces (5.1% in ♂, 14.2% in ♀) after 72 hours  Single Dose (Gavage) Absorption: Incomplete (based on increased rapid fecal excretion)	Single Dose (IV)	<b>Distribution</b> : Around 3% of radioactivity was recovered in all tissues that included in
PMRA#: 1212032 Excretion: in urine (88.3% in ♂, 74.6% in ♀) and feces (5.1% in ♂, 14.2% in ♀) after 72 hours  Single Dose (Gavage) Absorption: Incomplete (based on increased rapid fecal excretion)		
Single Dose (Gavage)  Absorption: Incomplete (based on increased rapid fecal excretion)	Wistar Rat	glands.
Single Dose (Gavage)  Absorption: Incomplete (based on increased rapid fecal excretion)	DMD A#- 1212022	Exerction: in uring (88,3% in $\frac{1}{2}$ , 74,6% in $\frac{1}{2}$ ) and faces (5.1% in $\frac{1}{2}$ , 14.2% in $\frac{1}{2}$ ) often 72
Single Dose (Gavage)  Absorption: Incomplete (based on increased rapid fecal excretion)	171VINA#. 1212U32	
(Gavage)	Single Dose	
	_	1 (
		<b>Distribution</b> : Tissue concentration of radioactivity was low (accounted for less than 0.6% of

Study Type/	Study Results
Animal/ PMRA #	
Wistar Rat	the AD). Highest concentration in bone > kidneys > liver > lungs > spleen > salivary glands >
PMRA#: 1212033	brain.
1 WIKAπ. 1212033	<b>Excretion</b> : Over 87% excreted within 24 hrs. Excretion in urine (17% in $\Diamond$ , 17.5% in $\Diamond$ ) and
	feces (90% in $\varnothing$ ), 84.5% in $\diamondsuit$ ) after 72 hours.
Single Dose	<b>Absorption</b> : Glyphosate was slowly and poorly absorbed orally. The absorption half-life was
(Gavage or IV)	2.29 hours while the maximal plasma concentration was 4.64 µg/ml and time to maximal
	plasma concentration was 5.16 hrs after the oral administration of glyphosate. The oral
Non-guideline	bioavailability of glyphosate was 23.21%.
THE P. LEWIS CO.	
Wistar Rat	<b>Metabolism</b> : Not extensively metabolized in rats. AMPA was the main metabolite which
PMRA#: 2391577	represented 6.49% of the parent plasma concentrations.
1 WIKA#. 2391377	<b>Distribution</b> : After IV administration of 100 mg/kg bw, the distribution phase of glyphosate
	was fast $(T_{1/2a} = 0.345 \text{ hr})$ and with a high volume of distribution at steady state $(V_{ss} = 2.99)$
	L/kg) suggesting extensive distribution in extravascular tissues. The two compartment model
	was the best fit for both groups to establish the toxicokinetic characteristics. The values of
	apparent volume of distribution in the second compartment were 2.39 and 2.32 L/kg after IV
	and oral administration, respectively.
	Elimination: The rate of elimination of AMPA ( $T_{1/2\beta} = 15.08$ hr) after oral glyphosate
	administration was similar to that of glyphosate ( $T_{1/2\alpha} = 14.38$ ). The elimination half-life calculated after IV administration was 9.99 hours. The elimination half-life of glyphosate
	increased by 44% (to 14.38 hr) after oral administration compared to the IV administration.
14-Day	Absorption: Poor (based on increased rapid fecal excretion)
Toxicokinetic	1 1 1 1 1 1 1 1 1 1 1 1 1 1 1 1 1 1 1
(Diet)	<b>Distribution</b> : The body load (= cumulative intake – cumulative excretion) < 5% of the AD for
	low and high-dose groups (mid-dose group calculation resulted in a negative value). Maximum
Wistar Rat	concentration levels reached in tissues by 10 <sup>th</sup> day of exposure. Tissue concentration: kidney,
DVD 4 // 1102520	spleen > fat > liver > ovaries > heart > muscle > brain > testes (the trend in all dose groups).
PMRA#: 1182530 or 1184946	<b>Excretion</b> : Rate of excretion in urine and feces equalled the rate of intake by day 6-8
01 1104940	(indicating a plateau/steady state level had been reached). Mean urinary excretion was 8.3%,
	10.5% and 8.5% of the AD for low, mid- and high-dose groups by the end of the treatment.
	Fecal excretion was over 90% of the AD for each dose group. The urinary excretion had
	decreased by 96% two days after cessation of the treatment. The fecal excretion was negligible
	four days after treatment was stopped.
Single Dose	Metabolism: The major radioactive excreted component was unchanged glyphosate
(Gavage)	<b>Distribution</b> : Highest in gut (2.5%) followed by liver, kidney, spleen, heart, muscles, and
NZW Rabbits	gonads. <b>Excretion</b> : Feces (80 %), urine (7-10%) after 5 days, negligible excretion via air.
NZW Kabbits	Excretion. Feces (80 %), urine (7-10%) after 3 days, negligible excretion via all.
PMRA#:	
1184958,	
1184959	
	Acute Toxicity Studies
Acute Oral	LD <sub>50</sub> > 2000 mg/kg bw
Toxicity (Gavage)	
	@ 2000 mg/kg bw: ↑ piloerection and sedation shortly noted after treatment but returned to
SPF Mice	normal after 24 hours.
DMD A # 1161777	Towns and destrict
PMRA#: 1161775 Acute Oral	LD = 5600 mg/kg by
Toxicity (Gavage)	$LD_{50} = 5600 \text{ mg/kg bw}$
TOAICHY (Gavage)	I .

Study Type/	Study Results
Animal/ PMRA #	
Wistar Rat	≥ 2500 mg/kg bw: ↑ piloerection, ↑ lethargy (persisted up to 7 days after dosing), ↑ pale liver and kidneys (animals which died), ↑ ataxia, ↑ convulsions, ↑ muscle tremors, ↑ red nasal discharge, ↑ clear oral discharge, ↑ urinary staining of the abdomen, ↑ soft stool, ↑ fecal
PMRA#: 1184851	staining of the abdomen
	Low acute toxicity
Acute Oral	$LD_{50} > 5000 \text{ mg/kg bw}$
Toxicity (Gavage)	@ 5000 mg/kg bw: ↑ diarrhea noted on day 2
Wistar Rat	w. 3000 mg/kg bw.   diamica noted on day 2
	Low acute toxicity
PMRA#: 1161752	
Acute Oral Toxicity (Gavage)	LD <sub>50</sub> > 5000 mg/kg bw
Toxicity (Gavage)	LD <sub>50</sub> > 5000 mg/kg 0w
Wistar Rats	Low acute toxicity
PMRA#: 1211998	
Acute Oral	LD <sub>50</sub> > 5000 mg/kg bw
Toxicity (Gavage)	
Wiston Data	@ 5000 mg/kg bw: 1♀ exhibited laboured breathing on day 4 and 6 after treatment
Wistar Rats	Low acute toxicity
PMRA#: 1874174	Low acute toxicity
Acute Oral	$LD_{50} = 3800 \text{ mg/kg bw}$
Toxicity (Gavage)	2000 // 1 41 // /
Rabbits	≥ 2000 mg/kg bw: ↑ hypoactivity
Rabbits	≥ 3000 mg/kg bw: ↑ mortality, ↑ hemorrhage and ulceration of the stomach
PMRA #:	<b>c</b> c
1184695	
Acute Dermal	Low acute toxicity Supplemental
Toxicity	Supplemental
	$LD_{50} > 2000 \text{ mg/kg bw}$
Sprague-Dawley	
Rats	@ 2000 mg/kg bw: Piloerection and reduced activity. Scab formation @ the test site 2-14 days after dosing.
PMRA#: 1161756	with worth B.
Acute Dermal	Low acute toxicity LD <sub>50</sub> > 2000 mg/kg bw
Toxicity	LD50 < 2000 HIg/kg UW
	@ 2000 mg/kg bw: One male showed slight erythema on days 2 and 3 and one female had
Wistar Rats	scabs from days 3 to 8.
PMRA#: 1211999	Low acute toxicity
Acute Dermal	LD <sub>50</sub> > 2000 mg/kg bw
Toxicity	Low couts toxisity
Wistar Rats	Low acute toxicity
PMRA#: 1874176	Complemental
Primary Dermal Irritation	Supplemental
1111tutiOII	

Study Type/	Study Results
Animal/ PMRA #	
)	Non irritating
NZW Rabbit	
PMRA#: 1161763	
1 14110 1703	
Primary Dermal	Non irritating
Irritation	
NEW D. 11.	
NZW Rabbit	
PMRA#: 1212002	
Primary Dermal	Non irritating
Irritation	
NEW P. 111	
NZW Rabbit	
PMRA#: 1874186	
Dermal	Negative
Sensitization	
4	
Hartley Guinea Pig	
Guillea Fig	
PMRA#: 2391580	
Dermal	Negative
Sensitization	
O Guinas Dias	
♀ Guinea Pigs	
PMRA#: 1161765	
Dermal	@ 75% w/v prep: animals showed scattered mild redness (considered skin irritation)
Sensitization	
♀ Guinea Pigs	Negative
4 Guillea Figs	
PMRA#: 1212003	
Dermal	Negative
Sensitization	
Guinea Pigs	
Guinea i igs	
PMRA#: 1874187	
Primary Eye	Unwashed eyes: 5 showed conjunctival redness, one showed chemosis, one eye showed
Irritation Study	conjunctival necrosis, one eye showed corneal opacity and ulceration.  Washed eyes: 2/3 show corneal opacity and ulceration, conjunctival redness and chemosis.
Rabbit	washed eyes. 2/3 show cornear opacity and diceration, conjunctival redness and chemosis.
	The effects cleared by Day 7.
PMRA#: 1184853	
	Mildly irritating

Study Type/	Study Results
Animal/ PMRA #	·
Eye Irritation	Supplemental
NZW Rabbit	One rabbit was tested first and observed 1 hour after instillation. As severe irritation
PMRA#: 1161760	characterized by conjunctival redness and chemosis, corneal opacity, discharge were noted, other animals were not tested.
	Severely irritating
Eye Irritation	Supplemental
NZW Rabbit	Iritis and moderate conjunctival redness and chemosis
D) (D)	
PMRA#: 1161761	Moderately irritating  Correct effects included clicht to mild ansaits of feeting up to the entire correct (coen in all
Eye Irritation	Corneal effects included slight to mild opacity affecting up to the entire cornea (seen in all animals during first two days).
NZW Rabbit	Conjunctival effects included slight to moderate redness, slight to moderate chemosis and
PMRA#: 1212001	slight to severe discharge noted in all animals up to day 4.
	Additional observations included mucoid discharge, eye closed, irregular corneal surface,
	convoluted eyelids, and erythema of the upper and/or lower eyelids, raised corneal opacity,
	Harderian gland discharge and nictitating membrane partially hemorrhagic.
	Moderately irritating
Eye Irritation	Slight conjunctival redness (MIS = 1.67) and chemosis (MIS = 0.67 to 1.33) were observed.
NZW Rabbit	Minimally irritating
PMRA#: 1874178	
Acute Inhalation	Supplemental
Toxicity (Head	
only)	I.C. > 4.00 mg/I
Sprague-Dawley	$LC_{50} > 4.98 \text{ mg/L}$
Rat	
	Low acute toxicity
PMRA#: 1161758	·
Acute Inhalation	$LC_{50} > 4.27 \text{ mg/L}$
Toxicity (Nose- only)	≥ 2.43 mg/L: ↑ hunched posture, ↑ piloerection, ↑ wet fur, ↑ breathing irregularities, ↑ reduced
olliy)	righting reflex, \gamma shaking, \gamma splayed gait
Wistar Rat	1.5. m. S. variani, f. op ing via gant
	@ 4.27 mg/L: ↑ mortality (2/5 ♂ and 2/5 ♀)
PMRA#: 1212000	
Acute Inhalation	LOw acute toxicity LC <sub>50</sub> > 2.15 mg/L
Toxicity	LC50 < 2.13 mg/L
(Head only)	
	Low acute toxicity
Wistar Rat	
PMRA#: 1874177	

Study Type/ Animal/ PMRA #	Study Results
Allillai/ I VIKA #	Short-Term Toxicity Studies
90-Day Oral	Supplemental
Toxicity (Diet)	> 0.25/0.20 mg/kg hw/days 1 incidence of conticel tubular anithalial hymortrophy (adaptive and
CD-1 Mouse	≥ 935/939 mg/kg bw/day: ↑ incidence of cortical tubular epithelial hypertrophy (adaptive and not clearly dose-responsive)
PMRA#: 1161787	Parotid and sublingual salivary glands were not examined.
	Collection of small plasma volumes affected hematology and clinical chemistry analysis.
90-Day Oral Toxicity (Diet)	NOAEL = 507 mg/kg bw/day ( $\circlearrowleft$ ) NOAEL = 753 mg/kg bw/day ( $\updownarrow$ )
B6C3F <sub>1</sub> Mouse	No treatment-related effect on food consumption, sperm counts, morphology and motility, or estrual cycle length.
PMRA#: 2391579	≥ 507/753 mg/kg bw/day: ↑ right kidney wt, ↑ lungs wt (♂)
	≥ 1065/1411 mg/kg bw/day: ↑ incidence and severity of cytoplasmic alterations of the parotid salivary gland; ↑ heart wt (♂)
28-Day Oral	$\geq$ 255/277 mg/kg bw/day: $\uparrow$ ALT; $\uparrow$ ALP, $\uparrow$ phosphate ( $\circlearrowleft$ ); $\uparrow$ mineral deposits at the
Toxicity (Diet)	corticomedullary junction in the kidneys (2/5 [1 very mild, 1 mild], 2/5 [1 very mild, 1 mild], 4/5 [2 very mild, 2 mild] @ top three doses respectively) (\$\overline{9}\$)
Sprague-Dawley	
Rat	≥ 1034/1047 mg/kg bw/day: $\downarrow$ BWG; $\uparrow$ WBC, $\uparrow$ lymphocytes ( $\circlearrowleft$ ); $\downarrow$ BW, $\uparrow$ ALP, $\downarrow$ adrenals wt ( $\circlearrowleft$ )
Range-finding	2503/2614
PMRA#: 1161768	@ 2592/2614 mg/kg bw/day: ↑ incidence of soft feces, ↓ BW, ↓ adrenals wt (♂); ↓ pChE (♀)
28-Day Oral	Salivary glands were not examined.  ≥ 100 mg/kg bw/day: ↓ BW (♂)
Toxicity (Diet)	
Wiston Dat	$\geq$ 250 mg/kg bw/day: ↑ ALP; ↑ ALT (♂); ↓ urinary pH, ↓ FE (♀)
Wistar Rat Range-finding	@ 1000 mg/kg bw/day: ↑ RBC, ↑ platelet, ↑ incidence of hydronephrosis (1/6, 1/6 vs. 0/6); ↓ FC, ↓ FE, ↑ glucose, ↓ abs. brain wt, ↑ rel. testes wt (♂); ↓ BW, ↓ BUN, ↓ kidney wt (♀)
PMRA#: 1212041	
90-Day Oral	NOAEL = ND
Toxicity (Diet)	LOAEL = 205 mg/kg bw/day (3)
F344 Rats	LOAEL = 213  mg/kg bw/day  (?)
1 JTT Nais	≥ 205/213 mg/kg bw/day: ↑ ALP, ↓ thymus wt, ↑ incidence and severity of cytoplasmic
PMRA#: 2391579	alterations of the parotid and submandibular salivary glands
	≥ 410/421 mg/kg bw/day: ↑ ALT (♂)
	≥ 811/844 mg/kg bw/day: ↑ Hct, ↑ RBC, ↓ sperm counts (10-20%) (♂)
	≥ 1678/1690 mg/kg bw/day: ↓ BW, ↓ BWG, ↑ bile acids; ↑ rel. liver wt, ↑ rel. right kidney wt, ↑ rel. right testicle wt, ↑ Hgb (♂)
	@ 3393/3939 mg/kg bw/day: ↑ incidence of diarrhea, ↓ FC; ↑ platelet, ↓ abs. heart wt (♂); ↑ lymphocytes, ↑ WBC, ↑ MCH, ↑ MCV, ↑ rel. right kidney wts, ↑ estrous cycle length (5.4 days vs. 4.9 days) (♀)

Study Type/	Study Results
Animal/ PMRA #	
90-Day Oral	NOAEL = ND
Toxicity (Diet)	LOAEL = 30 mg/kg bw/day ( $\circlearrowleft$ ) LOAEL = 31 mg/kg bw/day ( $\circlearrowleft$ )
Sprague-Dawley	LOALL - 31 mg/kg bw/day (‡)
Rat	≥ 30/31 mg/kg bw/day: ↑ incidence and severity of cellular alterations of the parotid salivary
	gland
PMRA#: 1161777	
90-Day Oral Toxicity (Diet)	NOAEL = 414 mg/kg bw/day ( $\circlearrowleft$ ) NOAEL = 1821 mg/kg bw/day ( $\circlearrowleft$ )
Toxicity (Diet)	NOAEL - 1821 lilg/kg bw/day (‡)
Wistar Rat	≥81/90 mg/kg bw/day: ↑ ALT, ↑ ALP; ↑ prothrombin time, ↓ platelet count ( $\circlearrowleft$ ) (non-adverse)
PMRA#: 1212004 and 1410983	$\geq$ 414/447 mg/kg bw/day: $\downarrow$ platelet count ( $\updownarrow$ ) (non-adverse)
unu 1110705	@ 1693/1821 mg/kg bw/day: ↓ BUN; ↓ BWG, ↓ FE, ↓ triglycerides, ↓ plasma total
	protein, $\downarrow$ heart wt, $\downarrow$ liver wt ( $\circlearrowleft$ ); $\uparrow$ AST ( $\updownarrow$ )
	Salivary glands were not examined.
21-Day Dermal	LOAEL (irritation) = 1000 mg/kg bw/day
Toxicity	LOAEL (systemic) = 1000 mg/kg bw/day
Samoana Davilari	(A) 2/5 O. 2/5 during rule 2 only 1/5 O
Sprague-Dawley Rat	<b>@ 1000 mg/kg bw/day</b> : ↑ very slight erythema ( $\Diamond$ : 2/5, $\Diamond$ : 3/5 during wk 2, only 1/5 $\Diamond$ showed this effect during wk 3), ↑ desquamation ( $\Diamond$ : 3/5 moderate to severe, $\Diamond$ : 5/5 mild to
Kat	severe during wk 2, 1/5 in each of $\Diamond$ and $\Diamond$ during wk 3 with mild severity grading; 1/5 $\Diamond$
PMRA#: 1161790	thickening and severe desquamation during wk 3); \(\gamma\) unilateral dilatation of the kidneys (2/5 vs.
	0/5), ↑ unilateral papillary necrosis (1/5 vs. 0/5), ↑ urothelial hyperplasia (2/5 vs. 0/5), ↑ pelvic dilation (3/5 [severity grade: +, ++, +++] vs. 0/5) (♂)
21-Day Dermal	NOAEL (irritation) $\geq$ 1000 mg/kg bw/day
Toxicity	NOAEL (systemic) ≥ 1000 mg/kg bw/day
Wistar Rat	Not systemic or dermal irritation effect
PMRA#: 1212007	
21-Day Dermal	NOAEL (irritation) = 1000 mg/kg bw/day
Toxicity	NOAEL (systemic) ≥ 5000 mg/kg bw/day
NZW Rabbit	No systemic toxicity (no treatment-related effect on BW, hematology, clinical chemistry, organ weights, or histopathology)
PMRA#: 2443653	weights, of histopathology)
2113003	@ 5000 mg/kg bw/day: ↑ slight dermal irritation (erythema and edema on intact and abraded
	skin of both sexes); $\downarrow$ FC $(\stackrel{\bigcirc}{+})$
90-Day Oral	Supplemental
Toxicity (Diet)	No treatment-related effect on BW, hematology, clinical organ weights, or histopathology
Beagle Dog	The treatment-related effect on Dw, hematology, emilical organ weights, or histopathology
PMRA#: 1184795	NOAFI 222 / 1 / 1 / 2
90-Day Oral Toxicity (Diet)	NOAEL = 323 mg/kg bw/day ( $\circlearrowleft$ ) NOAEL = 334 mg/kg bw/day ( $\diamondsuit$ )
TOXICITY (DICT)	NOALL 334 Hg/ng UW/day (+)
Beagle Dog	≥ 68/68 mg/kg bw/day: ↑ abs. adrenals wt, ↑ liver wt (♂) (non-adverse)
PMRA: 1212005	≥ 323/334 mg/kg bw/day: ↑ creatine kinase, ↑ kidneys wt (♂) (non-adverse)
	@ 1680/1750 mg/kg bw/day: $\downarrow$ BWG; $\downarrow$ RBC, $\downarrow$ albumin, $\downarrow$ total protein, $\downarrow$ [Ca <sup>++</sup> ], $\downarrow$ [K <sup>+</sup> ] ( $\circlearrowleft$ );

Study Type/	Study Results
Animal/ PMRA #	$\uparrow$ ALP, $\downarrow$ ovaries wt ( $\updownarrow$ )
12-Month Oral	NOAEL = $30 \text{ mg/kg bw/day}$ ( $3$ )
Toxicity	NOAEL = 300 mg/kg bw/day ( $\bigcirc$ )
(Capsule)	1 1 1 1 2 2 2 2 2 2 2 2 2 2 2 2 2 2 2 2
Beagle Dog	≥30 mg/kg bw/day: ↓ BW, ↓ BWG, ↑ liver wt (♂)
	≥ 300 mg/kg bw/day: ↑ incidence of soft/loose/liquid stool
PMRA#: 1161788	@ 1000 mg/kg bw/day: ↓ urinary pH; ↑ kidneys wt (♂); ↓ BW, ↓ BWG (♀)
12-Month Oral	NOAEL = 20  mg/kg bw/day
Toxicity	
(Capsule)	≥ 100 mg/kg bw/day: ↓ pituitary wt, ↑ lymphoid nodules in epididymis (1/6, 2/6 @ mid and
Beagle Dog	high dose) ( $\circlearrowleft$ ); $\uparrow$ tubular regeneration of the kidneys (accompanied with presence of epithelial cells and protein in urine of 1/5 in mid- and high-dose group) ( $\updownarrow$ )
PMRA #:	@ 500 mg/kg bw/day: ↑ testes wt (abs.: 14%, rel.: 13%), ↑ ovaries wt (9%)
1202148	NOAEL OOO (L. L. (1)
12-Month Oral	NOAEL = $90.9 \text{ mg/kg bw/day}$ ( $\circlearrowleft$ ) NOAEL = $448 \text{ mg/kg bw/day}$ ( $\updownarrow$ )
Toxicity (Diet)	
Beagle Dog	≥ 90.9/92.1 mg/kg bw/day: $\downarrow$ plasma phosphorus, $\uparrow$ creatine kinase, $\downarrow$ epididymides wt, $\uparrow$ transitional epithelial hyperplasia in the kidneys ( $\circlearrowleft$ )
PMRA#: 1212006	
	ⓐ 906/926 mg/kg bw/day: ↓ BW; ↓ brain wt, ↑ kidneys wt, ↑ thyroid wt (♂); ↓ plasma phosphorus, ↓ thyroid wt (♀)
	Chronic Toxicity/Oncogenicity Studies
24-month	NOAEL = 98  mg/kg bw/day  (3)
Oncogenicity (Diet)	NOAEL = $102 \text{ mg/kg bw/day}(?)$
	≥ 98/102 mg/kg bw/day: $\downarrow$ adrenals wt ( $\circlearrowleft$ ); $\uparrow$ ovaries wt, $\uparrow$ thymus wt ( $\updownarrow$ )(non-adverse)
CD-1 mouse	207/200 mg/kg hw/daw 1 incidence of mineral denocite in the brain 1 thursday wt 1 abo
PMRA #:	≥ 297/298 mg/kg bw/day: ↑ incidence of mineral deposits in the brain; ↑ thymus wt, ↑ abs. lungs wt, ↑ liver wt (♂); ↑ incidence of unilateral foci of tubulostromal hyperplasia in the
1161786,	ovaries
1161795	
	Equivocal evidence of oncogenicity
26-month Oral	NOAEL $\geq$ 32 mg/kg bw/day ( $\Diamond$ )
Toxicity and	$NOAEL \ge 34 \text{ mg/kg bw/day } (\mathfrak{P})$
Oncogenicity	No treatment related offeet on montality clinical since of topicity becomes a similar
(Diet)	No treatment-related effect on mortality, clinical signs of toxicity, hematology, clinical chemistry, urinalysis, organ weights, or histopathology. MTD was not reached.
Sprague-Dawley	enemistry, urmarysis, organi wergins, or instopathology. WITD was not reached.
Rat	No evidence of carcinogenicity
PMRA#: 1184837 1184838 1184839	Submandibular gland was examined histologically
24-month Oral	NOAEL = 89 mg/kg bw/day ( $\circlearrowleft$ )
Toxicity and	NOAEL = 113 mg/kg bw/day ( $\bigcirc$ )
Oncogenicity	1.0.122 1.0 mg/ng 0 m/mm/ (+)
(Diet)	No treatment-related effects on clinical signs of toxicity, mortality.
Sprague-Dawley Rat	≥ 362/457 mg/kg bw/day: ↑ inflammation and hyperplasia of squamous mucosa in the stomach; ↓ and/or absence of sperm in the epididymides, ↑ cell detritus in the duct lumen of the

Study Type/	Ch. J. D Iv.
Animal/ PMRA #	Study Results
DI CD A //	epididymides (3)
PMRA #: 1235214,	@ 940/1183 mg/kg bw/day: ↓ urinary pH, ↑ abs. and rel. liver wt (interim and terminal sacs),
1235215	testes wt (rel. to brain wt), ↑ necrosis in glandular stomach, ↑ myeloid hyperplasia of the
	bone marrow (7/50, vs. 3/50), $\uparrow$ testicular effects ( $\circlearrowleft$ ), $\uparrow$ cataract/lens fiber degeneration; $\downarrow$ BW,
	↓ BWG, ↑ ALP, ↑ mammary gland hyperplasia (39% vs. 20% [16/58, 19/54, 13/59, 22/57])
	No evidence of carcinogenicity
24-month Oral	Submandibular salivary gland was examined histologically
Toxicity and	NOAEL = $10 \text{ mg/kg bw/day}$ ( $\circlearrowleft$ ) NOAEL = $10 \text{ mg/kg bw/day}$ ( $\hookrightarrow$ )
Oncogenicity	Trong kg o w day (+)
(Diet)	≥ 10 mg/kg bw/day: $\downarrow$ BW (@ 52 wk), $\downarrow$ abs. kidneys wt (@ 52 wk), $\downarrow$ abs. liver wt (@ 52
Sprague-Dawley	wk), $\uparrow$ parotid gland wt (@ wk 52) ( $\circlearrowleft$ ); $\downarrow$ rel. liver wt (@ wk 52) ( $\updownarrow$ )
Rat	≥ 101/103 mg/kg bw/day: ↑ incidence and severity of cellular alteration in the submandibular
D) (D) 4 //	and parotid salivary glands @ interim and terminal sacs, ↓ BWG (interim sac animals only); ↑
PMRA #s: 1161796,	ALP (3, 6, 12, 18, and 24-month) ( $\updownarrow$ )
1161797,	No evidence of carcinogenicity
1161798	
24-month Oral Toxicity and	NOAEL = 361 mg/kg bw/day ( $\circlearrowleft$ ) NOAEL = 437 mg/kg bw/day ( $\circlearrowleft$ )
Oncogenicity	NOALL - 457 mg/kg bw/day (+)
(Diet)	≥ 121/145 mg/kg bw/day: ↑ incidence of red-brown staining of tray paper
Wistar Rat	≥ 361/437 mg/kg bw/day: ↑ ALP, ↑ ALT, ↑ AST (various time-points @ this dose, throughout
Wistai Rat	all time points at the high dose); \(\psi\) plasma creatinine (wk 27 @) this dose and wk 14 @) high
PMRA #:	dose), ↑ incidence of papillary necrosis in the kidneys (♀)
1212011, 1212012,	(a) 1214/1498 mg/kg bw/day: ↑ incidence of red-brown coloured urine, ↓ BW, ↓ FC, ↓ FE; ↑
1212012,	total bilirubin, ↓ triglycerides, ↓ cholesterol, ↓ urinary pH, ↑ incidence of transitional cell
	hyperplasia in the kidneys, \(\gamma\) incidence of papillary necrosis in the kidneys, \(\gamma\) incidence of
	prostatitis (♂)
	No evidence of carcinogenicity
	Developmental/Reproductive Toxicity Studies
Two-generation	Parental Toxicity
reproduction toxicity (Diet)	NOAEL = 685 mg/kg bw/day ( $\circlearrowleft$ ) NOAEL = 779 mg/kg bw/day ( $\updownarrow$ )
toricity (Dict)	1101100 110 IIIg/Kg UW/MMy (+)
Sprague-Dawley	No treatment-related effect on gross necropsy, and histopathology findings.
Rat	≥ 685/779 mg/kg bw/day: ↓ BW (non-adverse)
PMRA#: 1235339	= vooi 112 mg/kg bwiday. \ Dw (non-auverse)
	<b>@ 1768/2322 mg/kg bw/day</b> : $\uparrow$ soft stools (P & F <sub>1</sub> ), $\downarrow$ BW (P $\circlearrowleft$ & $\hookrightarrow$ ), $\downarrow$ BWG (P & F <sub>1</sub> ); $\downarrow$ BW
	(all GD periods, and on LD 0, 7, & 14, respectively)
	Offspring toxicity
	NOAEL = 115/160  mg/kg bw/day (3/2)
	$\geq$ 685/779mg/kg bw/day: $\downarrow$ BW (F <sub>2a</sub> on LD 21)

Study Type/	Study Results
Animal/ PMRA #	@ 1768/2322mg/kg bw/day: $\downarrow$ BW (F <sub>1a</sub> on LD 21, respectively), $\downarrow$ litter size (F <sub>1a</sub> , F <sub>2a</sub> , F <sub>2b</sub> , this effect was not accompanied with an increase in the dead pups/litter), $\uparrow$ tubular dilatation/cysts in the lideaux (F <sub>1a</sub> )
	in the kidneys (F <sub>2b</sub> )  Reproductive toxicity
	NOAEL = 685 mg/kg bw/day ( $\circlearrowleft$ ) NOAEL = 779 mg/kg bw/day ( $\updownarrow$ )
	@ 1768/2322mg/kg bw/day: $\downarrow$ litter size (F <sub>1a</sub> , F <sub>2a</sub> , F <sub>2b</sub> , this effect was not accompanied with an increase in the dead pups/litter)
	No treatment-related effects on mating, pregnancy, and fertility indices.
	Sperm parameters (motility and morphology), estrous cycle length and periodicity, and ovarian follicle were not examined.
T	No sensitivity of the young
Two-generation reproduction toxicity (Diet)	Parental Toxicity  NOAEL = 48 mg/kg bw/day (♂)  NOAEL = 59 mg/kg bw/day (♀)
Sprague-Dawley Rat	≥ 143/179 mg/kg bw/day: ↑ (minimal) hypertrophy of acinar cells with (prominent) granular cytoplasm in the parotid and submandibular salivary glands
PMRA#: 1161793	Offspring toxicity NOAEL $\geq$ 488/595 mg/kg bw/day ( $\circlearrowleft$ / $\updownarrow$ )
	No treatment-related effects on mean litter wt, mean pup wt, preputial separation and vaginal opening.
	<b>Reproduction toxicity</b> NOAEL $\geq$ 488/595 mg/kg bw/day ( $\circlearrowleft$ / $\updownarrow$ )
	No treatment-related effects on mating, pregnancy, and fertility indices
	Sperm parameters (motility and morphology), estrous cycle length and periodicity, and ovarian follicle were not examined
	No sensitivity of the young
Two-generation reproduction toxicity (Diet)	Parental Toxicity  NOAEL = 293 mg/kg bw/day (♂)  NOAEL = 323 mg/kg bw/day (♀)
Wistar Rat	No treatment-related effect on gross necropsy, organ weights, and histopathology findings.
PMRA#: 1212014, 1212015	$\geq$ 293/323 mg/kg bw/day: $\uparrow$ scaly tails (P $\circlearrowleft$ and $F_1 \hookrightarrow$ ); $\uparrow$ incidence and severity of luminal dilatation of the uterus
	@ 985/1054 mg/kg bw/day: $\uparrow$ rel. liver wt (P), $\uparrow$ rel. kidney wt (P) $\uparrow$ incidence of transitional epithelial hyperplasia $(F_1)$ ; $\downarrow$ BW $(F_1\circlearrowleft)$ , $\downarrow$ FC $(F_1\circlearrowleft)$ ; $\uparrow$ glandular dilatation of uterus $(F_1)$ ,
	Offspring toxicity NOAEL = 99.4 mg/kg bw/day (♂) NOAEL = 104 mg/kg bw/day (♀)

Study Type/	Study Results
Animal/ PMRA #	≥ 293/323 mg/kg bw/day: $\downarrow$ BW (F <sub>1a</sub> $\circlearrowleft$ on LD 22 at this dose and throughout all LDs @ high
	dose, respectively)
	@ 985/1054 mg/kg bw/day: $\downarrow$ spleen wt $(F_{1a} \stackrel{\frown}{\hookrightarrow}, F_{2a} \stackrel{\frown}{\hookrightarrow})$ , $\downarrow$ abs. thymus weight $(F_{1a} \stackrel{\frown}{\circlearrowleft}: 11\%$ and $F_{1a} \stackrel{\frown}{\hookrightarrow}: 13\%)$ , $\uparrow$ incidence of unilateral and bilateral pelvic dilatation of the kidneys $(F_{2a})$
	Microscopic pathology was not conducted in the offspring.
	Reproduction toxicity NOAEL = 985 mg/kg bw/day (♂) NOAEL = 323 mg/kg bw/day (♀)
	@ 985/1054 mg/kg bw/day: $\uparrow$ mean # of estrual cycles (P), $\downarrow$ mean estrual cycle length (P, F <sub>1</sub> )
	No treatment-related findings on number of sperm, sperm motility parameters, sperm morphology, number of oocytes or reproductive performance.
	No sensitivity of the young
Prenatal	Maternal Toxicity
Developmental	NOAEL = 300  mg/kg bw/day
(Gavage)	> 1000 mg/kg hw/daw 1 insidence of hydrononhrosis (and in each of mid and high dass
Sprague-Dawley Rat	≥ 1000 mg/kg bw/day: ↑ incidence of hydronephrosis (one in each of mid- and high-dose groups)
1000	Developmental Toxicity
PMRA#: 1184726	NOAEL = 1000  mg/kg bw/day
	@ 3500 mg/kg bw/day: ↓ BW, ↓ number of viable fetuses/dam, ↑ absent kidneys and ureters (3 fetuses, 2 litters), ↑ skeletal variants, ↑ incidence of reduced ossification of the sternebrae
	No evidence of malformation or sensitivity of the young
Prenatal Developmental	Maternal Toxicity NOAEL = 300 mg/kg bw/day
(Gavage)	ct.
Sprague-Dawley	≥ 1000 mg/kg bw/day: ↑ noisy respiration, ↓ BWG (started during the 1 <sup>st</sup> two days of treatment and continued throughout to GD 20)
Rat	Developmental Toxicity
PMRA#: 1161778	NOAEL = 300 mg/kg bw/day
	≥ 1000 mg/kg bw/day: ↑ skeletal anomalies, ↑ incidence of wavy ribs/rib distortions
	No evidence of malformation or sensitivity of the young
Prenatal	Maternal Toxicity
Developmental (Gayaga)	NOAEL = 500  mg/kg bw/day
(Gavage)	@ 1000 mg/kg bw/day: 1/24 total litter resorption (0/24 in other groups)
Wistar Rat	w 1999 mg ng burtanj. 1/2 i tomi intel lesospholi (0/24 in other groups)
	Developmental Toxicity
PMRA#: 1212016	NOAEL = 500 mg/kg bw/day
	@ 1000 mg/kg bw/day: \(\gamma\) not ossified odontoid (unossified skeletal effect), \(\gamma\) hydroureter
	No sensitivity of the young

Study Type/	Study Results
Animal/ PMRA #	·
Prenatal Developmental	Maternal Toxicity NOAEL = 100 mg/kg bw/day
(Gavage)	
NZW Rabbit	≥ 100 mg/kg bw/day: ↑ diarrhea: few and no feces, and staining in genital area, ↓ FC, ↓ gravid uterus weight (non-dose-responsive)
PMRA#: 1212017,	@ 300 mg/kg bw/day: ↓ BW, ↑ post-implantation loss, ↑ early intra uterine deaths
1411000	Developmental Toxicity NOAEL = 175 mg/kg bw/day
	@ 300 mg/kg bw/day: ↓ fetal BW, ↑ incidence of partially ossified transverse process 7 <sup>th</sup> cervical vertebrae, ↑ incidence of unossified transverse process 7 <sup>th</sup> thoracic vertebrae, ↑ incidence of 27 <sup>th</sup> pre-sacral vertebrae, ↑ incidence of partially ossified 6 <sup>th</sup> sternebrae, ↑ manus score, ↑ pes score
	No evidence of malformation or sensitivity of the young
Prenatal	Maternal Toxicity
Developmental (Gavage)	NOAEL = 75  mg/kg bw/day
	≥ 175 mg/kg bw/day: ↑ mortality, ↑ soft stools and diarrhea, one abortion (GD 27)
Dutch belted Rabbit	Developmental Toxicity
Kaoon	NOAEL = 175 mg/kg bw/day
PMRA#: 1184727	
	≥ 75 mg/kg bw/day: ↓ fetal BW
	@ 350 mg/kg bw/day: ↑ incidence of 27 <sup>th</sup> presacral vertebrae, ↑ incidence of 13 <sup>th</sup> rudimentary and full ribs, ↑ incidence of unossified sternebra
	No evidence of malformation or sensitivity of the young
Prenatal Developmental	Maternal Toxicity NOAEL = 50 mg/kg bw/day
(Gavage)	≥ 150 mg/kg bw/day: ↑ reduced fecal output, ↑ soft/liquid feces, and ↑ blood on tray, ↓ BWG,
NZW Rabbit	↓FC
PMRA#: 1161779	Developmental Toxicity NOAEL = 50 mg/kg bw/day
	≥ 150 mg/kg bw/day: ↑ fetuses with one or more cardiovascular abnormalities
	Evidence of malformation
	Genotoxicity Studies
In vitro bacterial	Negative
gene mutation assay	≥ 1.3 mg/plate: Cytotoxicity (± S9)
(Salmonella	
Typhimurium)	
PMRA#: 1161785	

Study Type/ Animal/ PMRA #	Study Results
In vitro bacterial	Negative
gene mutation	
assay	@ 5000 μg/plate: Cytotoxicity (± S9)
(Salmonella	
Typhimurium)	
PMRA #:	
2391580	
In vitro bacterial	Negative
gene mutation	© 5.0 mg/mlota. Catatonicity († 50)
assay	@ 5.0 mg/plate: Cytotoxicity (± S9)
(Salmonella	
Typhimurium)	
PMRA# 1212019	
In vitro bacterial	Negative
gene mutation	25 /14 (74 : 1/4 (180)
assay	$\geq$ 2.5 mg/plate: Cytotoxicity (± S9)
(Salmonella	
Typhimurium and	
Escherichia Coli)	
PMRA# 1212022	M
Dominant Lethal	Negative
Assay	
CD-1 ♂ Mouse	
PMRA#: 1184728	
In vitro Gene	Negative
Mutation Assay,	@ 22.5 mg/ml: Cutatoviaity (± S0)
CHO cells	@ 22.5 mg/ml: Cytotoxicity (± S9)
CHO cens	
PMRA#: 2391580	
In Vitro Gene	Negative
mutation /	
cytogenetics	
Assay	
Mouse	
Lymphoma Cells	
Zymphonia cons	
PMRA#: 1161781	

Study Type/	Study Results
Animal/ PMRA #	
In <i>vitro</i> Gene mutation /	Positive (@ cytotoxic doses)
cytogenetics	≥ 1900 µg/ml (in the presence of metabolic activation): ↑ mutant frequency, total relative
Assay	survival range 3-56% (cytotoxicity)
Mana	2400/
Mouse Lymphoma Cells	≥ 2400 µg/ml (in the absence of metabolic activation): ↑ mutant frequency, total relative survival under 10% (cytotoxicity)
	Sur Trui unud: 1070 (Cytotokiony)
PMRA#: 1212020	
In <i>vitro</i> Gene mutation /	Negative
Cytogenetics	≥ 500 µg/ml (in the presence of metabolic activation): ↓ pH (range of 7.07 to 6.32 @ the top
Assay	dose of 2000 µg/ml compared to 7.34 in the control group)
Mouse	> 1000 walnut (in the masses of matchedia activation). A setatonicity (0/ relative growth = 50
Lymphoma Cells	$\geq$ 1000 µg/ml (in the presence of metabolic activation): $\uparrow$ cytotoxicity (% relative growth = 56-90%)
Lymphoma cons	7070)
PMRA#: 1212023	
<i>In vivo</i> Bone Marrow	Negative
Cytogenetics	
Study	
Sprague-Dawley Rats	
Rats	
PMRA#: 2391580	
In vivo Bone	Negative
Marrow Cytogenetics	
Study	
Sprague-Dawley Rats	
Rais	
PMRA#: 2391580	
In vitro	Negative
mammalian cell cytogenetics /	≥ 0.75 mg/plate: ↓ mitotic index (-S9)
clastogenicity	≥ 0.75 mg/plate. \$ mitotic macx (-65)
assay	
Human	
lymphocytes	
PMRA#: 1212021	N. d
In vitro mammalian cell	Negative
cytogenetics /	≥ 500 μg/ml: ↑ cytotoxicity (30-47%) – S9
clastogenicity	
assay	≥ 1500 µg/ml: ↑ cytotoxicity (30-47%) + S9
CHO Cells	
PMRA#: 1212025	

C4 d T a/		
Study Type/ Animal/ PMRA #	Study Results	
In vivo	Negative	
micronucleus		
assay		
CDE : 1		
SPF mice bone marrow cells		
marrow cens		
PMRA#: 1161784		
In vivo	Negative	
micronucleus		
assay		
CD-1 mouse bone		
marrow cells		
PMRA#: 1212024		
	Neurotoxicity Studies	
Acute	NOAEL = $1000 \text{ mg/kg bw/day } (3/2)$	
Neurotoxicity		
(Gavage)	No treatment-related effect on landing foot splay, time to tail flick, grip strength data and	
Wistar Rat	motor activity habituation	
Wistai Kat	≥ 1000 mg/kg bw/day: ↓ motor activity	
PMRA#: 1212034	= 1000 mg/ng 500 mg/. \$ motor deliving	
	@ 2000 mg/kg bw/day: ↑ incidence of clinical signs of toxicity/FOB findings (♂: ↑ reduced	
	splay reflex, $\mathcal{P}$ : decreased activity, subdued behaviour, hunched posture, sides pinched in, tip-	
	toe gait, reduced splay reflex and/or hypothermia for three females including the one died on	
	day 2 and diarrhea for one further female 6hrs after dosing and full recovery by day 2, abnormal respiratory noise in another female on day 2), $\downarrow$ FC, $\downarrow$ motor activity; one death ( $\updownarrow$ )	
	ability moise in another remark on day 2), $\downarrow$ FC, $\downarrow$ motor activity, one death ( $\uparrow$ )	
	No evidence of neurotoxicity	
90-Day	NOAEL = 617 mg/kg bw/day ( $\circlearrowleft$ )	
Neurotoxicity	NOAEL = 672  mg/kg bw/day  (?)	
(Diet)	> (17/(72 mg/kg hm/dam + DWC + FF	
Wistar Rats	≥ 617/672 mg/kg bw/day: ↓ BWG, ↓ FE	
Wistar Rats	(a) 1546/1631 mg/kg bw/day: ↑ decreased pupillary response to light, ↓ BW (♂); ↓ BWG, ↓	
PMRA#: 1212037	motor activity $(\cite{Q})$	
	No evidence of neurotoxicity	
	Immunotoxicity Studies	
28-Day	LOAEL = 150 mg/kg bw/day	
Immunotoxicity (Diet)	No treatment related effects on culcan or the many acceptance (absolute as relative)	
(Diet)	No treatment-related effects on spleen or thymus weights (absolute or relative)	
B6C3F <sub>1</sub> Mouse	≥ 150 mg/kg bw/day: ↑ T-cell dependent antibody response as measured by IgM AFC/10 <sup>6</sup>	
1 1 1 1 1 1 1 1 1 1 1 1 1 1 1 1 1 1 1 1	spleen cells, \tau total spleen activity as measured by IgM AFC/spleen \times 10^3	
PMRA#: 2223081		
	Evidence of immunotoxicity	

Study Type/ Animal/ PMRA #	Study Results
	Special Studies (non-guideline)
14-Day Feeding Mechanistic Study (Induction of salivary gland	Softer and wetter feces were noted in glyphosate fed groups.  Decrease in body-weight gains in the glyphosate-fed groups was noted compared to the other groups.
lesions)	Absolute parotid weight was increased in the group 2 (glyphosate-fed), group 3 (glyphosate-fed + propranolol), and group 4 (isoproterenol) compared to group 1 (control). Absolute submandibular/sublingual was increased in group 2, group 3, and group 4.
F334 ♂ Rats	
PMRA#: 2391579	Increased incidence of lesions in the parotid gland was observed in the in all groups compared to group 1 (control). Increased incidence of lesions was also observed in the submandibular gland of the groups 2 (glyphosate + vehicle) and 3 (glyphosate + propranolol) animals. Parotid lesions consisted of cytoplasmic basophilic change, fine vacuolation, and swelling of acinar cells, diagnosed collectively as cytoplasmic alterations. A distinct gradation in the severity of these lesions was reported which was based on the extent of involvement and degree of tinctorial alteration and cell enlargement present.
28-Day Oral	Wistar Rats
Toxicity Study (Diet): Glyphosate Acid: Comparison of	<ul> <li>@ 1000 mg/kg bw/day: ↓ BW (complete recovery after the 13<sup>th</sup> week recovery period), ↓ FC,</li> <li>↑ salivary gland wt, ↑ salivary gland effect (small foci of cells). ↑ mucous metaplasia of parotid</li> </ul>
salivary gland effects in three	Sprague-Dawley Rats
strains of rat	<ul> <li>@ 1000 mg/kg bw/day: ↓ BW (complete recovery after the 13<sup>th</sup> week recovery period), ↓ FC,</li> <li>↑ salivary gland effect (small foci of cells).</li> </ul>
Wistar Rat	Fischer Rats:
Sprague-Dawley	FISCHET NAIS.
Rat	@ 1000 mg/kg bw/day: ↑ salivary gland wt, ↑ pronounced salivary gland effect (diffuse cytoplasmic basophilia and enlargement of the parotid acinar cells).
Fischer 344	
Rat	Recovery Periods Complete recovery in Wistar and SD rats starting after 4 weeks of recovery period from treatment-related effects.
PMRA #:	
1212038	Starting after 4 weeks of recovery period, all treatment-related effects improved, but did not disappear in F344 rats, (focal changes in the salivary glands and increased salivary gland weight was evident).

# Table III.1B Summary of Toxicology Studies for AMPA

NOTE: Effects noted below are known or assumed to occur in both sexes unless otherwise noted; in such cases, sex-specific effects are separated by semi-colons. Effects on organ weights are known or assumed to reflect changes in absolute weight and relative (to bodyweight) weight unless otherwise noted.

Study Type/ Animal/ PMRA#	Study Results
	Toxicokinetic Studies
Toxicokinetic	Absorption: Rapid (20%)
Single dose (Gavage)	<b>Distribution</b> : $\leq 0.01\%$ of dose in most tissue, 0.02% in muscle and gut after 120 hrs (single dose)
♂ Wister Rats	Metabolism: None since the compound was excreted in the unchanged form
PMRA# 1184960	<b>Excretion</b> : Within 120 hr, 94% of administered dose (AD) was excreted as unchanged compound. 74% via the feces, 20% via the urine. < 0.1% excreted in the exhaled air, and < 0.06% was identified in the carcass.
	Acute Toxicity Studies
Acute Oral	$LD_{50} = 8300 \text{ mg/kg bw}$
Toxicity	
Sprague-Dawley Rats	Low acute toxicity
PMRA#: 2391580	
Acute Oral Toxicity	$LD_{50} \ge 5000$ mg/kg bw
Wistar rats	Clinical signs included diarrhea, stains around the nose, lack of grooming, piloerection, and urinary incontinence (recover by 3-4 days post dosing).
PMRA# 1212035	Low acute toxicity
Acute Oral	LD <sub>50</sub> > 5000 mg/kg bw
Toxicity (Limit Dose)	Clinical signs 4h-3days post-dosing included piloerection, diarrhea, subdued behaviour, hunched
Sprague-Dawley	appearance, and soiled anal and peri-genital areas.
Rats	Low oral toxicity
PMRA#: 1161753	
Primary Eye Irritation	Minimally Irritating
Rabbits (Albino)	
PMRA#: 2391580	
Primary Dermal Irritation	Non irritating
Rabbits (Albino)	
PMRA#: 2391580	

Study Type/ Animal/ PMRA#	Study Results
Acute Dermal	LD <sub>50</sub> > 2000 mg/kg bw
Toxicity	
Sprague-Dawley Rats	Low dermal toxicity
PMRA#: 1161755	
Skin Sensitization	Negative skin sensitizer
Hartley Guinea Pig ♀	
PMRA#: 1161766	
	Short-Term Toxicity Studies
28-Day Oral	≥ 350 mg/kg bw/day: ↑ kidney wt (♂)
Toxicity (Gavage)	
Range-finding	
Sprague-Dawley	
Rats	
PMRA# 1161791	
90-Day Oral	NOAEL = 1000 mg/kg bw/day
Toxicity (Diet)	(4) + 7777 (0)
Sprague-Dawley	<b>@ 1000 mg/kg bw/day:</b> $\uparrow$ kidney wt ( $\circlearrowleft$ ); $\downarrow$ BWG ( $\updownarrow$ )
Rats	
PMRA:# 1161769	NOAEL - 400 // . 1 / 1
90-Day Oral Toxicity (Diet)	NOAEL = 400  mg/kg bw/day
Tometty (Biet)	$\geq$ 400 mg/kg bw/day: $\downarrow$ liver wt ( $\circlearrowleft$ )
Sprague-Dawley	
Rats	≥ 1200 mg/kg bw/day:↑ mucosal hyperplasia of the bladder; ↓ BWG, ↓BW (♂)
PMRA#: 1184722	@ 4800 mg/kg bw/day: ↑ renal pelvic epithelial hyperplasia, ↑ lactate dehydrogenase, ↓ urinary pH, ↑ urinary calcium oxalate crystals; ↑ cholesterol (♂); ↓ BWG, ↓ BW, ↓ liver wt (♀)
Histopathology	
data was available	
only for high dose and concurrent	
control	
30-Day Oral	NOAEL = 100 mg/kg bw/day
Toxicity	> 200 mg/kg hm/dom   DDC   HCD   HCT A m/do 1 mg/do 1
(Capsules)	$\geq$ 300 mg/kg bw/day: ↓ RBC, ↓ HGB, ↓ HCT, ↑ reticulocyte count ( $\diamondsuit$ )
Beagle Dogs	@ 1000 mg/kg bw/day: ↓ RBC, ↓ HGB, ↓ HCT, ↑ reticulocyte count (♂)
PMRA# 1126881	

Study Type/					
Animal/	Study Results				
PMRA # 92-Day Oral	NOAEL = 300 mg/kg bw/day				
Toxicity	The field of the f				
(Capsules)	No treatment-related effects. No evidence of anemia.				
Beagle Dogs					
PMRA# 1126892 1149397					
11 1,50,7	Developmental/Reproductive Toxicity Studies				
Prenatal	No treatment-related effects.				
Developmental					
Toxicity Study	Supplemental				
(Gavage)					
♀ Rats					
Range-Finding					
PMRA#: 2391580 Prenatal	Parental Toxicity:				
Developmental	NOAEL = 150 mg/kg bw/day				
Toxicity Study	The first and the state of the				
(Gavage)	≥ 400 mg/kg bw/day: ↑ hair loss, ↑ soft and mucoid feces				
♀ Rats	@ 1000 mg/kg bw/day: ↓ BW, ↓ BWG, ↓ FC				
PMRA#: 1126903	Developmental Toxicity:				
	NOAEL = 400  mg/kg bw/day				
	@ 1000 mg/kg bw/day: ↓ BW				
Prenatal	Supplemental				
Developmental	Daniertal Tarisitan				
Toxicity	Parental Toxicity:				
♀ Sprague-	No treatment-related effects				
Dawley Rats					
PMRA#: 1161794	Developmental Toxicity: NOAEL= 350 mg/kg bw/day				
1 WIKA#. 1101/)4	NOALL 330 mg kg bw/day				
	@ 1000 mg/kg bw/day: ↑ incidence of ↓ ossification (hyoid bone, skull bones and 2 <sup>nd</sup>				
	metacarpal) and \(\gamma\) skeletal variations (bipartite sternebrae hemicentres and caudal pelvic				
	shift/asymmetric alignment of pelvic bones)  Genotoxicity Studies				
In vitro bacterial	· · · · · · · · · · · · · · · · · · ·				
gene mutation	Negative				
assay					
(Salmonella					
Typhimurium and					
Escherichia Coli)					
PMRA# 1212018					

Study Type/ Animal/ PMRA#	Study Results
In vitro bacterial	Negative
gene mutation	
assay	
(Salmonella	
Typhimurium and	
Escherichia Coli)	
PMRA# 1161782	
Unscheduled	Negative
DNA synthesis Assay	
Assay	
Rat hepatocytes	
PMRA# 1126905	
Micronucleus	Negative
Assay	
Mouse	
PMRA# 1156204	
In vitro Gene	Negative
mutation /	
cytogenetics	
Assay	
Mouse	
Lymphoma Cells	
PMRA# 1161780	
Micronucleus	Negative
Assay	
Mouse	
PMRA# 1161783	

Table III.2 Toxicological Points of Departure for Use in Human Health Risk Assessment for Glyphosate Acid, AMPA, N-acetyl glyphosate and N-acetyl AMPA

	RfD	Study NOAEL (or LOAEL)	CAF or Target MOE and Rationale
ARfD (General	1.0	NOAEL = 100 mg/kg bw/day	CAF = 100
Population)	mg/kg	Rabbit developmental toxicity study	PCPA factor <sup>1</sup> =
	bw	(Increased incidence of diarrhea: few/no feces, staining in genital area.)	1-fold
ARfD (female	0.5	NOAEL = 150 mg/kg bw/day (for fetal cardiovascular	CAF = 300
13-49 years of	mg/kg	malformations)	PCPA factor =
age)	bw	Rabbit developmental toxicity study (Increased incidence of fetal cardiovascular malformations.)	3-fold

	RfD	Study NOAEL (or LOAEL)	CAF or Target
			MOE and Rationale
ADI (All	0.3	NOAEL = $32/34$ mg/kg bw/day ( $3/9$ )	CAF/MOE =
Populations)	mg/kg	26-month Chronic/Carcinogenicity Study in Rats	100
<b>P</b>	bw/day	(No treatment-related effects were noted in this study. This was	PCPA factor =
	,	the highest (combined) NOAEL for the long-term toxicity	1-fold
		studies in rats. The lowest (conbined) LOAEL was 100 mg/kg	
Aggregate (All		bw/day based on reduction in body weight in male rats in the	Target MOE =
Durations and		interim sacrifice and increased incidences and severity of	100
Populations)		cellular alterations in the parotid and submandibular glands in a	
<b>P</b>		24-month chronic toxicity and carcinogenicity study in rats.	
		NOAELS/LOAELs are further supported by the NOAEL of 30	
		and LOAEL of 100 mg/kg bw/day in one-year studies in dogs.)	
Incidental Oral,	0.3	LOAEL = 30  mg/kg bw/day	Target MOE =
Short-term	mg/kg	90-Day Oral Study in Rats	100
Dermal and	bw/day	(Increased incidence and severity of cellular alteration in the	
Inhalation (All		parotid gland. This LOAEL was considered to be at the	
Populations)		threshold of toxicological adversity due to the mild nature of the	
		cellular alteration in the parotid glands at this dose level. As a	
		result, an uncertainty factor (UF <sub>L</sub> ) for extrapolating from a	
T	0.2	LOAEL to a NOAEL was not deemed necessary.)	T (MOE
Intermediate	0.3	NOAEL = $32/34$ mg/kg bw/day ( $\circlearrowleft/\updownarrow$ )	Target MOE =
and Long-term	mg/kg	26-month Chronic/Carcinogenicity Study in Rats	100
dermal,	bw/day	(No treatment-related effects were noted in this study. This was	
Inhalation, (All		the highest (combined) NOAEL for the long-term toxicity studies in rats. The lowest (combined) LOAEL was 100 mg/kg	
Populations)		bw/day based on reduction in body weight in male rats in the	
		interim sacrifice and increased incidences and severity of	
		cellular alterations in the parotid and submandibular glands in a	
		24-month chronic toxicity and carcinogenicity study in rats.	
		NOAELS/LOAELs are further supported by the NOAEL of 30	
		and LOAEL of 100 mg/kg bw/day in one-year studies in dogs.)	
Cancer		Low level of concern due to benign nature of tumours observed	
Assessment		at the limit dose and lack of oncogenicity in other studies	

PCPA factor = *Pest Control Products Act* factor

# Appendix IV Dietary Exposure and Risk Estimates for Glyphosate

Table IV.1 Dietary Exposure and Risk Estimates for Glyphosate

	MRL/Tolerance-Level							
Population Subgroup	Acute Dietary (95 <sup>th</sup> percentile) <sup>1</sup>				Chronic Dietary <sup>2</sup>			
	Food Only		Food + Water		Food Only		Food + Water	
	Exposure (mg/kg/day)	%ARfD	Exposure (mg/kg/day)	%ARfD	Exposure (mg/kg/day)	%ADI	Exposure (mg/kg/day)	%ADI
General Population	_	_	_	_	0.090925	28	0.095078	30
All Infants (< 1 year old)	0.310861	31	0.344347	34	0.125494	39	0.139108	44
Children 1-2 years old	0.435005	44	0.446406	45	0.218341	68	0.224507	70
Children 3-5 years old	0.401028	40	0.411654	41	0.213099	67	0.218872	68
Children 6-12 years old	0.283779	28	0.289644	29	0.147290	46	0.151272	47
Males <sup>3</sup> 13-19 years old	0.207897	21	0.210659	21				
Youth <sup>3</sup> 13-19 years old					0.090032	28	0.093034	29
Males <sup>3</sup> 20-49 years old	0.158854	16	0.176746	18				
Adults <sup>3</sup> 20-49 years old					0.073547	23	0.077423	24
Adults 50+ years old	0.116579	12	0.123514	12	0.058796	18	0.062875	20
Females 13-49 years old	0.146629	29	0.152714	31	0.068430	21	0.072290	23

<sup>&</sup>lt;sup>1</sup>Acute reference dose (ARfD) of 0.5 mg/kg bw applies to females 13-49 years old; ARfD of 1.0 mg/kg bw applies to population subgroups other than females 13-49 years old.

<sup>&</sup>lt;sup>2</sup>Acceptable daily intake (ADI) of 0.3 mg/kg bw/day applies to the general population and all population subgroups.

<sup>&</sup>lt;sup>3</sup>Due to a specific ARfD for females 13-49 years old, acute exposure and risk estimates for males 13-19 and 20-49 years old were calculated separately by using the appropriate ARfD. Acute exposure and risk estimations for youth 13-19 years old and adults 20-49 years were not applicable. This separation was not necessary for chronic exposure and risk estimations as the same ADI applies to all population subgroups.

Α.			
Δn	pend	1IY	11
, ,		117	1 V

# **Appendix V** Food Residue Chemistry Summary

## V.1 Metabolism

#### V.1.1 General Considerations

Previously reviewed comparative studies have shown that there are no significant differences in the behaviour of aqueous solutions of glyphosate prepared from the acid form (in other words, technical glyphosate) and the different salts of glyphosate (for example, isopropylamine, ammonium or trimethylsulfonium salt). In these aqueous solutions, the glyphosate anion (in other words, the phosphonomethylglycine anion, denoted as PMG) and the cationic counterion exist as freely dissociated ions. Thus, with regard to the metabolic fate of the PMG moiety, all the glyphosate forms are considered to be equivalent when using <sup>14</sup>C-PMG radiolabelled material. The metabolism of the counterion is studied by using <sup>14</sup>C-counterion labelled test compound.

#### V.1.2 Animal Metabolism

## **Glyphosate**

Livestock (goats and hens) metabolism studies were conducted with <sup>14</sup>C-PMG or <sup>14</sup>C-TMS labelled glyphosate salts. TMS (trimethylsulfonium) is the cationic group of glyphosate-TMS, the trimethylsulfonium salt of glyphosate. The studies were previously reviewed and deemed adequate. It was concluded that the biotransformation and degradation pathways of glyphosate (the PMG moiety) in the goat and hen are similar, producing essentially unchanged PMG and aminomethylphosphonic acid (AMPA); these pathways were also found to be similar to those established in rat metabolism.

## N-acetylglyphosate

The metabolism of the metabolite *N*-acetylglyphosate, which is formed in the glyphosate *N*-acetyltransferase (GAT) crops (in other words, crops that were genetically modified to express the glyphosate *N*-acetyltransferase gene) treated with glyphosate, was also investigated in goats and poultry. The studies revealed that the molecule *N*-acetylglyphosate either remains unchanged or loses its *N*-acetyl group, forming parent glyphosate. Parent glyphosate is further metabolized into AMPA. To a certain extent *N*-acetyl AMPA was also formed, but was not detected in any tissue except in fat samples at low levels (average: 0.02 ppm in goat; 0.006 ppm in hen). AMPA was detected at low levels in milk, liver, fat, muscle and eggs.

#### V.1.3 Plant Metabolism

#### **Glyphosate**

The nature of glyphosate residues in plants has been investigated in a wide range of non-transgenic (conventional, glyphosate non-tolerant) crops (for example, wheat, grapes, corn, soybean and lemon) and in transgenic (glyphosate tolerant) crops containing the 5-enolpyruvylshikimate-3-phosphate synthase (EPSPS) gene and/or the glyphosate

oxidoreductase (GOX) gene (for example, soybean). The studies indicate that the uptake of glyphosate from soil is limited. The material that is taken up is readily translocated. Foliar applied glyphosate is readily absorbed and translocated throughout the trees or vines to the fruits. Conventional and transgenic crops containing EPSPS and/or GOX genes show a similar glyphosate metabolic pattern, producing mainly the parent compound (the PMG moiety) and the metabolite AMPA. However, in glyphosate-tolerant EPSPS/GOX crops, glyphosate was metabolized more rapidly to AMPA. For the most part, the ratio of glyphosate to AMPA is 9 to 1 but can approach 1 to 1 in a few cases (for example, soybeans and carrots).

## N-acetylglyphosate

The metabolic fate of <sup>14</sup>C-PMG labelled glyphosate has also been investigated in soybean, corn and canola plants genetically modified to express the GAT gene. The studies were previously reviewed and deemed adequate. These studies revealed that, whereas conventional and glyphosate-tolerant crops containing the EPSPS and/or the GOX genes show a similar metabolic pattern that consists mainly of parent compound and AMPA, in crops containing the GAT gene, the major metabolic pathway is different. The parent compound is extensively metabolised to *N*-acetylglyphosate; to a lower extent *N*-acetyl AMPA and AMPA are also formed.

#### V.1.4 Residue Definition

Based on metabolism studies summarized above, the PMRA has previously determined that the residue definition (RD) in all conventional crops and in transgenic crops containing the EPSPS and/or the GOX genes is comprised of glyphosate and the metabolite AMPA. The RD in genetically modified crops containing the GAT gene (in other words, soybeans, corn and canola) is the sum of glyphosate and the metabolites *N*-acetylglyphosate, AMPA and *N*-acetyl AMPA. The RD in animal commodities is the sum of glyphosate and the metabolites *N*-acetylglyphosate and AMPA. These RDs are used for both enforcement and dietary risk assessment purposes. No modification to the current RDs is proposed as the result of this re-evaluation, provided it is understood that all the metabolites included in the RDs are expressed as glyphosate (see Table VI.1). The residue of concern in drinking water for dietary risk assessment is defined as the sum of glyphosate and the metabolite AMPA. The acetylated metabolites are not included in the RD for drinking water because they are not formed in soil, in other words, *N*-acetylglyphosate is not applied to plants; it is a metabolite produced in GAT crops as a result of the application of glyphosate.

**Table V.1** Residue Definitions

Transgenic GAT Crops	Conventional and Transgenic EPSPS/GOX Crops	Animal Commodities	Drinking Water	
Residue Definition for E	nforcement of MRLs			
Sum of glyphosate,  N-acetylglyphosate,  AMPA and N-acetyl  AMPA, expressed as glyphosate <sup>1</sup>	Sum of glyphosate and AMPA, expressed as glyphosate l	Sum of glyphosate, <i>N</i> -acetylglyphosate and AMPA, expressed as glyphosate <sup>1</sup>	Not applicable	
Residue Definition for Risk Assessment				
Same as RD for enforcement	Same as RD for enforcement	Same as RD for enforcement	Sum of glyphosate and metabolite AMPA	

Molecular weight conversion factors (MWCF) for field trial residues: Glyphosate =  $0.8 \times N$ -Acetylglyphosate; 1.1  $\times N$ -Acetyl AMPA; 1.5  $\times$  AMPA.

# V.2 Analytical Methods

The analysis of glyphosate and its major metabolites is complicated by the polar nature of the residues (in other words, insoluble in most organic solvents) and their similarity in properties to naturally occurring compounds such as amino acids. Nonetheless, several single analyte analytical methods have been reported for the analysis of residues in plant materials, animal tissues, milk and eggs. The methods used in field trials were similar to, or the same as those reported as suitable for enforcement purposes. The methods generally involve aqueous extraction of residues, typically with dilute acid, clean-up on cation and anion exchange columns, separation using GC or high performance liquid chromatography (HPLC) and derivatization prior to detection. The derivatisation reaction varies with the chromatographic method used for separation (GC, HPLC) and detection system employed (FPD, fluorescence detector, UV, MS or MS/MS). Satisfactory recoveries at limits of quantitation (LOQs) in the range of 0.025-0.05 ppm for glyphosate and its major metabolites were reported for numerous commodities. Some of those analytical methods have been successfully validated for enforcement purposes and are listed in United States Environmental Protection Agency's pesticide analytical methods (PAM)-Volume II or in the index of residue analytical methods (RAM) pending compilation in PAM-Volume II. Multiresidue methods in PAM-Volume I Appendix I were found to be inadequate for enforcement purposes and glyphosate is not listed in CFIA's Volume 7: Multiresidue Analytical Method Manual.

## V.2.1 Supervised Residue Trial Analytical Methodology

Several single analyte analytical methods for the determination of the residues of glyphosate and its metabolites AMPA and the TMS cation in various plant and animal matrices have been previously reviewed and deemed adequate. Successfully validated methods are also available for the determination of glyphosate and its metabolites *N*-acetylglyphosate, AMPA and *N*-acetyl AMPA in GAT-soybean, GAT-corn and GAT-canola and in animal commodities. The analyses were performed using reverse phase HPLC and a tandem LC-MS/MS system operating with an electrospray interface (ESI) in positive ion mode detection. The LOQ in each matrix examined was 0.05 ppm for plant commodities and in the range of 0.025-0.05 ppm for animal commodities.

## V.2.2 Enforcement Analytical Methodology

The inter-laboratory validated data collection methods (see Section V.2.1) were determined to be acceptable for the enforcement of glyphosate MRLs including all the metabolites comprised in the residue definitions.

## V.2.3 Independent Laboratory Validation (ILV)

See Section V.2.1.

## V.2.4 Multi-Residue Analytical Methodology (MRM) Evaluation

Data from the Pestrak database (1990 and 2005) indicate that recoveries are not likely for glyphosate under USFDA PAM I Multiresidue Methods. *N*-acetylglyphosate was also tested according to Protocols A, B and C of the PAM I multiresidue methods. The test substance was not naturally fluorescent according to procedures outlined in Protocol A, and lacked suitable chromatographic properties according to the procedures outlined in Protocols B and C. Therefore, the multiresidue methods described in PAM I are not suitable also for the regulatory analysis of *N*-acetylglyphosate.

#### V.3 Food Residues

#### V.3.1 Storage Stability

# V.3.1.1 Storage Stability of Working Solutions in Analytical Methodology

The storage stability of working solutions of glyphosate and its metabolites reported as part of the analytical methodology studies (see Sections V.2.1, V.2.2 and V.2.3) was deemed adequate.

## V.3.1.2 Freezer Storage Stability

Glyphosate, AMPA – Reports on freezer storage stability of glyphosate and AMPA were previously reviewed for a variety of crops including soybean, soybean straw, wheat grain, sorghum grain, citrus fruits, grapes and bananas. It was concluded that glyphosate and AMPA (plant incorporated) appeared to be stable in the crops for the duration of the magnitude of residue (MOR) studies, which generally did not exceed 48 months. However, it was noted that the stability of AMPA in spiked samples was more matrix dependent, in other words, the residues remained stable in corn grain and tomatoes for up to 31 months, in soybean forage for up to 24 months, in sorghum straw for up to 9 months and in clover for only 6 months.

**N-acetylglyphosate**, **N-acetyl AMPA** – When stored at -20°C, residues of *N*-acetylglyphosate were stable for up to 12 months in soybean forage, seed and hay; corn green plant, forage and grain; and for 23 months in corn stover. Residues of *N*-acetyl AMPA were stable for at least 18 months in soybean forage, seed, and hay and for up to 23 months in corn green plant, forage, grain and stover. These stability periods were deemed adequate to support MOR studies.

# **V.3.2** Magnitude of Residue Studies

## **V.3.2.1 Supervised Residue Trial Studies**

Conventional and transgenic EPSPS/GOX crops – All data requirements for the magnitude of the residue in conventional and in transgenic EPSPS/GOX plants have been evaluated in past petitions and deemed adequate. The submitted data originated from a number of field trials conducted side-by-side with different glyphosate salt formulations on numerous crops. The data support a maximum seasonal rate of 6.2 kg a.e./ha in pre-emergent applications and 0.9 kg a.e./ha in pre-harvest applications for forage crops (PHI of 3-7 days) and all other crops (PHI of 7-14 days). It was concluded that the magnitude of the residues resulting from application of any of the formulations was comparable.

**Transgenic GAT crops** – Data on residues of glyphosate, N-acetylglyphosate, AMPA and N-acetyl AMPA in transgenic GAT-soybean, GAT-corn and GAT-canola support a combined maximum pre-emergent + post-emergent seasonal application rate of 6.98 kg a.e./ha and a PHI of 12-17 days for soybean seeds; 7.22 kg a.e./ha and a PHI of  $7 \pm 1$  days for corn grain; and 2.53 kg a.e./ha and a PHI of 6-8 days for canola seeds.

## V.3.2.2 Residue Decline Study

Residue decline studies were conducted concurrently with supervised residue trials. The studies were previously reviewed and deemed adequate to support the PHIs specified on the labels (see Section VI.3.2.1 above).

## **V.3.2.3** Confined Crop Rotation Trial Study

Confined rotational crop studies conducted with conventional, non-transgenic lettuce (leafy vegetable), wheat (cereal crop) and radish (root vegetable) using <sup>14</sup>C-PMG labelled glyphosate-trimesium were previously reviewed. These studies demonstrated similar metabolic pathways in all the studied secondary crops and showed that very low levels of the test compound were taken up by the plants. Similarly to the metabolism of glyphosate in primary crops, PMG and AMPA were the relevant major components of the radioactive residue found in rotational crops. The remaining radioactivity was largely incorporated into natural plant products. The studies were deemed adequate to support glyphosate label claims but no plant back intervals (PBIs) were specified on the labels. The PMRA concluded that, as glyphosate is registered for use as a "prior to planting" application on all crops (including rotated crops), no further plant back restrictions are required. Based on the same study, USEPA also concluded that the current language on glyphosate labels is sufficient with respect to plant back restrictions and that further plant back restrictions were not necessary.

## V.3.2.4 Field Crop Rotation Trial Study

Conclusions from Section V.3.2.3 (above) waive the requirement for a field crop rotation trial study.

#### V.3.2.5 Processed Food/Feed

Processing studies were reviewed with past petitions for residues of glyphosate and AMPA in processed fractions of conventional or transgenic EPSPS/GOX soybean (hulls, meal, crude oil, refined oil, soapstock and aspirated grain fractions), wheat (bran, short, middlings, flour and aspirated grain fractions), barley (malt and beer), and canola (cake and oil). These crops are representative of all pre-harvest uses of glyphosate on crops that can be processed (in other words, soybean, canola, flax, wheat, barley and oats). Processing studies were also previously reviewed for residues of glyphosate, *N*-acetylglyphosate, AMPA and *N*-acetyl AMPA in processed fractions of transgenic GAT-soybean, GAT-corn and GAT-canola. The use of experimental processing factors as a refinement was not necessary at this time; default processing factors were used in the exposure assessment.

## V.3.2.6 Residue Data for Crops Used as Livestock Feed

Residue data for crops used as livestock feed have been previously reviewed. The data were used for the establishment of MRLs in animal commodities.

## V.3.2.7 Livestock, Poultry, Egg and Milk Residue Data

Dairy cow, laying hen and swine feeding studies conducted with conventional and/or transgenic EPSPS/GOX crops have been previously reviewed and deemed adequate to support MRLs for residues of glyphosate, AMPA and TMS cation in livestock and dairy commodities. As MRLs for residues of the TMS cation are being proposed for revocation (see Section V.4), considerations related to this metabolite are not included in this discussion. Given that GAT crops (soybean, corn and canola) treated with glyphosate may be used as feed, livestock could be exposed not only to glyphosate and AMPA, but also to the new metabolites typical for these genetically modified varieties, namely N-acetylglyphosate and N-acetyl AMPA. Therefore, based on metabolism studies of N-acetylglyphosate in livestock, the residue definition (RD) for both enforcement and risk assessment of glyphosate residues in livestock has been amended in past petitions in order to take into account the possible presence of N-acetylglyphosate and N-acetyl AMPA. As N-acetyl AMPA was found to be a minor component of the residue in animal commodities, the RD was revised from glyphosate and AMPA, to glyphosate and the metabolites N-acetylglyphosate and AMPA, expressed as glyphosate. Based on results of livestock feeding studies conducted with GAT crops, the maximum theoretical dietary burden (MTDB) and consequently MRLs in livestock commodities were revised to the current status.

# V.4 Data Gaps

Sufficient information was available to adequately assess the dietary exposure and risk from exposure to glyphosate (all registered, equivalent salt formulations). Given that all uses of glyphosate-TMS were voluntarily discontinued, risk assessments for glyphosate-TMS were not conducted. No deficiencies were identified in the residue chemistry database from previous PMRA reviews. No further data are required.

# Appendix VI Supplemental Maximum Residue Limit Information, International Situation and Trade Implications

Maximum Residue Limits (MRLs) may vary from one country to another for a number of reasons, including differences in pesticide use patterns and the locations of the field crop trials used to generate residue chemistry data. For animal commodities, differences in MRLs can be due to different livestock feed items and practices.

## VI.1 Canadian MRLs for Food Commodities

MRLs have been specified for residues of glyphosate including the metabolite AMPA in/on registered conventional and transgenic EPSPS/GOX genes containing crops as well as for residues of glyphosate including the metabolites N-acetylglyphosate, AMPA and N-acetyl AMPA in/on transgenic GAT gene containing crops (in other words, corn, canola and soybeans). MRLs have also been specified for residues of glyphosate including the metabolites Nacetylglyphosate and AMPA in animal commodities. Separate MRLs have been specified for residues of the TMS cation (resulting from the use of glyphosate-trimesium) in plant as well as in animal commodities. PMRA's decision to regulate the TMS cation (detected as dimethyl sulfide and reported as TMS cation) separately was based on the fact that glyphosate-trimesium demonstrates a higher toxicity profile than the other glyphosate salts and, contrary to the counterions of the latter, the TMS cation is not a naturally occurring compound and leaves residues above the general regulation limit of 0.1 ppm [see Table VI.1]. Residues in/on all other crops appearing on the registered labels are regulated under Subsection B.15.002(1) of the Food and Drugs Regulations not to exceed 0.1 ppm (General MRL) for glyphosate (including metabolites) and 0.1 ppm for the TMS cation. Given that all glyphosate-trimesium (GPT) containing products have been discontinued, it is proposed that all MRLs for the TMS cation be revoked.

Table VI.1 Canadian Maximum Residue Limits

	MRL (J	ppm)
Commodity	Glyphosate (Including Metabolites)	TMS Cation
Oat milling fractions (excluding flour)	35	15
Rapeseeds (canola)	20	10
Dry soybeans	20	13
Oats	15	10
Barley milling fractions (excluding flour)	15	*
Wheat milling fractions (excluding flour)	15	*
Barley	10	15
Sugar beet roots	10	*
Borage seeds	10	*
Cuphea seeds	10	*
Echium seeds	10	*
Gold pleasure seeds	10	*

	MRL (ppm)			
Commodity	Glyphosate (Including Metabolites)	TMS Cation		
Hare's ear mustard seeds	10	*		
Milkweed seeds	10	*		
Mustard seeds (condiment type)	10	*		
Mustard seeds (oilseed type)	10	*		
Oil radish seeds	10	*		
Poppy seeds	10	*		
Sesame seeds	10	*		
Sweet rocket seeds	10	*		
Peas	5.0	3.0		
Wheat	5.0	3.0		
Beans	4.0	1.0		
Dry lentils	4.0	1.5		
Flax seeds	3.0	3.0		
Field corn, sweet corn kernel plus cob with husks	3.0	*		
Kidney of cattle, goats, hogs, horses and sheep	2.0	1.0		
Kidney of poultry	2.0	0.1		
Asparagus	0.5	*		
Liver of cattle, goats, hogs, horses and sheep	0.2	0.5		
Liver of poultry	0.2	0.1		
Fat of cattle, goats, hogs, horses, poultry and sheep	0.15	*		
Eggs	0.08	0.02		
Meat of cattle, goats, hogs, horses and sheep	0.08	0.5		
Meat of poultry	0.08	0.05		
Milk	0.08	0.5		
Meet byproducts of cattle, goats, hogs, horses and sheep	*	0.5		
All other crops appearing on the registered labels	*	*		

<sup>\*</sup> Regulated under Subsection B.15.002(1) of the Food and Drugs Regulations not to exceed 0.1 ppm.

### **VI.2** International Regulatory Status

**United States** – In the United States, glyphosate is registered for use on a variety of fruit, vegetable and field crops as well as for aquatic and terrestrial non-food uses. Glyphosate is also registered for use on transgenic crop varieties such as canola, corn, cotton, soybeans, sugar beets and wheat. The registered forms of glyphosate include: glyphosate acid; glyphosate, isopropylamine salt; glyphosate, ethanolamine salt; glyphosate, sodium salt; glyphosate, potassium salt; glyphosate, ammonium salt; glyphosate, diammonium salt; and glyphosate, dimethylammonium salt. Glyphosate-trimesium (GPT, in other words, sulfosate or glyphosate-TMS) is not currently included in any pesticide products actively registered in the United States,

and is not, therefore, included in the current USEPA registration review program for glyphosate active ingredient. With regard to exposure and risk assessment, the USEPA considers all these active compounds as being equivalent, with glyphosate acid as the common moiety. Tolerances [see Table VI.2] are currently established under 40 CFR §180.364 for:

- a) Residues of glyphosate, including its metabolites and degradates in/on registered conventional crops and transgenic EPSPS/GOX crops, resulting from the application of all registered forms of glyphosate. Compliance with those tolerance levels is to be determined by measuring only glyphosate (*N*-[phosphonomethyl] glycine). The USEPA determined that, based on toxicological considerations, the metabolite AMPA need not be regulated regardless of levels observed in food or feeds.
- b) Residues of glyphosate, including its metabolites and degradates in/on registered transgenic GAT crops and in animal commodities, resulting from the application of all registered forms of glyphosate. Compliance with those tolerance levels is to be determined by measuring only glyphosate and its metabolite *N* acetylglyphosate calculated as the stoichiometric equivalent of glyphosate. The metabolite *N* acetylglyphosate is considered to be equally toxic as glyphosate. The metabolite *N*-acetyl AMPA, which is also formed in transgenic GAT crops, was excluded as residue of concern based on residue and toxicity considerations. However, the USEPA noted that the decision not to regulate AMPA and *N*-acetyl AMPA, regardless of levels observed in foods or feeds, may be revisited during the registration review process.

**JMPR/Codex** – Codex MRLs have been established in/on a range of plant commodities as well as in commodities of animal origin (see Table VI.2). The residue definitions (RDs) for compliance with MRLs are the same as those used by the USEPA for both transgenic GAT crops (in other words, the RDs exclude the metabolites AMPA and *N*-acetyl AMPA) and for conventional and transgenic non-GAT crops (in other words, the RDs exclude the metabolite AMPA). However, the residue for dietary risk assessment for plant (genetically modified or not) and animal commodities is defined as the sum of glyphosate, *N*-acetylglyphosate, AMPA and *N*-acetyl AMPA, expressed as glyphosate. This RD is the same as the one used by the PMRA for both enforcement of MRLs and dietary risk assessment for transgenic GAT crops. Note that for risk assessment the PMRA excludes the acetylated metabolites from RDs in non-GAT crops (except corn, soybean and canola) as well as *N*-acetyl AMPA from RDs in animal commodities. There are no Codex MRLs for the TMS cation of glyphosate-trimesium.

EU – Glyphosate (including glyphosate-trimesium, in other words, sulfosate or glyphosate-TMS) has been approved for use in EU countries (in other words, is included in Annex I to Council Directive 91/414/EEC) until 12/31/15. The residue definitions for enforcement and risk assessment have recently been amended to accommodate new varieties of genetically modified (in other words, GAT gene-containing) soybeans and corn imported from the United States. For enforcement, the RD is expressed as glyphosate per se in all crops including transgenic GAT crops and in animal commodities. For dietary risk assessment, the RD is expressed as the sum of glyphosate, *N*-acetylglyphosate, AMPA and *N*-acetyl AMPA, calculated as glyphosate for all plant commodities (including non-GAT crops) as well as for commodities of animal origin. No special consideration has been given to the TMS cation of glyphosate-trimesium with regard to the residue definition or MRLs, but a separate risk assessment has been conducted for glyphosate-TMS. Glyphosate-TMS has a lower ADI compared to the other glyphosate salts.

The residue definitions (see Table VI.3) and tolerance levels or MRLs (see Table VI.2) for a variety of commodities are not harmonized across the different regulatory jurisdictions.

Table VI.2 Canadian Maximum Residue Limits and International Tolerances / Maximum Residue Limits for Glyphosate

Commodity	CAN MRL <sup>1</sup> (ppm)	United States Tolerance <sup>2</sup> (ppm)	Codex MRL <sup>3</sup> (ppm)
Acerola	_	0.2	_
Alfalfa fodder	_	400 (Group 18)	500
Alfalfa, seed	_	0.5	
Almond, hulls	_	25	_
Aloe vera	_	0.5	_
Ambarella	_	0.2	
Animal feed, nongrass, group 18	_	400	_
Artichoke, globe	_	0.2	
Asparagus	0.5	0.5	
Atemoya	_	0.2	_
Avocado	_	0.2	_
Bamboo, shoots	_	0.2	_
Banana	_	0.2	0.05**
Barley	10	30 (Group 15, except field corn, popcorn, rice, sweet corn, and wild rice)	30 (Group 15)
Barley, bran	_	30 (Group 15, except field corn, popcorn, rice, sweet corn, and wild rice)	
Barley milling fractions, except flour	15	_	_
Barley straw and fodder, dry	_	_	400
Bean fodder	_	_	200
Beans	4.0	5.0 (Group 6, except soybean and dry pea)	2.0 (dry)
Beat, sugar	10	10	_
Beet, sugar, dried pulp	_	25	_
Beet, sugar, roots	_	10	_
Beet, sugar, tops	_	10	_
Berry group 13	_	0.2	_
Betelnut	_	1.0	_
Biriba	_	0.2	_
Blimbe	_	0.2	_
Borage, seed	10	_	_
		1	

Commodity	CAN MRL <sup>1</sup> (ppm)	United States Tolerance <sup>2</sup> (ppm)	Codex MRL <sup>3</sup> (ppm)
Breadfruit	_	0.2	_
Cacao bean, bean	_	0.2	_
Cactus, fruit	_	0.5	_
Cactus, pads	_	0.5	_
Canistel	_	0.2	_
Canola, seed	20	20	20 (Rapeseed)
Carrot	_	5.0	_
Chaya	_	1.0	_
Cherimoya	_	0.2	_
Citrus, dried pulp	_	1.5	_
Coconut	_	0.1	_
Coffee, bean, green	_	1.0	_
Corn, field, forage	_	13	_
Corn, field, grain	3.0	5.0	5.0
Corn, field, stover	_	100	_
Corn, fodder, dry	_	_	150
Corn, pop, grain		0.1	5.0
Corn, sweet, kernel plus cob with husk removed	3.0	3.5	5.0
Cotton, gin byproducts	_	210	_
Cotton, undelinted seed	_	_	40
Cuphea seeds	10	_	_
Custard apple	_	0.2	_
Date, dried fruit	_	0.2	_
Dokudami	_	2.0	_
Durian	_	0.2	_
Echium seeds	10	_	_
Epazote	_	1.3	_
Feijoa	_	0.2	_
Fig	_	0.2	_
Fish	_	0.25	_
Flax, seed	3.0	_	_
Fruit, citrus, group 10-10	_	0.5	_
Fruit, pome, group 11-10	_	0.2	_
Fruit, stone, group 12	_	0.2	_
Galangal, roots	_	0.2	_
Ginger, white, flower	_	0.2	_
Gold pleasure seeds	10	_	_
Gourd, buffalo, seed	_	0.1	_
Governor's plum	_	0.2	_
Gow kee, leaves	-	0.2	_
Grain, cereal, forage, fodder and straw, group 16, except field corn, forage and field corn and stover		100	_

Commodity	CAN MRL <sup>1</sup> (ppm)	United States	Codex MRL <sup>3</sup>
		Tolerance <sup>2</sup> (ppm)	(ppm)
Grain, cereal, group 15, except field corn, popcorn, rice, sweet corn and wild rice	Barley: 10 Corn (field and sweet): 3 Oat: 15 Sorghum (grain): 30 Wheat (grain): 5	30 (Group 15, except field corn, popcorn, rice, sweet corn, and wild rice)	30 (except corn and rice)
Grape	_	0.2	_
Grass, forage, fodder and hay, group 17	_	300	500
Guava	_	0.2	_
Hare's ear mustard seeds	10	_	_
Herbs subgroup 19A	_	0.2	_
Hop, dried cones	_	7.0	_
Ilama	_	0.2	_
Imbe	_	0.2	_
Imbu	_	0.2	_
Jaboticaba	_	0.2	_
Jackfruit	_	0.2	
Kava, roots	_	0.2	
Kenaf, forage	_	200	_
Lentils	4.0	5.0 (Group 6, except soybean and dry pea)	No Codex MRL (proposed EU MRL of 10 or 15 ppm, based on a single high residue value of 8.88 ppm whereas the rest of the residue trial values were in the range 0.5-4.17 ppm)
Leucaena, forage	_	200	_
Longan		0.2	
Lychee		0.2	
Mamey apple	_	0.2	_
Mango		0.2	_
Mangosteen		0.2	_
Marmaladebox	_	0.2	
Mikweed seeds	10	_	_
Mioga, flower		0.2	_
Mustard, seed	10 (both condiment and oilseed types)	_	_
Noni	_	0.20	_
Nut, pine	_	1.0	_
Nut, tree, group 14		1.0	

Commodity	CAN MRL <sup>1</sup> (ppm)	United States Tolerance <sup>2</sup> (ppm)	Codex MRL <sup>3</sup> (ppm)
Oats	15	30 (Group 15, except field corn, popcorn, rice, sweet corn, and wild rice)	30 (group 15)
Oats milling fractions	35 (excluding flour)	30 (Group 15, except field corn, popcorn, rice, sweet corn, and wild rice)	-
Oat straw and fodder, dry	_	_	100
Oil radish seeds	10	_	_
Oilseeds, group 20, except canola	_	40	_
Okra	_	0.5	_
Olive	_	0.2	
Oregano, Mexican, leaves	_	2.0	_
Palm heart	_	0.2	
Palm heart, leaves	_	0.2	
Palm, oil	_	0.1	_
Papaya	_	0.2	_
Papaya, mountain	_	0.2	_
Passionfruit	_	0.2	_
Pawpaw	_	0.2	_
Pea hay or pea fodder (dry)	_	_	500
Peas	5.0	5.0 (Group 6, except soybean and dry pea)	-
Peas, dry	_	8.0	5.0
Peanut	_	0.1	_
Peanut, hay	_	0.5	_
Pepper leaf, fresh leaves	_	0.2	_
Peppermint, tops	_	200	_
Perilla, tops	_	1.8	_
Persimmon	_	0.2	_
Pineapple	_	0.1	_
Pistachio	_	1.0	_
Pomegranate	_	0.2	_
Poppy seeds	10	7.0 (Subgroup 19B)	_
Pulasan	_	0.2	_
Quinoa, grain	_	5.0	_
Rambutan	_	0.2	
Rice, grain	_	0.1	_
Rice, wild, grain	_	0.1	_
Rose apple	_	0.2	_
Sapodilla	_	0.2	_

Commodity	CAN MRL <sup>1</sup> (ppm)	United States Tolerance <sup>2</sup> (ppm)	Codex MRL <sup>3</sup> (ppm)
Sapote, black	_	0.2	
Sapote, mamey	_	0.2	_
Sapote, white	_	0.2	_
Sesame, seed	10	_	_
Shellfish	_	3.0	
Sorghum straw and fodder, dry	_	_	50
Soursop	_	0.2	_
Soybean, dry	20	20 (seed)	20
Soybean, forage	_	100	_
Soybean, hay	_	200	_
Soybean, hulls	_	120	_
Spanish lime	_	0.2	_
Spearmint, tops	_	200	_
Spice subgroup 19B	10 (poppy seeds)	7.0	_
Star apple	_	0.2	_
Starfruit	_	0.2	_
Stevia, dried leaves	_	1.0	_
Strawberry	*	_	_
Sugar apple	_	0.2	_
Sugarcane, cane	_	2.0	2.0
Sugarcane, molasses	_	30	10
Sunflower, seed	_	_	7
Surinam cherry	_	0.2	_
Sweet potato	_	3.0	_
Sweet rocket seeds	10	_	_
Tamarind	_	0.2	_
Tea, dried	_	1.0	_
Tea, instant	_	7.0	_
Teff, forage	_	100	
Teff, grain	_	5.0	
Teff, hay	_	100	_
Ti, leaves	_	0.2	_
Ti, roots	_	0.2	_
Ugli fruit	_	0.5	_
Vegetable, bulb, group 3-07	_	0.2	_
Vegetable, cucurbit, group 9	_	0.5	_
Vegetable, foliage of legume, subgroup 7A, except soybean	_	0.2	_
Vegetable, fruiting, group 8-10 (except okra)	_	0.1	_
Vegetable, leafy, brassica, group 5	_	0.2	
Vegetable, leafy, except brassica, group 4		0.2	

Commodity	CAN MRL <sup>1</sup> (ppm)	United States Tolerance <sup>2</sup> (ppm)	Codex MRL <sup>3</sup> (ppm)
Vegetable, leaves of root and tuber, group 2,	_	0.2	_
except sugar beet tops		0.2	
Vegetable, legume, group 6 except soybean and	_	5.0	_
dry pea			
Vegetable, root and tuber, group 1, except carrot, sweet potato and sugar beet	_	0.2	_
Wasabi, roots		0.2	
Water spinach, tops	<del>_</del>	0.2	
Water spinach, tops Watercress, upland	<u> </u>		_
· •		0.2	_
Wax jambu		0.2	_
Wheat	5.0	30 (Group 15, except field corn, popcorn, rice, sweet corn, and wild rice)	30 (Group 15)
Wheat bran	_	30 (Group 15, except field corn, popcorn, rice, sweet corn, and wild rice)	20 (unprocessed)
Wheat milling fractions	15 (excluding flour)	30 (Group 15, except field corn, popcorn, rice, sweet corn, and wild rice)	_
Wheat straw and fodder, dry	_	_	300
Yacon, tuber	_	0.2	_
Edible offal of pigs	_	_	0.5
Edible offal of poultry	_		0.5
Egg	0.08	0.05	0.05**
	0.06	0.03	0.05
Fat of cattle, goats, hogs, horses, sheep and poultry	0.15	_	_
Kidney of cattle, goats, hogs, horses, sheep and poultry	2.0	_	5.0 (mammalian except pigs)
Liver of cattle, goats, hogs, horses, sheep and poultry	0.2	_	5.0 (mammalian except pigs)
Meat byproducts of cattle, goats, hogs, horses and sheep	*	5.0	0.05** (from mammals other than marine mammals)
Meat byproducts of poultry	*	1.0	_
Meat of cattle, goats, hogs, horses and sheep	0.08	_	0.05** (from mammals other than marine mammals)
Meat of poultry	0.08	0.10	0.05**

<sup>\*</sup>Regulated under B.15.002(1) of the Food and Drugs Regulations not to exceed 0.1 ppm.

Table VI.3 Comparison of Residue Definitions derived by Canada, United States, JMPR/Codex and European Union

Commodity	Canada	<b>United States</b>	JMPR/Codex	European Union				
Residue Definition	Residue Definition for Enforcement of MRLs/Tolerances							
Transgenic GAT crops	Sum of glyphosate,  N-acetylglyphosate,  AMPA and N-acetyl  AMPA, expressed as  glyphosate <sup>1</sup>	Sum of glyphosate and N-acetyl- glyphosate, expressed as glyphosate <sup>1</sup>	Same as United States	Glyphosate				
Conventional and transgenic EPSPS/GOX crops	Sum of glyphosate and AMPA, expressed as glyphosate <sup>1</sup>	Glyphosate	Same as United States					
Animal commodities	Sum of glyphosate, N-acetylglyphosate and AMPA, expressed as glyphosate <sup>1</sup>	Sum of glyphosate and N-acetyl- glyphosate, expressed as glyphosate <sup>1</sup>	Same as United States					
Residue Definition	on for Risk Assessment							
Transgenic GAT crops	Sum of glyphosate, N-acetylglyphosate, AMPA and N-acetyl AMPA, expressed as glyphosate <sup>1</sup>	Sum of glyphosate and N-acetyl- glyphosate, expressed as glyphosate <sup>1</sup>	Sum of glyphosate, N-acetylglyphosate, AMPA and N-acetyl AMPA, expressed as glyphosate <sup>1</sup>	Same as JMPR/Codex				
Conventional and transgenic EPSPS/GOX crops	Sum of glyphosate and AMPA, expressed as glyphosate <sup>1</sup>	Glyphosate						
Animal commodities	Sum of glyphosate,  N-acetylglyphosate and AMPA, expressed as glyphosate <sup>1</sup>	Sum of glyphosate and N-acetyl- glyphosate, expressed as glyphosate <sup>1</sup>						

Molecular weight conversion factors (MWCF) for field trial residues: glyphosate =  $0.8 \times N$ -Acetylglyphosate;  $1.1 \times N$ -Acetyl AMPA;  $1.5 \times AMPA$ .

<sup>\*\*</sup>At or about the limit of determination.

<sup>1</sup> Maximum Residue Limits for Pesticides webpage as of 12/10/13.

<sup>&</sup>lt;sup>2</sup>Electronic Code of Federal Regulations.

 $<sup>\</sup>frac{3}{2}$  Codex Alimentarius webpage as of 12/10/13.

### Appendix VII Agricultural Mixer/Loader/Applicator and Postapplication Risk Assessment

Table VII.1 Commercial Mixer/Loader/Applicator Exposure and Risk Assessment

Application Equipment	Scenario	Max. Rate	Area Treated per Day	Dermal Exposure <sup>1</sup> (mg/kg bw/day)	Inhalation Exposure <sup>2</sup> (mg/kg bw/day)	Dermal MOE <sup>3</sup>	Inhalation MOE <sup>3</sup>	Combined MOE <sup>4</sup>
<b>Baseline PPE:</b>	Open M/L,	Single La	iyer					
Groundboom (custom)	MLA	4.320 kg/ha	360 ha/day	0.060848	0.046294	490	650	280
Aerial	ML	4.320	536	0.059208	0.046310	510	650	280
Acitai	A	kg/ha	ha/day	0.011184	0.002026	2700	15000	2300
Airblast	MLA	4.320 kg/ha	20 ha/day	0.037988	0.007992	790	3800	650
Mechanically pressurized handgun	MLA	0.0096 kg/L	3800 L/day	0.101879	0.068856	290	440	180
Backpack	MLA	0.022 kg/L	150 L/day	0.008822	0.002515	3400	12000	2600
Cut stump application	MLA	0.36 kg/L	150 L/day	0.025471	0.030510	1200	980	540
ROW Sprayer	MLA	0.0096 kg/L	3800 L/day	0.016848	0.003010	1781	9968	1511

M/L = mix/load, A = apply, ATPD = area treated per day, MOE = margin of exposure, ROW = right-of-way

Table VII.2 Mixer/Loader Tree Injection Exposure and Risk Assessment

Application Equipment	Max Rate (g/cm) <sup>1</sup>	Amount Handled per Day (kg a.i.) <sup>2</sup>	Dermal Dose (mg/kg/day) <sup>3</sup>	Inhalation Dose (mg/kg/day) <sup>4</sup>	Dermal MOE <sup>5</sup>	Inhalation MOE <sup>5</sup>	Combined MOE <sup>6</sup>	
Baseline PPE: Open M/L, single layer								
Injection	0.0364	0.1456	$3.46 \times 10^{-6}$	$2.91 \times 10^{-6}$	8700000	10000000	4700000	

MOE = margin of exposure

Dermal exposure (mg/kg bw/day) = (dermal unit exposure × ATPD × maximum application rate × 4% dermal absorption)/80 kg body weight

Inhalation exposure (mg/kg bw/day) = (inhalation unit exposure × ATPD × maximum application rate)/80 kg body weight

Based on a NOAEL of 30 mg/kg bw/day, target = 100

<sup>4</sup> Combined MOE = 1/[1/dermal MOE + 1/inhalation MOE]

<sup>&</sup>lt;sup>1</sup> Maximum application rate: 0.182 g/5 cm depth breast height (dbh) = 0.0364 g per cm depth breast height (dbh).

<sup>&</sup>lt;sup>2</sup> Amount handled per day: 0.0364 g/cm × 20 cm (max dbh) × 200 (maximum number of trees treated per day) × 0.001 (g to kg conversion).

<sup>&</sup>lt;sup>3</sup> Dermal Exposure (mg/kg bw/day) = (Amount handled per day (kg) × Dermal Unit Exposure ( $\mu$ g/kg a.i.) × 4% dermal absorption)/80 kg body weight.

<sup>&</sup>lt;sup>4</sup> Inhalation Exposure (mg/kg bw/day) = (Amount handled per day (kg) × Inhalation Unit Exposure ( $\mu$ g/kg a.i.))/80 kg body weight.

<sup>&</sup>lt;sup>5</sup> Based on a NOAEL of 30 mg/kg/day, target MOE = 100.

<sup>&</sup>lt;sup>6</sup> Combined MOE = 1/[1/dermal MOE + 1/inhalation MOE].

Table VII.3 Commercial Postapplication Exposure and Risk Assessment

Crop	Activity	TC <sup>1</sup> (cm <sup>2</sup> /hr)	Rate (kg a.i./ha)	Number of Applica- tions per Year	Interval Between Applications (Days)	MOE <sup>2</sup> (Day 0)	REI <sup>3</sup>
USC 4					( == (  == (  == (  == (  == (  == ( = ( == ( == ( == ( == ( == ( == ( == ( == ( == ( == ( == ( == ( =		
	Weeding (hand), grading/tagging	100				4700	
Forestry	Transplanting Scouting	230 580	4.320	2	7	2000 810	12 hours
	Irrigation (hand set)	1750				270	
USC 7							
Canola (Roundup ready) seed production	Scouting	1100	0.902	2	5	1900	12 hours
USC 13	11 /1 15	<b>5</b> 0		T		<b>7</b> 000	
Pearl Millet	Weeding (hand) Scouting	70 1100	4.320	3	7	5800 370	12 hours
Forage grasses	Weeding (hand) Scouting	70 1100	4.320	4	7	5500 350	12 hours
and legume	Irrigation (hand set)	1750	4.320	4	/	220	12 Hours
	Scouting	1100				430	
Pasture	Irrigation (hand set)	1750	4.320	2	7	2670	12 hours
Apple	Weeding (hand), orchard maintenance	100	4.320	3	7	4100	12 hours
	Transplanting Scouting	230 580				1800 700	
USC 14							
	Weeding (hand)	70				5500	
Corn (sweet)	Scouting (full foliage)	1100	4.320	4	7	350	12 hours
	Irrigation (hand set)	1750				220	
	Scouting	1100				330	
Dry Beans	Irrigation (hand set)	1750	4.320	6	7	210	12 hours
Lentils	Weeding (hand) Scouting	70 1100	4.320	3	7	5800 370	12 hours
Sorghum	Weeding (hand) Scouting	70	4.320	3	7	5800 1900	12 hours
	Weeding (hand)	70				5800	
	Scouting	210				1900	
	Transplanting	230				1800	
Asparagus	Irrigation (hand set)	1750	4.320	3	7	230	12 hours

Сгор	Activity	TC <sup>1</sup> (cm <sup>2</sup> /hr)	Rate (kg a.i./ha)	Number of Applica- tions per Year	Interval Between Applications (Days)	MOE <sup>2</sup> (Day 0)	REI <sup>3</sup>
USC 14 (continu	ied)			•	, v ,		
	Weeding (hand)	70				32000	
	Scouting	210				11000	
Ginseng	Transplanting	230	0.902	2	7	9800	12 hours
	Irrigation (hand set)	1750				1300	
	Weeding (hand)	70				5500	
Strawberry	Scouting	210	4.320	4	7	1800	12 hours
	Transplanting	230				1700	
	Transplanting	230				1800	
Blueberry (highbush)	Scouting, weeding (hand), bird/frost control	640	4.320	3	7	640	12 hours
	Irrigation (hand set)	1750				230	
	Weeding (hand)	70				5800	
Blueberry	Scouting	1100	4.320	3	7	370	12 hours
(lowbush)	Irrigation (hand set)	1750				230	12 110015
	Weeding (hand)	70	4.320			6700	
Cranberry	Transplanting	230		2	7	2000	12 hours
	Scouting	1100 230				430 1800	
Grapes	Transplanting Scouting, Weeding (hand), Bird control	640	4.320	3	7	640	12 hours
	Irrigation (hand set)	1750				230	
Filberts or	Orchard maintenance	100	4.320	3	7	4100	12 hours
Hazelnuts	Transplanting	230	7.520	,	,	1800	12 110013
	Scouting	580				700	
Walnut,	Orchard maintenance, weeding (hand)	100				4700	
Chestnut,	Transplanting	230	4.320	2	7	2000	12 hours
Japanese heartnut	Scouting	580				810	
USC 7, 13, 14	• 						
Soybeans (and	Weeding (hand)	70				5200	
GPS tolerant soybeans	Scouting	1100	4.320	6	7	330	12 hours
Canola (and GPS tolerant canola)	Scouting	1100	4.320	5	7	340	12 hours
Flax	Scouting	1100	4.320	3	7	370	12 hours

Crop	Activity	TC <sup>1</sup> (cm <sup>2</sup> /hr)	Rate (kg a.i./ha)	Number of Applica- tions per Year	Interval Between Applications (Days)	MOE <sup>2</sup> (Day 0)	REI <sup>3</sup>
USC 7, 13, 14 (co	ontinued)						
	Weeding (hand)	70				13000	
Corn (and GPS	Scouting	1100	1.800	4	7	830	12 hours
tolerant corn)	Irrigation (hand	1750	1.000	4	/	520	12 Hours
	set)						
	Weeding (hand)	70				5800	
Mustard	Scouting	210	4.220	2	-	1900	10.1
(yellow/white,	Transplanting	230	4.320	3	7	1800	12 hours
brown, oriental)	Irrigation (hand set)	1750				230	
Sugar Beets	Weeding (hand), thinning	70	4.320	3	7	5800	12 hours
2	Scouting	210			·	1900	
	Scouting	1100				630	
Summer Fallow	Irrigation (hand set)	1750	4.320	1	n/a	400	12 hours
USC 13, 14	<u> </u>			•			
	Weeding (hand)	70				5500	
Wheat, Barley, Oats	Scouting	1100	4.320	4	7	350	12 hours
Rye	Weeding (hand)	70	0.902	1	n/a	48000	12 hours
	Scouting	1100				3000	
	Weeding (hand)	70				5800	
Peas	Scouting	1100	4.320	3	7	370	12 hours
	Irrigation (hand set)	1750				230	
Sugar beets (Roundup	Weeding (hand), thinning	70	0.902	4	10	31000	12 hours
ready)	Scouting	210				10000	
GI : I	Weeding (hand)	70				5800	
Chickpeas,	Scouting	1100	4 220	2	7	370	12 harra
Lupin (dried), Fava bean (dried)	Irrigation (hand set)	1750	4.320	3	/	230	12 hours
Apricot, Cherry (sweet/sour), Peaches,	Orchard maintenance, propping, bird control, weeding (hand)	100	4.320	3	7	4100	12 hours
Plums, Pears	Transplanting	230				1800	12 hours
	Scouting	580				700	12 hours
USC 16				·			
Non-cropland	Scouting	1100				370	12 hours
and industrial uses	Irrigation (hand set)	1750	4.320	3	7	230	12 110013
Recreational and public areas	See residential asso	essment					

Crop	Activity	TC <sup>1</sup> (cm <sup>2</sup> /hr)	Rate (kg a.i./ha)	Number of Applica- tions per Year	Interval Between Applications (Days)	MOE <sup>2</sup> (Day 0)	REI <sup>3</sup>
USC 4, 27							
Shelterbelts, Nursery stock, Woody	All activities except irrigation	230				1700	
ornamentals, short rotation intensive culture	Irrigation (hand set)	1750	4.320	4	7	220	12 hours
USC 30							
Turf (prior to establishment or renovation)	Scouting	1000	4.320	2	7	18000	12 hours

USC = use site category, REI = restricted entry interval.
Since no DFR or TTR studies were submitted, a peak default DFR value of 25% or a peak default TTR value of 10% of the application rate were used.

<sup>&</sup>lt;sup>1</sup> TC = transfer coefficient. Values from PMRA memo (PMRA, 2012d).
<sup>2</sup> Based on an oral NOAEL of 30 mg/kg bw/day and a target MOE of 100.
<sup>3</sup> If the target MOE is met, the minimum REI for agricultural uses was set at 12 hours.

Appendix VII	Αp	pen	dix	VII
--------------	----	-----	-----	-----

### Appendix VIII Non-Occupational Risk Assessment

Table VIII.1 Adult Short-Term Residential Applicator Exposure

Application	Maximum Application	ATPD <sup>2</sup>		Exposure .i. Handled)		osure <sup>3</sup> g bw/day)	N	10E <sup>4</sup>	Combined
Equipment	Rate <sup>1</sup>		Dermal	Inhalation	Dermal	Inhalation	Dermal	Inhalation	MOE <sup>5</sup>
Lawns and	Turf: Liquid	Product (	(Adult)						
Manually pressurized handwand	28 g a.i./L	18.927 L/day	138.89	0.04	3.68x10 <sup>-</sup>	2.65x10 <sup>-4</sup>	820	110000	820
Backpack	28 g a.i./L	18.927 L/day	286.60	0.31	7.59x10 <sup>-</sup>	2.05x10 <sup>-3</sup>	400	15000	400
Sprinkler can	0.700  g a.i./m <sup>2</sup>	93 m²/day	29.54	0.049	9.62x10 <sup>-</sup>	3.99x10 <sup>-5</sup>	31000	750000	31000
RTU – Trigger- pump sprayer	28 g a.i./L	5 L/day	187.61	0.13	1.31x10 <sup>-</sup>	2.28x10 <sup>-4</sup>	2300	130000	2300
Gardens an	d Trees: Liqu	iid Produ	ct (Adult)						
Manually- pressurized handwand	28 g a.i./L	18.93 L/day	138.89	0.04	3.68x10 <sup>-</sup>	2.65x10 <sup>-4</sup>	820	110000	820
Backpack	28 g a.i./L	18.93 L/day	286.60	0.31	$7.60 \times 10^{-2}$	2.05x10 <sup>-3</sup>	400	15000	400
Sprinkler can	28 g a.i./L	18.93 L/day	127.87	0.0031	3.39x10 <sup>-</sup>	2.05x10 <sup>-5</sup>	890	1500000	890
RTU – Trigger- pump sprayer	28 g a.i./L	10 L/day	187.61	0.13	2.63x10 <sup>-</sup>	4.55x10 <sup>-4</sup>	1100	66000	1100

ATPD = area treated per day; MOE = margin of exposure.

Homeowner PPE consists of: short-sleeved shirt, shorts, and no gloves.

<sup>&</sup>lt;sup>1</sup> Application rate was provided as 0.7 g a.i./m<sup>2</sup>. This value was converted to g ai/L using a spray volume of 0.025 L/m<sup>2</sup> (PMRA, 2012).

<sup>&</sup>lt;sup>2</sup> Default values from USEPA Residential SOP (USEPA, 2012). For lawns and turf RTU-trigger-pump sprayer the default value is 1 container/day and for gardens and trees RTU-trigger-pump sprayer the default value is 2 containers/day. The largest container size of 5 L was used in the risk assessment.

<sup>&</sup>lt;sup>3</sup> Exposure (mg/kg bw/day) = (Unit exposure (mg/kg a.i.) × ATPD × maximum application rate × 4% dermal absorption factor)/BW (80kg for adults).

<sup>&</sup>lt;sup>4</sup> Based on a dermal NOAEL of 30 mg/kg bw/day, target MOE is 100.

<sup>&</sup>lt;sup>5</sup> Calculated using the following equation: Combined MOE = 1/(1/dermal MOE + 1/inhalation MOE).

Table VIII.2 Adult, Youth and Children Short-term Postapplication Exposure and Risk Assessments on Lawns and Turf

Scenario	TC <sup>1</sup> (cm <sup>2</sup> /hr)	Duration (Hours)	Dermal Exposure <sup>2</sup> (mg/kg bw /day)	Dermal MOE <sup>3</sup>
1 Application of Glyph	osate			
High-Contact Lawn A	ctivities			
Adult	180000	1.5	0.0945	320
Youth	148000	1.3	0.0945	320
Children (1 to < 2)	49000	1.5	0.1871	160
Mowing Turf				
Adult	5500	1.0	0.0019	16000
Youth	4500	1.0	0.0022	14000
2 Applications of Glyp	hosate (7-day int	erval)		
High-Contact Lawn A	ctivities			
Adult	180000	1.5	0.1397	220
Youth	148000	1.3	0.1397	220
Children (1 to < 2)	49000	1.5	0.2766	110
Mowing Turf				
Adult	5500	1.0	0.0028	11000
Youth	4500	1.0	0.0033	9200

TC = transfer co-efficient; BW = Body Weight (80 kg for adults, 57 kg for youth, and 11 kg for children [1 to < 2 years old]).

Table VIII.3 Adult, Youth and Children Short-term Postapplication Exposure and Risk Assessments on Golf Course Turf

Scenario	TC <sup>1</sup> (cm <sup>2</sup> /hr)	Duration (Hours)	Dermal Exposure <sup>2</sup> (mg/kg bw /day)	Dermal MOE <sup>3</sup>
1 Application of Glyph	osate			
<b>Postapplication Exposit</b>	ure to Golf Cour	se Turf		
Adult	5300	4	0.0074	4000
Youth	4400	4	0.0086	3500
Children (6 to < 11)	2900	4	0.0102	3000
2 Applications of Glyp	hosate (7-day int	erval)		
Postapplication Exposi	ure to Golf Cour	se Turf		
Adult	5300	4	0.0110	2700
Youth	4400	4	0.0128	2300
Children (6 to < 11)	2900	4	0.0150	2000

TC = transfer co-efficient; BW = Body Weight (80 kg for adults, 57 kg for youth, and 32 kg for children [6 to < 11 years old]).

Transfer coefficient are based on the USEPA Residential SOPs (USEPA, 2012). Transfer coefficients based on a body weight of 80 kg were scaled for the surface area of youth and children (1 to < 2 years old) using the correction factors of 0.82 and 0.27 respectively.

<sup>&</sup>lt;sup>2</sup> Dermal Exposure (mg/kg bw/day) = (TTR ( $\mu$ g/cm<sup>2</sup>) × TC (cm<sup>2</sup>/hr) × Duration × DA (4%))/BW (kg).

<sup>&</sup>lt;sup>3</sup> Adult, youth and children short-term MOEs are based on a NOAEL of 30 mg/kg bw/day with a target of 100.

Transfer coefficient are based on the USEPA Residential SOPs (USEPA, 2012). Transfer coefficients based on a body weight of 80 kg were scaled for the surface area of youth and child (6 to < 11 years old) using the correction factors of 0.82 and 0.55 respectively.

<sup>&</sup>lt;sup>2</sup> Dermal Exposure (mg/kg bw/day) = (TTR ( $\mu$ g/cm<sup>2</sup>) × TC (cm<sup>2</sup>/hr) × Duration × DA (4%))/BW (kg).

Table VIII.4 Incidental Oral Exposure Estimates and MOEs for Hand-to-Mouth Transfer to Children

Formulation	Surface	Hand Residue (mg/cm <sup>2</sup> ) <sup>1</sup>	Oral Dose (mg/kg bw/day) <sup>2</sup>	MOE <sup>3</sup>
1 Application of	f Glyphosate (7-da	ny TWA)		
Liquid	Lawns/Turf	0.0077	0.0732	410
2 Applications of	of Glyphosate (7-d	ay interval)		
Liquid	Lawns/Turf	0.0152	0.1451	210

TWA = time weighted average.

Table VIII.5 Incidental Oral Exposure Estimate and MOE for Object-to-Mouth Transfer to Children

Formulation	Surface	Object Residue (mg/cm <sup>2</sup> ) <sup>1</sup>	Oral Dose (mg/kg bw/day) <sup>2</sup>	MOE <sup>3</sup>
2 Applications of	of Glyphosate (7-d	lay Interval)		
Liquid	Lawns/Turf	1.034	0.0043	7000

<sup>&</sup>lt;sup>1</sup> Where Object Residue (μg/cm<sup>2</sup>) was calculated using the TTR equation. 2 applications of glyphosate with a 7 day interval were assumed.

Table VIII.6 Bystander Exposure and Risk Assessment

Crop	Activity	TC <sup>1</sup> (cm <sup>2</sup> /hr)	Rate (kg a.i./ha)	Dermal Exposure <sup>2</sup> (mg/kg bw/day)	<b>MOE</b> <sup>3</sup> ( <b>Day 0</b> )
	Hiker – Adult	580		0.0093	3200
Forestry <sup>4</sup>	Hiker – Youth	476	4.320	0.0107	2800
Polestry	Hiker – Child (6 to < 11 years old)	319	4.320	0.0127	2400
Non aronland	Hiker – Adult	580		0.0107	2800
Non-cropland and Industrial	Hiker – Youth	476	4.320	0.0123	2400
Uses <sup>5</sup>	Hiker – Child (6 to < 11 years old)	319	4.320	0.0147	2000

<sup>&</sup>lt;sup>1</sup>TC = transfer coefficient. Value is based on scouting in an orchard. Values from PMRA memo (PMRA, 2012d).

<sup>&</sup>lt;sup>3</sup> Adult, youth and children short-term MOEs are based on a NOAEL of 30 mg/kg bw/day with a target of 100.

<sup>&</sup>lt;sup>1</sup> Fraction of residue on the hands (mg/cm<sup>2</sup>) is the residue available for transfer.

Where Oral Dose (mg/kg bw/day) = [Hand Residue (mg/cm<sup>2</sup>) × (Fraction of hand mouthed/event (0.06) × Surface Area of one hand (150 cm<sup>2</sup>)) × (Exposure Time (hr) × Replenishment Intervals (4/hr)) × (1 - (1 - Saliva Extraction Factor (0.48)) Number events per hour (13.9)/Replenishment Intervals (4/hr))]/ Body Weight (11 kg).

 $<sup>^{3}</sup>$  MOE = margin of exposure; For children (1 to < 2 years old), the short-term MOE was based on a NOAEL of 30 mg/kg bw/day with a target of 100.

<sup>&</sup>lt;sup>2</sup> Where Oral Dose (mg/kg bw/day) = [Object Residue (μg/cm<sup>2</sup>) × 0.001 mg/μg × Surface Area Object Mouthed (10 cm<sup>2</sup>/event) × (Exposure Time (hr/day) × Replenishment Intervals (4/hr)) × (1 – (1 – Saliva Extraction (0.48)) Number of object-to-mouth events (8.8/hr)/Replenishment Intervals (4/hr))]/ Body weight (11 kg).

 $<sup>^3</sup>$  MOE = margin of exposure; for children (1 to < 2 years old), short-term MOE was based on a NOAEL of 30 mg/kg bw/day with a target of 100.

<sup>&</sup>lt;sup>2</sup> Since no DFR or TTR studies were submitted, a peak default DFR value of 25% of the application rate was used.

<sup>&</sup>lt;sup>3</sup> Based on an oral NOAEL of 30 mg/kg bw/day and a target MOE of 100.

<sup>&</sup>lt;sup>4</sup> Based on 2 applications per year with a 7 day interval.

<sup>&</sup>lt;sup>5</sup> Based on 3 applications per year with a 7 day interval.

Αp	pend	lix	VI	П

# Appendix IX Aggregate Risk Assessment

## Table IX.1 Aggregate Risk Assessment

Children (6 to < 11)			Youth								Aduit	^ d.:1+						Lawns and Turf Scenario	Population
	1						Trigger pump sprayer	Sprinkler can	Backpack	handwand	pressurized	Manually	i rigger pump sprayer	Sprinkler can	Backpack	pressurized handwand	Manually	urf Scenario	M/L/A Scenario
Golfing	Golfing	Mowing	Activities	Contact Lawn	$\operatorname{High}$	Golfing			Mowing					Activities	I awn	High			PA Scenario <sup>1</sup>
0.0102	0.0086	0.0022		0.0945		0.0074	0.0153	0.0029	0.0799		0.0390		0.1079	0.0955	0.1725	0.1316	)		Total Dermal + Inhalation Exposure (mg/kg bw/day) <sup>2</sup>
	I				1		I		I					I					Incidental Oral Exposure (mg/kg bw/day)
0.0815			0.0548						l			0.0377							Chronic Dietary Exposure (mg/kg bw/day) <sup>3</sup>
0.0917	0.0634	0.0570		0.1493		0.0451	0.0530	0.0406	0.1176		0.0767		0.1455	0.1332	0.2102	0.1692			Total Exposure (mg/kg bw/day) <sup>4</sup>
350	500	560		210		710	600	790	270		420		220	240	150	190			Aggregate MOE <sup>5</sup>

				etann lication	$\text{disator: } \mathbf{D} \wedge = \mathbf{n} \wedge$	M/I/A = Miver I coder Applicator: DA = postapplication	M/T/^
98	0.3251	0.1125	0.07326	0.13946	High Contact Lawn Activities		Children (1 to < 2)
Aggregate MOE <sup>5</sup>	Total Exposure (mg/kg bw/day) <sup>4</sup>	Chronic Dietary Exposure (mg/kg bw/day) <sup>3</sup>	Incidental Oral Exposure (mg/kg bw/day)	Total Dermal + Inhalation Exposure (mg/kg bw/day) <sup>2</sup>	PA Scenario <sup>1</sup>	M/L/A Scenario	Population

M/L/A = Mixer, Loader, Applicator; PA = postapplication.

Based on 1 application of glyphosate.

<sup>&</sup>lt;sup>2</sup> Total Dermal + Inhalation Exposure (mg/kg bw/day) = Sum of Dermal and Inhalation Exposures from Handler and Postapplication Scenarios (See Tables III.1 to III.4).

<sup>&</sup>lt;sup>3</sup> See Section 3.5.2.

<sup>&</sup>lt;sup>4</sup> Total Exposure (mg/kg bw/day) = (Total Dermal + Inhalation Exposure) + Incidental Oral Exposure + Chronic Dietary Exposure, <sup>5</sup> Based on an oral NOAEL of 32 mg/kg bw/day and a target MOE of 100.

<sup>&</sup>lt;sup>6</sup>1 application of glyphosate along with a 7-day time-weighted DFR average was used (the average residues of glyphosate were calculated over a 7-day span) for this lifestage (see Table III.5).

### Appendix X **Environmental Fate, Toxicity and Risk Assessment of Glyphosate**

Table X.1 Fate and Behaviour of Glyphosate, Its Transformation Product AMPA and the Formulant POEA in the **Terrestrial Environment** 

Aerobic soil biotransformat ion (non- sterile soils)	ation in air	Phtotransform	mation in soil	Phototransfor	Property
Glyphosate	AMPA	Glyphosate	AMPA	Glyphosate	Test Substance
Drummer silty clay loam, pH 6.2, O.M. 5.6% Spinks sandy loam, pH 4.7, O.M. 2.3%  Aerobic biotransformation Drummer silty clay loam, pH 7.0, O.M. 6.0% Ray silt loam, pH 6.5, O.M. 1.0% Norfolk sandy loam, pH 5.7, O.M. 1.0% Kickapoo sandy loam, pH 7.3, O.M. 2.8% Dupo silt loam, pH 7.5, O.M.1.0% Les Evouettes II silt loam, pH 6.1, O.M. 2.4% Visalia sandy loam, pH 8.3, O.M. 0.6% Washington sandy loam, pH 8.2, O.M. 1.2% Sandved, Denmark, pH 6.5, O.M.2.7% Lorraine sandy loam, pH 5.1, O.M. 1.4% Lorraine silty clay loam, pH 6.3, O.M. 2.5% Lorraine clay loam, pH 7.9, O.M. 3.3% Nantuna sand top soil, pH 7.4, O.M. 2.0% Nantuna sand sub soil, pH 6.4, O.M. 1.0%	NR	NR	California sandy loam	Sandy loam, pH7.6, O.M. 1.6%. 22.2°C Ray silt loam, pH 8.2, O.M. 1.2% Les Evouettes silt loam, pH 6.1, O.M. 2.4% Visalia sandy loam, pH 8.3, O.M. 0.6%	Material
15.4-16.8 11.2-14.7 25-27.0 3.0 130.0 1.9 2.1 18.8 1.0 7.5 9.0 19.3 12.4 7.8 16.9 36.5	Glyphosate is unlikely to be volatile since it is formed in soil and bind strongly to soil particles. Photransformation is not expected to be a major route of transformation	Glyphosate is considered to be non-volatile, having a very low vapour pressure and low Henry's law constant. Photransformation is not expected to be a major route of	AMPA was detected at 19.9% AR and 24% AR in irradiated and dark samples at study termination from exposition of glyphosate to sunlight. The presence of AMPA was linked to microbial activity rather than photolytic process. Phototransformation is unlikely to be major route of dissipation	90.2 (96.3 dark) 45.0 402.0 6.5 (6.6 dark)	$\mathrm{DT}_{50}\left(\mathrm{Days}\right)$
NR NR NR NR 16.8 10.9 243 6.8 NR 101 64.2 91.1 25.9 56.2 121	cely to be vo	dered to be nstant. Phot	d at 19.9% osition of grather than	NR NR NR	DT <sub>90</sub> (Days)
NR NR NR NR NR NR NR NR NR 13.3 77.1 2.0 NR NR NR NR NR	olatile sinc	non-volati ransformat	AR and 24 glyphosate photolytic major route	NR NR NR	Rep t <sub>1/2</sub> (days)
NR NR NR NR IORE IORE IORE FOMC SFO IORE SFO SFO SFO SFO SFO	e since it is formed to be a r	le, having a vi	AR and 24% AR in irradi plyphosate to sunlight. The photolytic process. Photo major route of dissipation	SFO SFO? SFO?	Kinetic Models
AMPA AMPA AMPA AMPA AMPA AMPA AMPA AMPA	in soil and binajor route of	ery low vapouected to be a	diated and dar he presence of otransformati	None None None AMPA	Major Transf. Prod.
Non-persistent to moderately persistent.  A major route of transformation in the environment	nd strongly to soil transformation	rr pressure and low major route of	d at 19.9% AR and 24% AR in irradiated and dark samples at study osition of glyphosate to sunlight. The presence of AMPA was linked rather than photolytic process. Phototransformation is unlikely to be major route of dissipation	Not a major route of transformation in the environment	Comments 1

Foliar dissipation	Anaerobic soil biotransformat ion			Property
Glyphosate	Glyphosate	POEA	AMPA	Test Substance
15 tested foliage values	European Water phase Soil 1 European System Soil 2	Ray silt loam, pH 6.5, O.M. 1.0% Drummer silty clay, pH 7.0, O.M. 6.0% Norfolk sandy loam, pH 5.7, O.M. 1.0%	Lanna clay top soil, pH 7.2, O.M. 4.4% Lanna clay subsoil, pH 7.4, O.M. 0% Châlon silty clay, pH 8.2, O.M. 3.5% Dijon clay soil, pH 8.2, O.M. 1.6% Toulouse loam, pH7.6, O.M. 1.6% Visalia sandy loam, pH 8.3, O.M. 0.6% Kickapoo sandy loam, pH 7.3, O.M. 2.8% Dupo silt loam, pH 7.5, O.M. 1.0% Sandved, Denmark, pH 6.5, O.M.2.6% Unknown Nantuna sand top soil, pH 7.4, O.M. 2.0% Nantuna sand sub soil, pH 6.4, O.M. 1.0% Lanna clay top soil, pH 7.2, O.M. 4.4% Lanna clay subsoil, pH 7.4, O.M. 0% Châlon silty clay, pH 8.2, O.M. 3.5% Dijon clay soil, pH 8.2, O.M. 2.8% Toulouse loam, pH7.6, O.M. 1.6%	Material
2.5-26.6 Average = 10.7	3 1699	1-14 < 7-14 < 7-14	110.0 151.0 <1.0 0.8 3.7 107.0 48.5 2.1 32.0 151 60.4 91.3 34.9 97.6 25.0 34.0 75.0	$\mathrm{DT}_{50}\left(\mathrm{Days} ight)$
NR	NR	NR NR	365 501 NR NR NR NR 356.0 161.0 570.0 106 NR NR NR NR	DT <sub>90</sub> (Days)
90 <sup>th</sup> pcentile 14.4	NR	N N N	NR NR NR NR NR 107.0 48.5 263.0 NR NR NR NR	Rep t <sub>1/2</sub> (days)
NR	NR	SFO SFO SFO	SFO SFO SFO SFO SFO DFOP FOMC NR SFO SFO SFO SFO SFO SFO SFO SFO SFO	Kinetic Models
N/A	NR	NR	AMPA AMPA AMPA AMPA AMPA	Major Transf. Prod.
Non persistent	Non-persistent to persistent	Non-persistent	Moderately persistent Moderately persistent Non-persistent Slightly persistent Moderately persistent	Comments 1

Adsorption/ desorption		Property
Glyphosate		Test Substance
Houston clay loam Muskinum silt loam Sassafras sandy loam Montmorilloite clay Illite clay Kaolinite clay Silty clay loam Silt loam Loamy sand Greenan sand Auchincruive sandy loam Headley sandy clay loam Californian loamy sand Les Evouettes II silt loam Darnconner sediment Unknown Silt loam Silty clay Unknown Lilly Field sand Visalia sandy loam I8 acres sandy loam Champaign silty clay loam Sandy muck soil Muck soil Sandy profile (0-1 m) Clay rich till Sandy Achaia soil (Greece) Ap horizon Bs horizon Bs horizon	Ray silty Loam Drummer silty clay loam Spinks sandy loam Lintonia sandy loam Cat tail swamp sediment	Material
Kf = 76.0 Kf = 56.0 Kf = 33.0 Kf = 115.0 Kf = 115.0 Kf = 115.0 Kf = 8.0 900 34 245 263 810 50 53 47 510 NR NR NR NR NR 111.1 710.3 1188 27-385 72-1140 5.9 227.8 762 172.9	73.7 56.9 70.4 16.4	Kd (mL/g)
4872 4872 3415 2661 NR NR NR 60 000 3 800 22 300 32 830 50 660 3 598 884 3 404 17 819 2660-12930 NR NR NR 500 224771 6170 33037 NR NR NR NR NR NR NR NR NR NR	10592 2886 5059 4041 18857	Koc (mL/g)
Slight mobility Slight mobility Slight mobility NR NR NR NR Immobile Slight mobility Immobile Immobile Slight mobility Low mobility Low mobility Immobile Slight to immobile Slight to immobile Slightly mobile Immobile	Low mobility Low mobility Low mobility Low mobility	Comments 1

Property S														
Test Substance						AMPA						DOE A	IOEA	
Material  ECR E4G E20GSP Nontring and top sail	Nantuna sand top soil Nantuna sand sub soil Lanna clay top soil Lanna clay subsoil	SLI Soil # 1 clay loam	SLI Soil # 2 sand SLI Soil # 4 sand	SLI Soil # 5 clay loam	SLI Soil # 9 loamy sand	SLI Soil # 11 sand Visalia sandy loam	18 acres sandy loam	Lily filed sand	Champaign silty clay loam	Wisborough Green silty clay loam	Sandy loam	Silt loam	Clay loam	Unknown
Kd (mL/g) 251.9 152.6 193.1	124.9 $Kf = 40$ $Kf = 28.7$ $Kf = 118$ $Kf = 165$	76.0	1554.0 15.0	30.0	111.0	74.0 9.5	85.8	172.6	306.8	700.9	NR	NR	NR	NR.
Koc (mL/g)  NR  NR  NR  NR		3640	8310 1160	3330	6920	24800 1645	4764	59510	14272	31014	2500	6000	9600	15/100
Comments <sup>1</sup> NR  NR  NR  NR	NR NR	Slight mobilility	Immobile  I ow mobility	Slight mobilility	Immobile	Immobile Low mobility	Slight mobility	Immobile	Immobile	Immobile	Slight mobility	Immobile	Immobile	Immobile

Soil TLC (Helling mobility index)	Property	Soil column leaching	Property
Glyphosate	Test Substance	Glyphosate	Test Substance
Toledo clay loam, pH o.1, O.M. 2% Toledo clay loam, pH 7.4, O.M. 3.8% Toledo clay loam, pH 7.6, O.M. 3.8% Hillsdale sandy cl loam, pH 4.6, O.M. 1.5% Hillsdale sandy cl loam, pH 6.7, O.M. 1.5% Hillsdale sandy cl loam, pH 6.7, O.M. 1.5% Sandy loam topsoil, pH 6.7, 1.3% OC Sandy loam subsoil, pH 6.7, 1.3% OC Muck top soil (0-15 cm, pH 4.7, 30.5% OC Muck subsoil (15-25 cm, pH 4.7, 30.5% OC Norfolk sandy loam, pH 5, O.M. 7.1% Ray silt loam, pH 6.5, O.M. 1.0% Ray silt loam, pH 6.5, O.M. 1.0%	Material	Unaged soils Lintonia sandy loam, pH 6.5, O.M. 0.7% Ray silt, pH 8.1, O.M. 1.2% Spinks sandy loam, pH 4.7, O.M. 2.4% Leon sand, pH 4.8, O.M. 1.0% Drummer silty cl loam, pH 6.2, O.M. 3.4% Hilo sandy clay loam, pH 5.7, O.M. 9.5% Molokai clay, pH 7.0, O.M. 3.0% Speyer 2.1 sand, pH 6.0, O.M. 0.8% Speyer 2.2 loamy sand, pH 6.0, O.M. 4.4% Speyer 2.3 sandy loam, pH 6.6, O.M. 1.3% Aged soil Ray silt, pH 8.1, O.M. 1.2% Molokai clay, pH 7.0, O.M.3.0% Hilo sandy clay loam, pH 5.7, O.M.3.4%	Material
		0-10 cm 58.7 48.8 96.7 41.0 94.3 99.7 99.5 0 0 0 0 0 31.4 40.6 97.6	% re
0.04 0.07 0.13 0.04 0.06 0.08 0.05 0.03 0.02 0.05 < 0.09 < 0.09	Rf value	10-20 cm 27.7 32.5 2.2 30.9 16.7 0.3 0.4 0 0 0 0	% recovery and
		20-30 cm 7.1 9.2 0.2 17.1 0.7 0 0 0 0 0 0 0 0	
	Mot	> 30 cm 1.4 4.8 0.6 0.6 0.6 0.12 0.63	detection at different depth
	Mobility Index	Max. depth detect. 45 cm 45 cm 65 cm 60 cm 65 cm	ent depth
Immobile Immobile Low mobility Immobile	Comments 1		Comments 1

Volatility	Property		GUS Score		Property									,	1984)	Cohen et al.	criteria of	(Leaching	potential	Leaching										Property
Glyphosate	Test Substance	POEA	AMPA	Glyphosate	Test Substance				FOEA	POE A							AMFA	<b>A II (II)</b> A							Oryphosate	Clambacata				Test Substance
Vapour pressure (1.3 × 10- <sup>7</sup> Pa at 20°C) Henry's law constant (2.0 × 10 <sup>-14</sup> atm m3/mole) Presence of volatile in gas traps of soil lab experiments Soil biodegradation	Criteria	-0.	-1.	-1.	GUS	Soil biotransformation $t_{1/2} > 14$ to 21 d	Soil phototransformation t $_{1/2} > 7$ d	Hydrolysis t $_{1/2} > 140 \text{ d}$	pKa = Negatively charged	Henry's law constant < 10 <sup>-2</sup> atm m <sup>3</sup> /mol	$ \mathbf{K}_{\infty}  < 300$	$K_d < 5$ and usually $< 1$ or 2	Solubility > 30 mg/L	Soil biotransformation $t_{1/2} > 14$ to 21 d	Soil phototransformation t $_{1/2}$ > 7 d	Hydrolysis t $_{1/2}$ > 140 d	pKa = Negatively charged	Henry's law constant < 10 <sup>-2</sup> atm m <sup>3</sup> /mol	$K_{\rm oc} < 300$	$K_d < 5$ and usually $< 1$ or 2	Solubility > 30 mg/L	Soil biotransformation $t_{1/2} > 14$ to 21 d	Soil phototransformation t $_{1/2} > 7$ d	Hydrolysis t $_{1/2}$ > 140 d	pKa = Negatively charged	Henry's law constant < 10 <sup>-2</sup> atm m <sup>3</sup> /mol	$K_{\rm oc} < 300$	$K_d < 5$ and usually $< 1$ or 2	Solubility $> 30 \text{ mg/L}$	Criteria
Low Low Non-volatile in soil lab experiments Non-persistent to slightly persistent Strongly binds to soil particles	Interpretation	-0.22 to 0.69	-1.67 to 2.03	-1.46 to 2.46	GUS Score Range	$DT_{50} = 1-14 \text{ days}$	Unknown	Stable at pH 7	Protonated at ambient pH	$2.5 \times 10^{-13} \text{ atm m}^{3}/\text{mole}$	2500-15400 mL/g	NR	0.082  mg/L	$DT_{50} = 2.13-151 \text{ days}$	DT50: 90 d. irr. (96.3 d. dark)	Unknown, assumed stable	0.9, 5.6, 10.2	$1.58 \times 10^{-6} \text{ atm m}^3/\text{mole}$	1160-59510  mL/g	9.5-1554  mL/g	5800 mg/L	$DT_{50} = 1-19.3 \text{ days}$	DT50: 90 d. irr. (96.3 d. dark)	$t_{1/2} \le 1627 \text{ days at pH } 7$	0.8, 2.35, 5.84, 10.84	$2.07 \times 10^{-14} \text{ atm m}^3/\text{mole}$	500-58000  mL/g	5.3-1188  mL/g	12000 mg/L	Value
Low Low in soil lab experiments nt to slightly persistent inds to soil particles	ion					No	N/A	Yes	No	Yes	No	N/A	No	Yes	Yes	Yes	No	Yes	$N_0$	No	Yes	No	Yes	Yes	No	Yes	No	No	Yes	Criteria Met
Expected to be relatively nonvolatile under field conditions.	Comments 1	Non-leacher.	Non-leacher to boredline leacher.	Non-leacher to borderline leacher.	Comments 1	Some potential for leaching.  Low potential for leaching.										том рогенца пот теаснитв.	I am material for leashing				Comments 1									

Canadian (and Equivalent Ecoregion) Field Studies	Forestry				Field Studies	Equivalent Ecoregion)	(and	Agricultural Canadian					Property			
Glyphosate		AWFA						Glyphosate					Test Substance	POEA	АМРА	
Carnation Creek, British Columbia, sandy clay loam 0-5 cm Carnation Creek, British Columbia, sandy clay loam 5-15 cm Carnation Creek, British Columbia, sandy clay loam 15-35 cm	Nanaimo sandy (gravelly) soil (mean station I, II and III)	Canard, Nova Scotia, Canada, sandy loam	Manitoba, Canada Ontario, Canada	Speers, Saskatchewan, Canada, Sirty Ciay Ioam Brooks, Alberta, Canada, Ioam	Grandora, Saskatchewan, Canada, clay loam	St-Davids, Ontario, Canada, silty clay Carman, Manitoba, Canada, loamy sand	Alberta, Canada	Manitoba, Canada Ontario, Canada	Canadian soil	Canard, Nova Scotia, Canada sandy loam	Casselton, North Dakota, U.S.A., clay loam	Fredonia, New York, U.S.A., gravel loam	Material	Vapour pressure (6.97 $\times$ 10 <sup>-12</sup> Pa at 20°C) Henry's law constant (1/H: 9.8 $\times$ 10 <sup>10</sup> ) Soil biodegradation Adsorption	Vapour pressure (8.35 = Pa (25°) Henry's law constant (1/H:1.55 $\times$ 10 <sup>4</sup> ) Microbial activity Adsorption	Adsorption
0-15	7-12	0-15	NR NR	0-1 <i>2</i> 0-15	0-12.5	0-30 0-15	NR	NR R	NR	0-15	0-15	0-15	Max. Soil Depth Detection (cm)	Low Low Non-persistent Strongly bind to soil particles	Intermediate to highly Slightly volatile from a water surface water or moist soil Need microbial activity to transform glyphosate into AMPA Strongly bind to soil particles	
45-60	< 60-80	55.1 (DFOP)	128 185	87 155	NR	60 80	63	11 16	6-21	16.2 (IORE)	9.0	Detection after 300 days	DT <sub>50</sub> Value (days)	Ś	water surface water or moist to transform glyphosate into	
Slightly to moderately persistent	Moderately persistent	Moderately persistent	Moderately persistent Persistent	Moderately persistent	N/A	N/A Moderately persistent	Moderately persistent	Non-persistent Slightly persistent	Non-persistent to slightly persistent	Slightly persistent	Non-persistent	Persistent	Comments <sup>1</sup>	Expected to be relatively nonvolatile under field conditions.	Unlikely to be volatile since it is formed in soil and bind strongly to soil particles.	

	Foreign Agricultural Field studies (Non- equivalent Ecoregions to Canada)													
		Glyphosate	AMPA											
USA, N. Carolina, sandy clay loam USA, Minnesota, loam USA Colorado, silt loam	Opelika, AL, USA, sandy clay loam Lake Alfred, FL, USA, astatula fine sand Woolvine, VA, USA, clay loam Grand Rapid, MI, USA, silty loam Selah, WA, USA, sandy loam Wapato, WA, USA, sandy loam The Dalles, OR, USA, sandy loam Hood River, OR, USA, sandy loam Five points, CA, USA Milton, WI, USA Champaign, IL, USA	Sweden  Sweden  Holdenville, OK, USA, loam Shawnee, OK, USA, sandy loam Tumbleton, AL, USA, sandy loam Mankato, MN, USA, silty clay loam Adel, Iowa, USA, silty clay loam Olathe, KS, USA, silty clay loam Clinton, IL, USA, clay loam Joes, CO, USA, loamy sand Twin Falls, ID, USA, silt loam Henderson, KY, USA, silty clay loam Perrysburg, OH, USA, silty loam Memphis, TN, USA, loam Mission, TX, USA, sandy loam Downs, CA, USA, sandy clay loam Mankato, MN, USA, sandy clay loam	Chassell, MI, USA	Carnation Creek, BC, sandy loam 0-5 cm Carnation Creek, BC, sandy loam 5-15 cm Carnation Creek, BC, sandy loam 15-35 cm Harker, On, sandy soil Lamplugh, On, clay soil										
0-13 0-15 0-15 0-15	15-30 15-30 0-15 0-15 0-15 0-15 0-15 15-30 0-15 15-30	NR 0-15 0-15 0-15 15-30 15-30 0-15 0-15 0-15 0-15 0-15 0-15 0-15 0-1	Exposed soil (0-15) Under litter (15-30)	0-15 NR										
16 122-174 NR	NR	5-197.3  1.2-24.3  36.2 27.3 35.0 43.5 34.0 55.5 17.0 4.4 17.1 95.6 1.8 15.3 12.0 1.6 68.4 174	NR NR	24 Low recovery										
Slightly persistent Moderately persistent NA	N/A	Non persistent to persistent Non-persistent to slightly persistent Slightly persistent Slightly persistent Slightly persistent Slightly persistent Slightly persistent Moderately persistent Non-persistent	N/A	Slightly persistent										

AMPA				
Switzerland Ohio, USA Texas, USA Arizona, USA New York, USA Georgia, USA	Switzerland, 7 sites Finland, Janakala sandy loam Finland, Pernio clay Michigan, USA Georgia, USA Oregon, USA	Ohio, USA, Georgia, USA, sandy loam California, USA Arizona, USA Minnesota, USA New York, USA Iowa, USA, silt loam Texas, USA Germany, 5 sites	California, USA, sandy loam  N. Carolina, USA, sandy loam  Leland, Mississippi, USA, loam bareground  Leland, Mississippi, USA, loam turf  California, USA, sandy loam bareground  California, USA, sandy loam turf  California, USA, sandy loam turf	Texas Ohio Ohio Georgia California Arizona Minnesota New York Iowa
NR 0-15 15-30 46-61 0-15 0-15	NR 28 8-28 NR NR NR	0-15 0-15 0-15 0-15 0-15 0-15 0-15 15-30 0-15	0-15 0-15 0-15 0-15 0-15 0-15 0-15	0-15 0-15 0.15 0-15 0-15 0-15 15-30 0-15
135-139 119 131 142 240 896	21 90-180 < 210 35-158	7-7.3 8.3-9 12.6-13 17.1 24.7-31 106-114.3 NR 1-1.7	43.6 2.8 31 3.9 1.4 19 12	2.6 ND ND ND 28.7 127.8 140.6 ND
Moderately persistent Moderately persistent Moderately persistent Moderately persistent Moderately persistent Persistent	Slightly persistent Moderately persistent to persistent Slightly to moderately persistent	Non-persistent Non-persistent Non-persistent Non-persistent Slightly persistent Slightly persistent Moderately persistent Mon-persistent N/A Non-persistent	Non-persistent Non-persistent Non-persistent Non-persistent Non-persistent Non-persistent Slightly persistent to Non- persistent Slightly to moderately persistent	Non-persistent N/A N/A N/A N/A Slightly persistent Moderately persistent Moderately persistent Moderately persistent

					Canada)	Ecoregions to	equivalent	Studies (Non-	<b>Forest Field</b>	Foreign							
	A IIAI	<b>A A B A</b>							Cryphosaic	Clymbosata							
Cuthbert, GA, USA, under litter	Cuthbert, GA, USA, Exposed soil	Corvallis, OR, USA, under litter	Corvallis, OR, USA, exposed soil	Exposed loam	Covered loam	Litter	Foliage	Oregon Coast Range	Cuthbert, GA, sandy loam	Corvallis, OR, USA, sandy clay loam	Leaf litter	Herbs	Shrubs	Foliage	Pacific Northwest Watershed, USA	California, USA	Minnesota, USA
0-15	0-15	0-15	15-30	0-7.5	074	075	2_0		15-30	15-30	0-5	NR	NR	NR		0-15	15-30
NR	NR	NR	NR	40.2	29.2	26.6	10.4		<u>^1</u>	< 14	9.6	14.3	11.6	9.5		958	302
	N/A	NI/A		Slightly persistent	Slightly persistent	Slightly persistent	Non-persistent		Non-persistent	Non-persistent	Non-persistent	Non-persistent	Non-persistent	Non-persistent		Persistent	Persistent

The Persistence classification of pesticides in soil according to Goring et al. (1975), Persistence classification of pesticides in water according to McEwen and Stephensen (1979), Adsorption/desorption mobility class according to McCall et al. (1981), TLC mobility class according to Helling and Turner (1968), Leaching potential based on the criteria of Cohen et al. (1984), and Ground Ubiquity Score (GUS) based on Gustafson (1989).

Table X.2 **Environment** Fate and Behaviour of Glyphosate, its Transformation Product AMPA and the Formulant POEA in the Aquatic

		Aerobic Aquatic Biotransformation					Phototransformat ion in Water	Hydrolysis			Property
AMIA	AMBA		Glyphosate		AMPA		Glyphosate	POEA	AMPA	Glyphosate	Test Substance
Sandy sediment system, pH 7.8, O.M. 1.17%  Loamy sediment II system, pH 7.7, O.M. 7.24%	Silty clay loam, pH 6.6, O.M. 0.9%	Water compartment Whole system	Sandy sediment, pH 7.8, O.M. 1.17%  Loamy sediment, pH 7.7, O.M. 7.24%	Silty clay loam BH 6.6 OM 0.00%	Water pH 7.0	Water pH 7.3	Water pH 7.5 at 22°C	Sterile Clam lake, water system, WI, USA, pH 4.6 Sterile Balmor Farm, water system, MO, USA, pH 7.4 Sterile Mississippi river water system, MO, USA, pH 5.7	NR	Sterile water, pH 5 Sterile water, pH 7 Sterile water, pH 9	Material
32.0 10.0	83.4	1-4 27-146	18.7 135.0	7 1	NR	NR	216.0	<21- 28.0 <21- 28.0 <21- 28.0	NR	> 30.0 1627.0 3476.0	DT <sub>50</sub> (Days)
72.3 33.1	277.0	N/A N/A	533 1339	8 00	termina	AMP,	NR	NR NR NR	Assui	NR NR NR	DT <sub>90</sub> (Days
21.8 10.0	83.4	N/A N/A	267 518	77.2	tion which	\ accumul	NR	NR NR	ned to be	NR NR	Rep t <sub>1/2</sub> (Days
IORE SFO	SFO	N/A N/A	DFOP DFOP	Hau	n would suggest that phototransformation	ated in irra	SFO	NR NR	stable based on the parent glyphosate	SFO SFO	Kinetic Models
Unkno wn	$CO_2$	NR	AMPA AMPA	A MD A	gest that it formation	diated samp	AMPA	NR NR	d on the hyophosate.	None None None	Transf. Prod.
Slightly persistent	Moderately persistent	Non-persistent Slight to moder persistent	Slightly persistent Moderately persistent	Non parciatent	termination which would suggest that it is not subject to phototransformation	AMPA accumulated in irradiated samples until study	Not a major route of transformation in the environment	Slightly persistent	Assumed to be stable based on the hydrolysis of the parent glyphosate.	Stable, not a major route of transformation	Comments 1

Forestal Aquatic Field Dissipation Studies	D.coregion)	Agricultural Aquatic Field Dissipation Studies (Equivalent Canadian			Biotransformation	Anaerobic Agnatic					Property
Glyphosate	POEA	AMPA	Glyphosate		( , ) I	Glynhosate		POEA			Test Substance
Hike pond water, Winnipeg, Canada, pH 7.7 Spruce pond water, Winnipeg, Canada, pH 8.1 Birch pond water, Winnipeg, Canada, pH 7.2	Mesocosm Shallow water, Manitoba, Canada, pH 4.7-8.1, TOC 1.9-7.5% Sediment, Manitoba, Canada, pH 4.7-8.1, TOC 1.9-7.5%	Chassell, pond water and sediment, MI, USA	Ephemeral wetland, Brandon, Canada, pH 7 Semi permanent wetland, Brandon, Canada, pH 7.9	Ohio pond clay loam water/sediment system, pH 7.7, O.M. 3.4%	Ohio clay loam water/sediment system, pH 7.7, O.M. 3.4%	Kentucky pond, silty clay loam water/sediment system, pH 6.6, O.M. 0.9%	Missouri sandy clay loam water/sediment system, pH 7.3, O.M. 1.4%	Clam lake, water system, WI, USA, pH 4.6 Balmor Farm, water system, MO, USA, pH 7.4 Mississippi river water system, MO, USA, pH 5.7	Water compartment Whole system		Material
1.9 3.5 1.5	0.04- 0.7 	7-14.0	1.3 4.8	199.0	209.0	7.0	< 28.0	<21- 28.0 <21- 28.0 <21- 28.0	2-5.0 19-45.0		DT <sub>50</sub> (Days)
N N N	NR NR	NR	NR NR	NR	NR	569	NR	NR R	NR NR		DT <sub>90</sub> (Days
NR NR	NR NR	NR	NR NR	NR	NR	273	NR	NR NR NR	NR NR	,	Rep t <sub>1/2</sub> (Days
SFO SFO	SFO SFO	SFO	SFO SFO	NR	SFO	DFOP	NR	NR NR NR	NR NR		Kinetic Models
AMPA AMPA AMPA	NR NR	NR	AMPA AMPA	AMPA	AMPA	AMPA	AMPA	NR NR	NR NR		Transf. Prod.
Non-persistent in water	Non-persistent in water Non-persistent in sediment	Non-persistent in water, declining in sediment after 30 days but still detected at 335 days	Non-persistent in water Non-persistent in water	Persistent	Persistent	Non-persistent	Slightly persistent	Slightly persistent	Non-persistent Slightly persistent	Non persistent	Comments 1

Bioaccumulation	Canadian Ecoregion)					ent du								0	(Equivalent Canadian Ecoregion)	Property
Glyphosate	AMPA	Glypnosate			POEA		AMPA	Glypnosate	2							Test Substance
$\log K_{\text{ow}}$ -2.8 to -0.67	Corvallis forest pond, OR, USA	Cuthbert Stream and pond water, GA, USA	Corvallis Stream and pond water, OR, USA	Water/sediment system B, MO, USA, pH 8.3, TOC 3.0%	Water/sediment system A, MO, USA, pH 8.3, TOC 1.5%	Ephrata irrigation ditch, WA, USA	Clarence farm pond, MO, USA Cuthbert pond, GA, USA	Clarence sediment, MO, USA	Clarence water, MO, USA	Stream and pond water, Chassell, MI, USA	From the point of twenty changes, they core	Flowing stream system, Chassell, MI, USA  Non-flowing pond system Chassell MI USA		Spruce pond water, Winnipeg, Canada, pH 8.2 Tamarack pond water, Winnipeg, Canada, pH 7.9	Manfor pond water, Winnipeg, Canada, pH 7.0  Microcosm tested water, Winnipeg, Canada  Hike pond water Winnipeg Canada pH 8.1	Material
	7-14	≤ 0.4- < 7.0	≤ 0.4- < 7.0	0.8	0.5	7-14	7-14 7-14	120	7.5	≤ 0.4	< 7.0		< 7.0	10.0 11.2	2.0 5.8 3.5	DT <sub>50</sub> (Days)
-	NR	NR	NR	NR	NR R	NR	NR NR	NR	NR		NR		NR	N N		DT <sub>90</sub> (Days
Not expect	NR	NR	NR	NR	N R	NR	NR NR	NR	NR		NR		NR	N N		Rep t <sub>1/2</sub> (Days
Not expected to bioaccumulate	NR	SFO	SFO	SFO	SFO	NR	N N	SFO	SFO		NR		N <sub>R</sub>	SFO SFO	SFO SFO	Kinetic Models
cumulate	NR	AMPA	AMPA	NR	NR	NR	NR NR	AMPA	AMPA		AMPA		AMPA	AMPA AMPA	AMPA NR AMPA	Transf. Prod.
	Non-persistent in water	in water	Non-persistent	in water	Non-persistent	III Water	Non-persistent	Moderately persistent in sediment	Non-persistent in water	Non-persistent in water	present in sediment after 1 yr	Non-persistent in water,	Non-persistent in water	Non-persistent in water		Comments 1

Property Test Substance	Material	$\begin{array}{c ccccccccccccccccccccccccccccccccccc$
	BAF:0.03-42.3	
AMPA	Log K <sub>ow</sub> : -2.36to -1.61	Not expected to bioaccumulate
		Due to their nature, POEA compounds (a complex mixture of as many as 100 discrete tertiary amine molecules) may have the
		potential for bioaccumulation. Log $K_{ow}$ and BAF were obtained from
POEA	$Log K_{ow}$ : 2.2-5.89 BAF of 150 mL/kg	the BCF/BAF v 3.0 model of EPIWIN v. 4.0. However, given that the components of these compounds are easily broken down and that
	d	it is not persistent in soil and water, significant bioaccumulation
		under field conditions is unlikely. POEA does not meet Track-1
		criteria.

<sup>&</sup>lt;sup>1</sup> = Persistence classification of pesticides in soil according to Goring et al. (1975), Persistence classification of pesticides in water according to McEwen and Stephensen (1979), Adsorption/desorption mobility class according to McCall et al. (1981), TLC mobility class according to Helling and Turner (1968), Leaching potential based on the criteria of Cohen et al. (1984), and Ground Ubiquity Score (GUS) based on Gustafson (1989).

Table X.3 **Registered Products Containing Glyphosate** Estimated Environmental Concentrations Based on Crop and Maximum Application Rates of Canadian

Crop	Rate of Application (g AMPA/ha) <sup>1</sup>	Application Type	Interval Between Application	Soil DT <sub>50</sub> (Days)	EEC Soil at 15 cm Depth (mg a.e./kg soil)	EEC Soil at 15 cm  Depth  (mg a.e./kg soil)  Refined EEC Soil at 15 cm  Depth with Drift  (mg a.e./kg soil)
Apple	4320 + 4320 + 3960	Ground	14	32.6	4.24	0.13 (3% drift)
Canola	4320 + 4320 + 902	Ground	10	32.6	3.47	0.10 (3% drift)
Canola	4320 + 4320 + 902	Aerial	10	32.6	3.47	0.59 (17% drift)
Corn	4320 + 4320 + 903 + 903	Ground	14	32.6	3.35	0.10 (3% drift)
Potato	4320	Ground		32.6	1.92	0.06 (3% drift)

Table X.4 Maximum Estimated Environmental Concentrations in Vegetation and Insects after Direct Coarse Droplet Applications of Glyphosate at Maximum Rates on Apples ( $2 \times 4320$  g ae/ha +  $1 \times 3960$  g ae/ha at 14-day Intervals and a 14.4 day Foliar  $DT_{50}$ )

Matrix	EEC (mg a.e./kg fw) <sup>1</sup>	Fresh/Dry Weight ratios	EEC (mg a.e./kg dw)
Short range grass	1559	3.3 <sup>2</sup>	5144.79
Long grass	714	4.4 <sup>2</sup>	3141.30
Broadleaf plants	881	5.4 <sup>2</sup>	4760.04
Pods with seeds	95	$3.9^{3}$	369.35
Insects	612	3.83	2325.38
Grain and seeds	95	3.83	359.88
Fruit	95	7.6 3	719.76

<sup>&</sup>lt;sup>1</sup>Based on correlations reported in Hoerger and Kenaga (1972) and Kenaga (1973).

Table X.5 Refined Estimated Environmental Concentrations in Vegetation and Insects after Direct Coarse Droplet Applications of Glyphosate at Maximum Rates on Apples ( $2 \times 4320$  g ae/ha +  $1 \times 3960$  g ae/ha at 14-day Intervals, 14.4 day Foliar DT<sub>50</sub> and 3% drift)

Matrix	EEC (mg ai/kg fw) 1	Fresh/Dry Weight	EEC (mg a.i./kg
		Ratios	dw)
Short range grass	47	3.3 2	154.34
Long grass	21	4.4 2	94.24
Broadleaf plants	26	5.4 <sup>2</sup>	142.80
Pods with seeds	3	3.9 <sup>3</sup>	11.08
Insects	18	3.83	69.7
Grain and seeds	3	3.83	10.80
Fruit	3	7.6 3	21.59

Based on correlations reported in Hoerger and Kenaga (1972) and Kenaga (1973).

<sup>&</sup>lt;sup>2</sup> Fresh/dry weight ratios from Harris (1975).

<sup>&</sup>lt;sup>3</sup> Fresh/dry weight ratios from Spector (1956).

<sup>&</sup>lt;sup>2</sup> Fresh/dry weight ratios from Harris (1975).

<sup>&</sup>lt;sup>3</sup> Fresh/dry weight ratios from Spector (1956).

Table X.6 The Estimated Environmental Concentration of Glyphosate in Water (mg a.e./L) at 15 and 80 cm Depth as a Result of Direct Application from Uses on Various Crops

Crop	Rate of Application (g a.e./ha)	Interval Between Application	Aerobic Water DT <sub>50</sub> (Days)	Rate (g	EEC in 15 cm Water Depth (mg a.e./L)	EEC in 80 cm Water Depth (mg a.e./L)
Apple	4320 + 4320 + 3960	14	413.6	12302	8.2	1.5
Canola	4320 + 4320 + 902	10	413.6	9328	6.2	1.2
Corn	4320 + 4320 + 903 + 903	14	413.6	9934	6.6	1.2
Potato	4320		413.6	4320	2.9	0.5

Table X.7 Refined Estimated Environmental Concentration of Glyphosate in Water (mg a.e./L) at 15 and 80 cm Depth as a Result of Direct Application from Uses on Various Crops

Crop	Rate of Application (g a.e./ha)	Application Type	EEC in 15 cm Water Depth (mg a.e./L)	EEC in 80 cm Water Depth (mg a.e./L)	Refined EEC in 15 cm Water Depth (mg a.e./L)	Refined EEC in 80 cm Water Depth (mg a.e./L)
Apple	4320 + 4320 + 3960 at 14-day intervals	Groundboom (3%)	8.20	1.54	0.25	0.05
Canola	4320 + 4320 + 902 at 10-day intervals	Groundboom (3%)	6.22	1.17	0.19	0.03
Canola	4320 + 4320 + 902 at 10-day intervals	Aerial (17%)	6.22	1.17	1.06	0.20
Corn	4320 + 4320 + 903 + 903 at 14-day intervals	Groundboom (3%)	6.62	1.24	0.20	0.04
Potato	4320	Groundboom (3%)	2.88	0.54	0.09	0.02

Table X.8 Toxicity Values of Glyphosate Technical, Glyphosate Formulations and the Transformation Product AMPA to Earthworms and the Collembolan Folsomia candida

Species Name or Taxon	Formulation Type	Reported Endpoint	Value	Comment	Degree of Toxicity
<b>Acute Toxici</b>	ty				
Glyphosate T	<u> Fechnical</u>				
Earthworm Eisenia foetida	Glyphosate Technical (98.7%)	LC <sub>50</sub>	> 1000 mg a.e./kg soil	NR	NA
	Glyphosate (N- (phos- phonomethyl)- glycine	LC <sub>50</sub>	> 480 mg a.e./kg soil	NR	NA
	Glyphosate Technical 95%	48-hr LD <sub>50</sub> 7-d LC <sub>50</sub> 14-d LC <sub>50</sub>	566.1 μg a.e./cm2 345.8 mg a.e./kg soil 327.8 mg a.e./kg soil	(Filter paper test) (Soil toxicity test) (Soil toxicity test)	Moderately toxic <sup>1</sup>
	Technical Grade	48-hr LC <sub>50</sub>	> 2000 mg a.e./kg soil	Highest test concentration	NA
	Formulation (With P	OEA)			
Collembola Folsomia candida	Montana® (30.8)	48-hr EC <sub>50</sub>	1.13 mg a.e./kg soil	Mortality	NA
Earthworm	MON 78568, monoammonium salt	14-d LD <sub>50</sub>	> 4257 mg a.e./kg soil	NR	NA
Eisenia foetida	MON 0139 (Glyphosate IPA salt)	28-d LC <sub>50</sub>	>28.79 mg EUP/kg soil >21.3 mg a.e./kg soil	No effect on adult survival at highest test concentration.	NA
Earthworm Eisenia andrei	Roundup® FG	28-d LC <sub>50</sub>	> 1.440 kg EUP/ha > 1.066 kg a.e/ha >0.47 mg a.e/kg soil2	Adult survival. No mortality at tested rate of application.	NA

Species Name or Taxon	Formulation Type	Reported Endpoint	Value	Comment	Degree of Toxicity
Glyphosate F	Formulation (POEA	Unknown)			
Earthworm	Glyphosate (360 g/L) IPA salt	14-d LC <sub>50</sub>	> 1000 mg a.e./kg soil	7% mortality at highest test concentration.	NA
Eisenia foetida	YF 11087 – Glyphosate- potassium salt (513 g a.e./L)	14-d LC <sub>50</sub> NOEC:	> 1000 mg a.e./kg soil 1000 mg a.e./kg soil	NOEC based on highest test concentration.	NA
Transformat	ion Product AMPA				
Earthworm Eisenia andrei	AMPA	14-d LC <sub>50</sub> 14-d EC <sub>50</sub> 14 -d NOEC	> 1000 mg/kg soil > 1000 mg/kg soil 100 mg/kg soil	Effect on biomass at the highest test concentration.	NA
Acute Avoida	ance				
Glyphosate T	<b>Technical</b>				
Earthworm Eisenia andrei	Glyphosate IPA	48-hr AC50	>8.49 kg a.e/ha or >46.7 mg a.e/kg soil	No avoidance effect at highest test concentration.	NA
Earthworm Eisenia andrei	Spasor® IPA salt 41.5% and 165 surfactant	48-hr AC <sub>50</sub>	>120 mg a.e/kg soil >10.9 kg a.e./ha	NR	NA
Reproduction					
	Formulation (With-P	OEA)	T	T	
Collembola Folsomia candida	Montana® (30.8)	28-d EC <sub>50</sub>	0.54 mg a.e./kg soil	Reproduction	NA
Earthworm	Montana® (30.8)	56-d LC <sub>50</sub>	Not determined	Significant increase of juveniles in 50% dilution test (around 0.41 mg a.e./kg soil).	NA
Eisenia andrei	Roundup® FG	56-d LC5 <sub>0</sub>	> 1.440 kg EUP/ha > 1.066 kg a.e./ha > 0.47 mg a.e./kg soil <sup>2</sup>	Effect on hatchability: 41% of control at tested rate of application. NOEC not reported.	NA

Species Name or Taxon	Formulation Type	Reported Endpoint	Value	Comment	Degree of Toxicity
Earthworm Eisenia foetida	MON 0139 (Glyphosate IPA salt)	56-d NOEC	28.79 mg EUP/kg soil 21.3 mg a.e./kg soil or 30240 g a.e./ha	No effect on reproduction at highest test concentration.	NA
Transformat	ion product AMPA				
Earthworm Eisenia foetida	AMPA (99.1%)	56-d NOEC	28.12 mg/kg soil	No effect on reproduction at high test concentration.	NA

<sup>1 =</sup> The 48-hr filter paper test toxicity is based on the classification of Roberts and Durough (1983).

End-points in bold are to be used in risk assessment.

Table X.9 Toxicity Values of Glyphosate Technical and its Formulations to Honeybees

Formulation Type	Reported Endpoint	Toxicity Value	Degree of Toxicity <sup>1</sup>					
Acute Oral								
Glyphosate Technical								
Glyphosate Technical (98.5%)	48-hr LD <sub>50</sub>	> 100 μg/bee	Relatively non-toxic					
Glyphosate Technical (98.5%)	LD <sub>50</sub> NOEL	> 182 µg ae/bee 182 µg ae/bee (highest concentration tested)	Relatively non-toxic					
CP67573 Technical	LD <sub>50</sub>	> 100 μg ae/bee	Relatively non-toxic					
<b>Glyphosate Formulation (With</b>	POEA)							
Glyphosate IPA salt, MON 2139 (36%)	LD <sub>50</sub>	> 100 μg/bee	Relatively non-toxic					
MON 77360 (30% w/w glyphosate a.e.)	LD <sub>50</sub> NOEL	> 30 μg ae/bee (> 100 μg EUP/bee) 15 μg ae/bee	Relatively non-toxic					
MON 78568 monoammonium salt (65.6% a.e)	LD <sub>50</sub> NOEL	> 100 μg /bee 100 μg ae/bee	Relatively non-toxic					
MON 2139 (36% a.e.)	LD <sub>50</sub>	> 100 μg a.e./bee	Relatively non-toxic					

<sup>2 =</sup> Calculated by the PMRA, where endpoint value = 1 067 000 mg a.e/ ha / ( 0.15 m [soil depth]  $\times$  100 m  $\times$  100 m  $\times$  1500 kg/ m3 [soil bulk density]).

ND = Not detected.

NR = Not reported.

NA = Not available.

Formulation Type	Reported Endpoint	Toxicity Value	Degree of Toxicity <sup>1</sup>				
Glyphosate Formulation (POEA Unknown)							
Glyphosate 360 g/L	LD <sub>50</sub> NOEL	> 86.3 μg ae/bee (> 317 μg EUP/bee) 86.3 μg ae/bee (317 μg EUP/bee) (high concentration tested)	Relatively non-toxic				
Acute Contact							
Glyphosate Technical Glyphosate Technical (97.6%)	48-hr LD <sub>50</sub>	> 100 μg/bee	Relatively non-toxic				
Glyphosate Technical (98.5%)	LD <sub>50</sub> NOEL	> 182 µg ae/bee 182 µg ae/bee (highest concentration tested)	Relatively non-toxic				
CP67573 Technical	LD <sub>50</sub>	> 100 μg ae/bee	Relatively non-toxic				
<b>Glyphosate Formulation (With</b>	POEA)						
Glyphosate IPA salt, MON 2139 (36%)	LD <sub>50</sub>	> 100 μg/bee	Relatively non-toxic				
MON 77360 (30% w/w glyĥosate a.e.)	LD <sub>50</sub> NOEL	> 30 μg ae/bee (> 100 μg EUP/bee) 30 μg ae/bee (highest concentration tested)	Relatively non-toxic				
MON 78568 monoammonium salt (65.6% a.e)	LD <sub>50</sub> NOEL	> 76.23 µg /bee 76.23 µg ae/bee (highest concentration tested)	Relatively non-toxic				
MON 6500 (31.32% a.e.)	48-hr LD <sub>50</sub> NOAEL	> 31.3 µg ae/bee 31.3 µg ae/bee <sup>2</sup> (highest concentration tested)	Relatively non-toxic				
MON 2139 (36% a.e.)	LD <sub>50</sub>	> 100 μg a.e./bee	Relatively non-toxic				
<b>Glyphosate Formulation (POE.</b>	A Unknown	î					
Glyphosate 360 g/L	LD <sub>50</sub> NOEL	> 116 μg ae/bee (> 426 μg EUP/bee) 116.3 μg ae/bee (426 μg EUP/bee) (highest concentration tested)	Relatively non-toxic				

<sup>1 =</sup> Acute and oral toxicity classification based on Atkins et al. 1981.
2 This value was reported as 319 μg ae/bee, which has been deemed to be a typo. No effects were observed up to 100 μg EUP/bee, corresponding to 31.3 μg ae/bee based on the purity of 31.32%.

Table X.10 Toxicity Values of Glyphosate Technical and its Formulations to Beneficial Insects

Species Name or Taxon	Formulation Type	Exposure	Reported Endpoint	Toxicity Value	Measurement Endpoint
Glyphosate To	echnical				
Western bigeyed bug, Geocoris pallens	Glyphosate NOS	Leaf substrate at rates up to 6.7 kg/ha	$\mathrm{LD}_{50}$	280 g a.e./ha (Duration and routes of exposure are unclear) <sup>1</sup> ; dose-response <i>increases</i> in survival and also in egg viability compared to controls	Mortality, fecundity
Glyphosate F	ormulation (WIT	TH POEA)			
Predatory mite, Typhlodro- mus pyri	MON 78568, monomammon ium salt	Glass plates Leaf substrate	7-d LR <sub>50</sub> 7-d LR <sub>50</sub> NOAER	1200 g a.e./ha; NOAER: 216 g a.e/ha > 4320 g a.e./ha; 216 g a.e/ha	Mortality, fecundity Mortality, fecundity
Parasitic wasp,	MON 78568,	Glass plates	48-hr LR <sub>50</sub> 13-d LR <sub>50</sub> NOAER:	> 108 g a.e./ha > 4320 g a.e./ha 4320 g a.e/ha	Mortality, fecundity
Aphidius rhopalosiphi	monomammon ium salt	Leaf substrate	48-hr LR <sub>50</sub> 13-d LR <sub>50</sub> NOAER:	> 4320 g a.e./ha > 4320 g a.e./ha; 4320 g a.e/ha	Mortality, fecundity
Lacewing, Chrysoperla carnea	MON 78568, monomammon ium salt	Glass plates	10-d LR <sub>50</sub>	> 4320g a.e./ha; NOAER: 4320 g a.e/ha	Mortality, fecundity
Predatory mite, Euseius victoriensis	Roundup (360 g/L)	Leaf substrate	48-h and 7-d	At 787 g a.i./ha, 2-3% mortality between 48- h and 7-d; fecundity reduced by 15.5%	Mortality and fecundity
Glyphosate fo	ormulation (POE	A UNKNOW	/N)		
Predatory mite, Typhlodro- mus pyri	Glyphosate 360 g/L, SL di-ammonium salt	Glass plates Leaf substrate	7-d LR <sub>50</sub> NOER 7-d LR <sub>50</sub> NOER	161.9 g a.e/ha 120 g a.e./ha (fecundity) 1567 g a.e/ha; 720 g a.e./ha	Mortality, fecundity Mortality, fecundity
Parasitic wasp,	Glyphosate 360 g/L, SL	Glass plates	48-hr LR <sub>50</sub> NOER	2267 g a.e./ha < 598 g a.e./ha	Mortality, fecundity
Aphidius rhopalosiphi	di-ammonium salt	Leaf substrate	48-hr LR <sub>50</sub> NOER	>5976 g a.e./ha 5976 g a.e./ha	Mortality, fecundity
Hoverfly, Episyrphus balteatus	Glyphosate 360 g/L, SL di-ammonium salt	Leaf substrate	48-hr LR <sub>50</sub> NOER	> 5976 g a.e./ha 5976 g a.e./ha	Mortality, fecundity

Species Name or Taxon	Formulation Type	Exposure	Reported Endpoint	Toxicity Value	Measurement Endpoint
Lacewing, Chrysoperla carnea	Glyphosate 360 g/L, di- ammonium salt	Glass plates	48-hr LR <sub>50</sub> NOER	> 5976 g a.e./ha 5976 g a.e./ha	Mortality, fecundity
Carabid beetle, Poecilus cupreus	Glyphosate 360 g/L, di- ammonium salt	Soil substrate	7-d LR <sub>50</sub> NOER =	> 2988 g a.e./ha 2988 g a.e./ha	Mortality, prey consumption
Staphylinid beetle, <i>Aleochara bilineata</i> ,	Glyphosate 360 g/L, di- ammonium salt	Soil substrate	28-d NOER	5976 g a.e./ha (highest rate tested)	Reproduction

<sup>&</sup>lt;sup>1</sup>The duration of exposure is not clear and the nature of the exposure appears to be a combination of contact and oral. The results of this study are not particularly useful.

Table X.11 Toxicity Values of Glyphosate Technical and its Formulations to Birds

Species Name or Taxon	Formulation Type	Reported Endpoint	Toxicity Value	Degree of Toxicity <sup>1</sup>
<b>Acute Oral</b>		-		
Glyphosate Te	echnical			
Bobwhite quail, <i>Colinus</i> virginianus	Glyphosate acid (95.6%)	LD <sub>50</sub> NOEL	> 1912 mg a.e./kg bw 1912 mg a.e./kg bw (highest concentration tested)	Practically non-toxic
Bobwhite quail, <i>Colinus</i> virginianus	Glyphosate technical (97.5%)	LD <sub>50</sub>	> 2000 mg/kg bw	Practically non-toxic
Bobwhite quail, <i>Colinus</i> virginianus	Glyphosate technical	LD <sub>50</sub>	> 3196.3 mg a.e/kg bw	Practically non-toxic
Mallard duck, <i>Anas platyrhynchos</i>	Glyphosate technical (97.5%)	LD <sub>50</sub> NOEL	> 2000 mg ae/kg bw 2000 mg a.e./kg bw (highest concentration tested)	Practically non-toxic
Canary, Serinus canaria	Glyphosate (acid, 96.3%)	LD <sub>50</sub> NOAEL ED <sub>50</sub>	> 2000 mg a.e./kg bw 1200 mg a.e./kg bw 2819 mg ae/kg bw (regurgitation)	Practically non-toxic

Species Name or Taxon	Formulation Type	Reported Endpoint	Toxicity Value	Degree of Toxicity <sup>1</sup>
Glyphosate Fo	ormulation (POEA U	Jnknown)		
Bobwhite quail, Colinus virginianus	MON 58121 – no information on the glyphosate content in the formulation	LD <sub>50</sub> NOEL NOEL	598 mg MON 58121/kg bw <sup>3</sup> 292 mg MON 58121/kg bw (mortality) < 175 mg MON 58121/kg bw (body weight and food consumption)	Formulation is slightly toxic.
Bobwhite quail, Colinus virginianus	Glyphosate monoammonium salt, 68.5% a.i. (MON 14420 formulation)	LD <sub>50</sub> NOAEL	1131 mg a.e./kg bw (1651mg formulation/kg bw) 333 mg a.e./kg bw (effect not reported)	Formulation is slightly toxic.
AMPA				
Bobwhite quail, Colinus virginianus	AMPA, 87.8%	LD <sub>50</sub> NOAEL	> 1976 mg/kg bw NOAEL: 1185 mg/kg bw	AMPA is not toxic up to the highest concentraton tested.
<b>Acute Dietary</b>				
Glyphosate Te	echnical	T		
Bobwhite quail, <i>Colinus</i> virginianus	Glyphosate acid (95.6%)	5-d LC <sub>50</sub> NOEC =	>1743 mg a.e./kg bw/day 4860 mg a.e./kg diet (highest concentration tested)	Practically non-toxic
Bobwhite quail, <i>Colinus</i> virginianus	Glyphosate acid (95.6%)	LC <sub>50</sub>	>5200 mg/kg diet (nominal) (>4971.2 mg a.e./kg diet corrected for purity); equivalent to 5-d LD <sub>50</sub> >528 mg a.e./kg bw/day <sup>2</sup>	Practically non-toxic
		NUAEC	4971.2 mg a.e./kg diet	
Bobwhite quail, <i>Colinus</i> virginianus	Glyphosate (98.5%)	LC <sub>50</sub> NOAEC	>4640 mg a.e./kg diet (>4570 mg a.e./kg diet corrected for purity); equivalent to 5-d LD <sub>50</sub> >485 mg a.e./kg bw/day <sup>2</sup> 4570 mg a.e./kg diet (highest concentration tested)	Not toxic up to highest concentration tested

Species Name or Taxon	Formulation Type	Reported Endpoint	Toxicity Value	Degree of Toxicity <sup>1</sup>
Mallard duck, Anas platyrhynchos	Glyphosate acid (95.6%)	5-d LC <sub>50</sub>	>5160 mg ae/kg diet based on measured concentrations (>4971 mg ae/kg diet based on nominal concentrations corrected for purity); equivalent to a 5-d LD <sub>50</sub> >2580 mg ae/kg bw/day 5160 mg a.e./kg diet based on mean measured concentrations (highest concentration tested)	Practically non-toxic
Glyphosate Fo	rmulation (POEA I	Unknown)		
Bobwhite quail, Colinus virginianus	MON 58121 – no information glyphosate content in the formulation	LC <sub>50</sub> NOEC =	>5620 mg MON 58121/kg diet <sup>3</sup> ; equivalent to >597 mg MON 58121/kg bw/day 3160 mg MON 58121/kg diet (body-weight gain)	Formulation is practically non-toxic
Bobwhite quail, <i>Colinus</i> virginianus	Glyphosate isopropylamine salt, 31.32% a.i. (MON65005)	LC <sub>50</sub> NOAEC	>1760 mg a.e./kg bw; equivalent to LD <sub>50</sub> >187 mg a.e./kg bw/day <sup>2</sup> 1760 mg a.e./kg bw (highest concentration tested)	Formulation is not toxic up to the highest concentration tested
Mallard duck, Anas platyrhynchos	Glyphosate isopropylamine salt, 31.32% a.i. (MON65005)	LC <sub>50</sub> NOAEC	>1760 mg a.e./kg bw; equivalent to LD <sub>50</sub> >100 mg a.e./kg bw/day <sup>2</sup> 1760 mg a.e./kg bw (highest concentration tested)	Formulation is not toxic up to the highest concentration tested
Glyphosate Fo	rmulation (With Po	<b>DEA) 21-da</b>	i	
Chicken	Roundup	21-d NOEC	45% reduced body weight at 4500 mg a.e./kg diet compared to controls after 21-days of expsoure. = 450 mg a.e./kg diet (body weight), reported to be equivalent to a 21-day dietary NOEL of approximately 43 mg a.e./kg bw/day based on a 9.5% consumption rate of body weight.	NR

Species Name or Taxon	Formulation Type	Reported Endpoint	Toxicity Value	Degree of Toxicity <sup>1</sup>
AMPA		-		
Bobwhite quail, <i>Colinus</i> virginianus	AMPA, 87.8%	LC <sub>50</sub>	>4934 mg/kg bw	AMPA is not toxic up to
Mallard duck, <i>Anas</i> platyrhynchos	AMPA, 87.8%	NOAEC	4934 mg/kg bw	the highest concentration tested
Reproduction				
Glyphosate Te	chnical			
Bobwhite quail, Colinus virginianus	Glyphosate technical (83%)	NOEC	1000 mg a.e./kg diet (highest concentration tested) (830 mg a.e./kg diet corrected for purity); equivalent to NOEL= 88 mg a.e./kg bw/day <sup>2</sup>	_
Bobwhite quail, <i>Colinus virginianus</i>	Glyphosate acid (95.6%)	NOEC	2160 mg ae/kg diet (highest concentration tested); equivalent to NOEL = 198 mg ae/kg bw/day	
Mallard duck, Anas platyrhynchos	Glyphosate (acid, 95.6%)	NOEC	2160 mg a.e./kg diet (highest concentration tested); equivalent to NOEL of 291 mg a.e./kg bw/day	_
Mallard duck, Anas platyrhynchos	Glyphosate (acid, 90.4%)	NOEC	30 mg a.e./kg diet (27 mg ae/kg diet corrected for purity) (highest concentration tested) equivalent to NOEL of 1.5 mg a.e./kg bw/day <sup>2</sup>	_
Mallard duck, Anas platyrhynchos	Glyphosate technical (83%)	NOAEC	1000 mg a.e./kg diet (830 mg ae/kg diet corrected for purity) (highest concentration tested) equivalent to NOAEL = 47 mg a.e./kg bw/day <sup>2</sup>	_

<sup>&</sup>lt;sup>1</sup> Oral and DietaryToxicity classification of bird; Hazard Evaluation Division, Standard Evaluation Procedure, USEPA, 1985.

<sup>&</sup>lt;sup>2</sup> The toxicity endpoint was converted by the reviewer from a concentration to a daily dose using the following general equation: Daily Dose = Concentration in food  $\times$  (FIR/BW). In the absence of data from the study, default adult body weights (178 g for bobwhite quail and 1082 g for mallard duck) and food ingestion rates (18.9 g dry weight food/day for bobwhite quail and 61.2 g dry weight food/day for mallard duck) were used in the calculation.

<sup>&</sup>lt;sup>3</sup>Content of glyphosate in the formulation is not reported. This endpoint cannot be used for risk assessment purposes, as the daily doses used in calculations are on an active ingredient (or, in this case, acid equivalent) basis. It is also noted that the relevance of formulation MON 58121 to Canada is not known.

Table X.12 Toxicity Values of Glyphosate Technical and its Formulations to Mammals

Species Name or Taxon	Formulation Type	Reported Endpoint	Toxicity Value	Degree of Toxicity <sup>1</sup>
Acute Oral				
Glyphosate Tec	hnical			
	Glyphosate technical (99%)	LD <sub>50</sub>	5600 mg/kg bw	Practically non-toxic
	Glyphosate technical (97.3%)	LD <sub>50</sub>	> 5000 mg/kg bw	Practically non-toxic
	Glyphosate technical (95.6%)	LD <sub>50</sub>	> 5000 mg/kg bw	Practically non-toxic
	Glyphosate technical (97.4%)	LD <sub>50</sub>	> 5000 mg/kg bw	Practically non-toxic
	Glyphosate acid (76 to 97.2%)	LD <sub>50</sub>	> 1920 to > 4860 mg a.e./kg bw (8 studies)	Practically non-toxic
Rat	Glyphostate isopropylamine salt	72 hr LD <sub>50</sub>	approximately equal to 4400 mg a.e./kg bw (based on 5957 mg a.i./kg bw)	Practically non-toxic
	Glyphostate isopropylamine salt	$\mathrm{LD}_{50}$	> 5000 mg/kg bw (equivalent to >3700 mg a.e./kg bw)	Practically non-toxic
	Glyphosate technical	LD <sub>50</sub>	4873 mg/kg bw	Practically non-toxic
	Glyphosate technical	LD <sub>50</sub>	> 5000 mg/kg bw (same value for three different studies)	Practically non-toxic
Mouse	Glyphosate technical	LD <sub>50</sub>	1568 mg/kg bw	Slightly toxic
Deer mouse	Glyphostate isopropylamine salt	LD <sub>50</sub>	> 6000 mg/kg bw (equivalent to >4440 mg a.e./kg bw)	Practically non-toxic
<b>Glyphosate For</b>	mulation (POEA U	nknown)		
	H-M2028, 11.4% a.i.	LD <sub>50</sub>	357 mg a.e./kg bw (estimated to be equivalent to 3132 mg formulation/kg bw)	Formulation is practically non-toxic.
Rat	MON 20033 (EZ- Ject Capsuls), 63% a.i.	LD <sub>50</sub>	3150 mg a.e./kg bw (5000 mg formulation/kg bw)	Formulation is practically non-toxic.
	MON 77063 (Roundup Ultradry), 65.4% a.i.	LD <sub>50</sub>	2599 mg a.e./kg bw (5827 mg formulation/kg bw)	Formulation is practically non-toxic.
	Glyphomax, isopropylamine	LD <sub>50</sub>	724 mg a.e./kg bw (3803 mg formulation/kg bw)	Formulation is practically

Species Name or Taxon	Formulation Type	Reported Endpoint	Toxicity Value	Degree of Toxicity <sup>1</sup>
	salt, 22.9% a.i.			non-toxic.
	MON 20047, 18.4% a.i. (Roundup Rainfast, 25.1% isopropylamine salt, 18.6% a.e.)	LD <sub>50</sub>	460-690 mg a.e./kg bw (3750 mg formulation/kg bw)	Formulation is practically non-toxic.
	Various glyphosate formulations	LD <sub>50</sub>	>35.5 to >4000 mg a.e./kg bw (41 studies)	Formulation is not toxic up to the highest concentration tested.
Glyphosate For	muation (With PO)	EA)		
Rat	Roundup (360 g/L, 18% surfactant)	LD <sub>50</sub>	2300 mg formulation/kg bw	Formulation is practically non-toxic.
Rat	Roundup (41% a.e., 15% surfactant)	72-hr LD <sub>50</sub>	1619 mg a.e./kg bw (5337 mg formulation/kg bw)	Formulation is practically non-toxic.
Rat	Roundup	LD <sub>50</sub>	>5000 mg/kg bw (unit for exposure not specified)	Formulation is practically non-toxic.
Mouse	Roundup	LD <sub>50</sub>	2300 mg formulation/kg bw (unit for exposure not specified)	Formulation is practically non-toxic.
Two-generation	Reproduction (Die	etary Exposure)	,	
<b>Gyphosate Tecl</b>	hnical			
Rat	Glyphosate technical (97.7%)	Parental: NOAEL Offspring: NOAEL Repro: NOAEL	685/779 mg/kg bw/day (males/females) (decreased body weight and body-weight gain)  115/160 mg/kg bw/day (males/females) (decreased body weight)  1768/2322 mg/kg bw/day (males/females) (highest concentration tested)	_
	Glyphosate technical (99.2%)	Parental: NOAEL Offspring:	143/179 mg/kg bw/day (males/females) (decreased body weight and body-weight gain)	_

Species Name or Taxon	Formulation Type	Reported Endpoint	Toxicity Value	Degree of Toxicity <sup>1</sup>
		NOAEL  Repro: NOAEL	488/595 mg/kg bw/day (males/females) (highest concentration tested)	
			488/595 mg/kg bw/day (males/females) (highest concentration tested)	
		Parental: NOAEL Offspring:	985/1054 mg/kg bw/day (males/females) (highest concentration tested)	
	Glyphosate technical (98%)	NOAEL  Repro: NOAEL	99.4/104 mg/kg bw/day (males/females) (decreased body weight)	_
			985/1054 mg/kg bw/day (males/females) (highest concentration tested)	
	Glyphosate technical (97.67%)	NOAEL LOAEL	500 mg/kg bw/day (decreased body-weight gain in F1a, F2a and F2b male and female pups during lactation) 1500 mg/kg bw	
	on (Dietary Exposur	<u>·e)</u>		
Glyphosate Tec	chnical	NOAEL	740 /1 1 /1	
Rat	Glyphosate acid (98.7%)	NOAEL LOAEL	740 mg/kg bw/day (decreased body weight in parents and pups and equivocal decrease in average litter size) 2268 mg/kg bw/day	_
	on (Dietary Exposu	re)		
Rat	Glyphosate acid	NOAEL	30 mg/kg bw/day (highest concentration tested)	_
	1	I		

<sup>&</sup>lt;sup>1</sup> According to USEPA Hazard Classification Scheme (1985).

Table X.13 Toxicity Values of Glyphosate Technical and its Formulations to Terrestrial Plant – Seedling Emergence

Species Name or Taxon	Formulation Type	Study Duration	Reported Endpoint	Toxicity Value (kg a.e./ha)	Measurement Endpoint			
Glyphosate Technic	Glyphosate Technical							
Tomato, Solanum lycopersicum	Technical	21-d	EC <sub>25</sub> - EC <sub>50</sub>	1.57-3.25	Dry weight			
Corn, Zea mays	Technical	21-d	EC <sub>25</sub> - EC <sub>50</sub>	> 4.48- > 4.48	Survival, plant height, dry weight			
Oat, Avena sativa	Technical	21-d	EC <sub>25</sub> - EC <sub>50</sub>	> 4.48- > 4.48	Survival, plant height, dry weight			
Oat, Avena sativa	CP-70139 IPA 50%	14-d	EC <sub>25</sub> - EC <sub>50</sub>	> 11.21- >11.21	Emergence			
Onion, Allium cepa	Technical	21-d	EC <sub>25</sub> - EC <sub>50</sub>	2.02-4.26	Plant height			
Wheat, Triticum aestivum	Technical	21-d	EC <sub>25</sub> - EC <sub>50</sub>	> 4.48- > 4.48	Survival, plant height, dry weight			
Radish, Raphanu sativus	Technical	21-d	EC <sub>25</sub> - EC <sub>50</sub>	> 4.48- > 4.48	Survival			
Cucumber, Cucumis sativus	Technical	21-d	EC <sub>25</sub> - EC <sub>50</sub>	> 4.48- > 4.48	Survival, plant height, dry weight			
Sunflower, Helianthus annuus	Technical	21-d	EC <sub>25</sub> - EC <sub>50</sub>	> 4.48- > 4.48	Survival, plant height, dry weight			
Carrot, Daucus carota	Technical	21-d	EC <sub>25</sub> - EC <sub>50</sub>	2.35-4.48	Plant height			
Rice, Oryza sativa	CP-70139 IPA 50%	14-d	EC <sub>25</sub> - EC <sub>50</sub>	> 11.21- >11.21	Emergence			
Sorghum, Sorghum bicolor	CP-70139 IPA 50%	14-d	EC <sub>25</sub> - EC <sub>50</sub>	> 11.21- >11.21	Emergence			
Sugar beet, <i>Beta</i> vulgaris	CP-70139 IPA 50%	14-d	EC <sub>25</sub> - EC <sub>50</sub>	> 11.21- >11.21	Emergence			
Soybean, <i>Glycine</i> max	Technical	21-d	EC <sub>25</sub> - EC <sub>50</sub>	> 4.48- > 4.48	Survival, plant height, dry weight			
Soybean, <i>Glycine</i> max	CP-70139 IPA 50%	14-d	EC <sub>25</sub> - EC <sub>50</sub>	> 11.21- >11.21	Emergence			
Coklebur, <i>Xanthium strumarium</i>	CP-70139 IPA 50%	14-d	EC <sub>25</sub> - EC <sub>50</sub>	> 11.21- >11.21	Emergence			
Spiny coklebur,	CP-70139 IPA	14-d	EC <sub>25</sub> -	> 11.21-	Emergence			

Species Name or Taxon	Formulation Type	Study Duration	Reported Endpoint	Toxicity Value (kg a.e./ha)	Measurement Endpoint
Xanthium spinosum	50%		EC <sub>50</sub>	>11.21	
Downy brome, Bromus tectorum	CP-70139 IPA 50%	14-d	EC <sub>25</sub> - EC <sub>50</sub>	> 11.21- >11.21	Emergence
Proso millet, Panicum miliaceum	CP-70139 IPA 50%	14-d	EC <sub>25</sub> - EC <sub>50</sub>	>11.21- >11.21	Emergence
Barnyard grass, Echinochloa crusgalli	CP-70139 IPA 50%	14-d	EC <sub>25</sub> - EC <sub>50</sub>	>11.21- >11.21	Emergence
Large crabgrass, Digitaria sanguinalis	CP-70139 IPA 50%	14-d	EC <sub>25</sub> - EC <sub>50</sub>	>11.21- >11.21	Emergence
Wild buckwheat, Polygonum convolvulus	CP-70139 IPA 50%	14-d	EC <sub>25</sub> - EC <sub>50</sub>	>11.21- >11.21	Emergence
Morning glory, <i>Ipomea spp.</i>	CP-70139 IPA 50%	14-d	EC <sub>25</sub> - EC <sub>50</sub>	>11.21- >11.21	Emergence
Hemp sesbania, Sesbania exalta	CP-70139 IPA 50%	14-d	EC <sub>25</sub> - EC <sub>50</sub>	>11.21- >11.21	Emergence
Common lambsquater, <i>Chenopodium album</i>	CP-70139 IPA 50%	14-d	EC <sub>25</sub> - EC <sub>50</sub>	>11.21- >11.21	Emergence
Pensylvania smartweed, Polygonum pensylvanicum	CP-70139 IPA 50%	14-d	EC <sub>25</sub> - EC <sub>50</sub>	>11.21- >11.21	Emergence
Velvet leaf, Abutilon theophrasti	CP-70139 IPA 50%	14-d	EC <sub>25</sub> - EC <sub>50</sub>	>11.21- >11.21	Emergence
<b>Glyphosate Formul</b>	ation (Non-POEA)				
Corn, Zea mays	Glyphosate acid, wettable powder, 48.3%	28-d	EC <sub>25</sub> - EC <sub>50</sub>	> 4.48- > 4.48	Emergence, dry weight
Wheat, Triticum aestivum	Glyphosate acid, wettable powder, 48.3%	28-d	EC <sub>25</sub> - EC <sub>50</sub>	> 4.48- > 4.48	Emergence, dry weight
Wild oat, Avena fatua	Glyphosate acid, wettable powder, 48.3%	28-d	EC <sub>25</sub> - EC <sub>50</sub>	> 4.48- > 4.48	Emergence, dry weight
Armada Wheat,  Triticum aestivum cv. Armada	Glyphosate acid, wettable powder, 48.3%	28-d	EC <sub>25</sub> - EC <sub>50</sub>	> 4.48- > 4.48	Emergence, dry weight

Species Name or Taxon	Formulation Type	Study Duration	Reported Endpoint	Toxicity Value (kg a.e./ha)	Measurement Endpoint
Sugar beet, Beta vulgaris	Glyphosate acid, wettable powder, 48.3%	28-d	EC <sub>25</sub> - EC <sub>50</sub>	> 4.48- > 4.48	Emergence, dry weight
Soybean, Glycine max	Glyphosate acid, wettable powder, 48.3%	28-d	EC <sub>25</sub> - EC <sub>50</sub>	> 4.48- > 4.48	Emergence, dry weight
oilseed rape, Brassica napus	Glyphosate acid, wettable powder, 48.3%	28-d	EC <sub>25</sub> - EC <sub>50</sub>	> 4.48- > 4.48	Emergence, dry weight
Goose grass, Eleusine indica	Glyphosate acid, wettable powder, 48.3%	28-d	EC <sub>25</sub> - EC <sub>50</sub>	> 4.48- > 4.48	Emergence, dry weight
Purple nutsedge, Cyperus rotundus	Glyphosate acid, wettable powder, 48.3%	28-d	EC <sub>25</sub> - EC <sub>50</sub>	> 4.48- > 4.48	Emergence, dry weight
Spiny cocklebur, Xanthium spinosum	Glyphosate acid, wettable powder, 48.3%	28-d	EC <sub>25</sub> - EC <sub>50</sub>	> 4.48- > 4.48	Emergence, dry weight
Sicklepod, Senna obtusifolia	Glyphosate acid, wettable powder, 48.3%	28-d	EC <sub>25</sub> - EC <sub>50</sub>	> 4.48- >4.48	Emergence, dry weight

Table X.14 Toxicity Values of Glyphosate Technical and its Formulations to Terrestrial Plant – Vegetative Vigour

Species Name or Taxon (Latin)	Formulation Type	Study Duration (Day)	Endpoint Type	Toxicity Value (kg a.e./ha)	Measurement Endpoint
<b>Glyphosate Technical</b>					
Onion, Allium cepa	Glyphosate acid (96.6% purity)	21	EC <sub>25</sub>	0.95	Dry weight
Onion, Allium cepa	Glyphosate IPA	21	EC <sub>25</sub>	0.72	Dry weight
Oat, Avena sativa	Glyphosate acid (96.6% purity)	21	EC <sub>25</sub>	0.43	Dry weight
Oat, Avena sativa	Glyphosate IPA	21	EC <sub>25</sub>	0.74	Dry weight, survival
Cabbage, <i>Brassica</i> oleraceae var. capitata	Glyphosate acid (96.6% purity)	21	EC <sub>25</sub>	0.34	Dry weight

Species Name or Taxon (Latin)	Formulation Type	Study Duration (Day)	Endpoint Type	Toxicity Value (kg a.e./ha)	Measurement Endpoint
Cucumber, Cucumis sativus	Glyphosate acid (96.6% purity)	21	EC <sub>25</sub>	0.46	Dry weight
Cucumber, Cucumis sativus	Glyphosate IPA	21	EC <sub>25</sub>	0.51	Plant height
Carrot, Daucus carota	Glyphosate IPA	21	EC <sub>25</sub>	0.33	Dry weight
Soybean, Glycine max	Glyphosate acid (96.6% purity)	21	EC <sub>25</sub>	0.47	Dry weight
Soybean, Glycine max	Glyphosate IPA	21	EC <sub>25</sub>	0.33	Dry weight
Sunflower, Helianthus annuus	Glyphosate IPA	21	EC <sub>25</sub>	0.15	Dry weight
Lettuce, Lactuca sativa	Glyphosate acid (96.6% purity)	21	EC <sub>25</sub>	0.45	Dry weight
Perennial rygrass, Lolium perenne	Glyphosate acid (96.6% purity)	21	EC <sub>25</sub>	0.90	Dry weight
Radish, Raphanus sativus	Glyphosate acid (96.6% purity)	21	EC <sub>25</sub>	0.16	Dry weight
Radish, Raphanus sativus	Glyphosate IPA	21	EC <sub>25</sub>	0.09	Dry weight
Tomato, Solanum lycopersicum	Glyphosate acid (96.6% purity)	21	EC <sub>25</sub>	0.10	Dry weight
Tomato, Solanum lycopersicum	Glyphosate IPA	21	EC <sub>25</sub>	0.24	Dry weight
Wheat, <i>Triticum</i> aestivum (winter)	Glyphosate IPA	21	EC <sub>25</sub>	0.20	Dry weight
Corn, Zea mays	Glyphosate acid (96.6% purity)	21	EC <sub>25</sub>	0.41	Dry weight
Corn, Zea mays	Glyphosate IPA	21	EC <sub>25</sub>	0.30	Dry weight
Onion, Allium cepa	Glyphosate acid (96.6% purity)	21	EC <sub>50</sub>	1.79	Dry weight
Onion, Allium cepa	Glyphosate IPA	21	EC <sub>50</sub>	0.74	Dry weight

Species Name or Taxon (Latin)	Formulation Type	Study Duration (Day)	Endpoint Type	Toxicity Value (kg a.e./ha)	Measurement Endpoint
Oat, Avena sativa	Glyphosate acid (96.6% purity)	21	EC <sub>50</sub>	0.87	Dry weight
Oat, Avena sativa	Glyphosate IPA	21	EC <sub>50</sub>	0.74	Dry weight, survival
Cabbage, <i>Brassica</i> oleraceae var. capitata	Glyphosate acid (96.6% purity)	21	EC <sub>50</sub>	0.74	Dry weight
Cucumber, Cucumis sativus	Glyphosate acid (96.6% purity)	21	EC <sub>50</sub>	0.90	Dry weight
Cucumber, Cucumis sativus	Glyphosate IPA	21	EC <sub>50</sub>	0.74	Dry weight, height
Carrot, Daucus carota	Glyphosate IPA	21	EC <sub>50</sub>	0.65	Dry weight
Soybean, Glycine max	Glyphosate acid (96.6% purity)	21	EC <sub>50</sub>	0.97	Dry weight
Soybean, Glycine max	Glyphosate IPA	21	EC <sub>50</sub>	0.66	Dry weight
Sunflower, Helianthus annuus	Glyphosate IPA	21	EC <sub>50</sub>	0.30	Dry weight
Lettuce, Lactuca sativa	Glyphosate acid (96.6% purity)	21	EC <sub>50</sub>	0.76	Dry weight
Perennial rygrass, Lolium perenne	Glyphosate acid (96.6% purity)	21	EC <sub>50</sub>	1.34	Dry weight
Radish, Raphanus sativus	Glyphosate acid (96.6% purity)	21	EC <sub>50</sub>	0.25	Dry weight
Radish, Raphanus sativus	Glyphosate IPA	21	EC <sub>50</sub>	0.25	Survival
Tomato, Solanum lycopersicum	Glyphosate acid (96.6% purity)	21	EC <sub>50</sub>	0.15	Dry weight
Tomato, Solanum lycopersicum	Glyphosate IPA	21	EC <sub>50</sub>	0.53	Dry weight
Wheat, Triticum aestivum (winter)	Glyphosate IPA	21	EC <sub>50</sub>	0.65	Dry weight
Corn, Zea mays	Glyphosate acid (96.6% purity)	21	EC <sub>50</sub>	0.75	Dry weight

Species Name or Taxon (Latin)	Formulation Type	Study Duration (Day)	Endpoint Type	Toxicity Value (kg a.e./ha)	Measurement Endpoint
Corn, Zea mays	Glyphosate IPA	21	EC <sub>50</sub>	0.64	Dry weight
Glyphosate Formulati	on (Non-POEA)				
Okra, Abelmoshus esculentus	Glyphosate acid wettable powder, 48.3%	28	EC <sub>25</sub>	0.17	Dry weight
Onion, Allium cepa	80 WDG, 75%	27	EC <sub>25</sub>	0.31	N/A
Oat, Avena sativa	Glyphosate acid wettable powder, 48.3%	28	EC <sub>25</sub>	0.20	Dry weight
Sugar beet, Beta vulgaris	Glyphosate acid wettable powder, 48.3%	28	EC <sub>25</sub>	0.18	Dry weight
Sugar beet, <i>Beta</i> vulgaris	80 WDG, 75%	27	EC <sub>25</sub>	0.24	N/A
Oilseed rape, Brassica napus	Glyphosate acid wettable powder, 48.3%	28	EC <sub>25</sub>	0.06	Dry weight
Cucumber, Cucumis sativus	Glyphosate acid wettable powder, 48.3%	28	EC <sub>25</sub>	0.17	Dry weight
Cucumber, Cucumis sativus	80 WDG, 75%	27	EC <sub>25</sub>	0.50	N/A
Purple nutsedge, Cyperus rotundus	Glyphosate acid wettable powder, 48.3%	28	EC <sub>25</sub>	0.86	Dry weight
Soybean, Glycine max	Glyphosate acid wettable powder, 48.3%	28	EC <sub>25</sub>	0.15	Dry weight
Soybean, Glycine max	80 WDG, 75%	27	EC <sub>25</sub>	0.36	N/A
Sunflower, Helianthus annuus	80 WDG, 75%	27	EC <sub>25</sub>	0.18	N/A
Lettuce, Lactuca sativa	Glyphosate acid wettable powder, 48.3%	28	EC <sub>25</sub>	0.24	Dry weight
Pea, Pisum sativum	80 WDG, 75%	27	EC <sub>25</sub>	1.00	N/A
Radish, Raphanus sativus	Glyphosate acid wettable powder, 48.3%	28	EC <sub>25</sub>	0.47	Dry weight
Radish, Raphanus sativus	80 WDG, 75%	27	EC <sub>25</sub>	0.10	N/A
Sorghum, Sorghum bicolor	80 WDG, 75%	27	EC <sub>25</sub>	0.07	N/A

Species Name or Taxon (Latin)	Formulation Type	Study Duration (Day)	Endpoint Type	Toxicity Value (kg a.e./ha)	Measurement Endpoint
Wheat, Triticum aestivum	Glyphosate acid wettable powder, 48.3%	28	EC <sub>25</sub>	0.13	Dry weight
Wheat, Triticum aestivum	80 WDG, 75%	27	EC <sub>25</sub>	0.25	N/A
Corn, Zea mays	Glyphosate acid wettable powder, 48.3%	28	EC <sub>25</sub>	0.16	Dry weight
Corn, Zea mays	80 WDG, 75%	27	EC <sub>25</sub>	0.39	N/A
Okra, Abelmoshus esculentus	Glyphosate acid wettable powder, 48.3%	28	EC <sub>50</sub>	0.34	Dry weight
Oat, Avena sativa	Glyphosate acid wettable powder, 48.3%	28	EC <sub>50</sub>	0.34	Dry weight
Sugar beet, Beta vulgaris	Glyphosate acid wettable powder, 48.3%	28	EC <sub>50</sub>	0.40	Dry weight
Oilseed rape, Brassica napus	Glyphosate acid wettable powder, 48.3%	28	EC <sub>50</sub>	0.16	Dry weight
Cucumber, Cucumis sativus	Glyphosate acid wettable powder, 48.3%	28	EC <sub>50</sub>	0.40	Dry weight
Purple nutsedge, Cyperus rotundus	Glyphosate acid wettable powder, 48.3%	28	EC <sub>50</sub>	1.30	Dry weight
Soybean, Glycine max	Glyphosate acid wettable powder, 48.3%	28	EC <sub>50</sub>	0.35	Dry weight
Lettuce, Lactuca sativa	Glyphosate acid wettable powder, 48.3%	28	EC <sub>50</sub>	0.40	Dry weight
Radish, Raphanus sativus	Glyphosate acid wettable powder, 48.3%	28	EC <sub>50</sub>	1.10	Dry weight
Wheat, Triticum aestivum	Glyphosate acid wettable powder, 48.3%	28	EC <sub>50</sub>	0.23	Dry weight
Corn, Zea mays	Glyphosate acid wettable powder, 48.3%	28	EC <sub>50</sub>	0.28	Dry weight

Species Name or Taxon (Latin)	Formulation Type	Study Duration (Day)	Endpoint Type	Toxicity Value (kg a.e./ha)	Measurement Endpoint
English daisy, Bellis perennis	Roundup bio®	21	EC <sub>50</sub>	0.014	Dry weight
Cornflower, Centaurea cyanus	Roundup bio®	21	EC <sub>50</sub>	0.029	Dry weight
Elecampane, <i>Inula</i> helenium	Roundup bio®	21	EC <sub>50</sub>	0.043	Dry weight
Black-eyed Susan, Rudbeckia hirta	Roundup bio®	21	EC <sub>50</sub>	0.025	Dry weight
Canada Goldenrod, Solidago canadensis	Roundup bio®	21	EC <sub>50</sub>	0.024	Dry weight
Motherworth, <i>Leonorus cardiaca</i>	Roundup bio®	21	EC <sub>50</sub>	0.036	Dry weight
Spearmint, Mentha spicata	Roundup bio®	21	EC <sub>50</sub>	0.018	Dry weight
Catnip, Nepetea cataria	Roundup bio®	21	EC <sub>50</sub>	0.040	Dry weight
Heal-all, Prunella vulgaris	Roundup bio®	21	EC <sub>50</sub>	0.028	Dry weight
Wild buckwheat, Polygonum convolvulus	Roundup bio®	21	EC <sub>50</sub>	0.016	Dry weight
Curled dock, <i>Rumex</i> crispus	Roundup bio®	21	EC <sub>50</sub>	0.028	Dry weight
Scarlett pimpernel, Anagallis arvensis	Roundup bio®	21	EC <sub>50</sub>	0.018	Dry weight
Foxglove, Digitalis purpurea	Roundup bio®	21	EC <sub>50</sub>	0.065	Dry weight
Wild mustard, Sinapis arvensis	Roundup bio®	21	EC <sub>50</sub>	0.019	Dry weight
Common poppy, Papaver rhoeas	Roundup bio®	21	EC <sub>50</sub>	0.019	Dry weight
Glyphosate Formulati	on (With POEA)				
English daisy, Bellis perennis (NAW)	Roundup original® or Vision®	28	EC <sub>25</sub>	0.060	Biomass inhibition
English daisy, Bellis perennis (UK)	Roundup original® or Vision®	28	EC <sub>25</sub>	0.067	Biomass inhibition
English daisy, Bellis perennis (GER)	Roundup original® or Vision®	28	EC <sub>25</sub>	0.098	Biomass inhibition

Species Name or Taxon (Latin)	Formulation Type	Study Duration (Day)	Endpoint Type	Toxicity Value (kg a.e./ha)	Measurement Endpoint
Blue grama grass, Bouteloua gracilis	Roundup original® or Vision®	28	EC <sub>25</sub>	0.183	Biomass inhibition
Broccoli, <i>Brassica</i> oleracea var. italica	Roundup original® or Vision®	28	EC <sub>25</sub>	0.043	Biomass inhibition
Shepherd's purse, Capsella bursa- pastoris	Roundup original® or Vision®	28	EC <sub>25</sub>	0.135	Biomass inhibition
Cornflower, Centaurea cyanus (NAW)	Roundup original® or Vision®	28	EC <sub>25</sub>	0.235	Biomass inhibition
Cornflower, Centaurea cyanus (UK)	Roundup original® or Vision®	28	EC <sub>25</sub>	0.218	Biomass inhibition
Cornflower, Centaurea cyanus (GER)	Roundup original® or Vision®	28	EC <sub>25</sub>	0.195	Biomass inhibition
Mouse-eared chickweed, <i>Cerastium</i> fontanum	Roundup original® or Vision®	28	EC <sub>25</sub>	0.391	Biomass inhibition
Ox-eye-daisy, Chrysanthemum leucanthemum (spring)	Roundup original® or Vision®	28	EC <sub>25</sub>	0.965	Biomass inhibition
Ox-eye-daisy, Chrysanthemum leucanthemum (fall)	Roundup original® or Vision®	28	EC <sub>25</sub>	0.113	Biomass inhibition
Ox-eye-daisy, Chrysanthemum leucanthemum (winter)	Roundup original® or Vision®	28	EC <sub>25</sub>	0.821	Biomass inhibition
Ox-eye-daisy, Chrysanthemum leucanthemum	Roundup original® or Vision®	28	EC <sub>25</sub>	1.258	Biomass inhibition
Foxglove, Digitalis purpurea (NAW)	Roundup original® or Vision®	28	EC <sub>25</sub>	0.156	Biomass inhibition
Foxglove, Digitalis purpurea (NAE)	Roundup original® or Vision®	28	EC <sub>25</sub>	0.228	Biomass inhibition
Foxglove, Digitalis purpurea (GER)	Roundup original® or Vision®	28	EC <sub>25</sub>	0.104	Biomass inhibition

Species Name or Taxon (Latin)	Formulation Type	Study Duration (Day)	Endpoint Type	Toxicity Value (kg a.e./ha)	Measurement Endpoint
Buckwheat, Fagopyrum esculentum	Roundup original® or Vision®	28	EC <sub>25</sub>	0.196	Biomass inhibition
White avens, Geum canadense (spring)	Roundup original® or Vision®	28	EC <sub>25</sub>	0.450	Biomass inhibition
White avens, <i>Geum</i> canadense (summer)	Roundup original® or Vision®	28	EC <sub>25</sub>	0.042	Biomass inhibition
Sunflower,  Helianthus annuus var. "Teddybear"	Roundup original® or Vision®	28	EC <sub>25</sub>	0.061	Biomass inhibition
Elecampane, Inula helenium (NAW)	Roundup original® or Vision®	28	EC <sub>25</sub>	0.761	Biomass inhibition
Elecampane, Inula helenium (NAE)	Roundup original® or Vision®	28	EC <sub>25</sub>	0.100	Biomass inhibition
Lettuce, <i>Lactuca</i> sativa var. "Tom Thumb" (spring)	Roundup original® or Vision®	28	EC <sub>25</sub>	0.007	Biomass inhibition
Lettuce, <i>Lactuca</i> sativa var. "Tom Thumb" (summer)	Roundup original® or Vision®	28	EC <sub>25</sub>	0.003	Biomass inhibition
Lettuce, <i>Lactuca</i> sativa var. "Tom Thumb" (winter)	Roundup original® or Vision®	28	EC <sub>25</sub>	0.404	Biomass inhibition
Lettuce, <i>Lactuca</i> sativa var. "Tom Thumb"	Roundup original® or Vision®	28	EC <sub>25</sub>	0.790	Biomass inhibition
Perennial ryegrass, Lolium perenne	Roundup original® or Vision®	28	EC <sub>25</sub>	0.206	Biomass inhibition
Water Hore-hound,  Lycopus americanus (spring)	Roundup original® or Vision®	28	EC <sub>25</sub>	0.141	Biomass inhibition
Water Hore-hound,  Lycopus americanus  (fall)	Roundup original® or Vision®	28	EC <sub>25</sub>	0.087	Biomass inhibition
Water Hore-hound, Lycopus americanus (winter)	Roundup original® or Vision®	28	EC <sub>25</sub>	0.058	Biomass inhibition

Species Name or Taxon (Latin)	Formulation Type	Study Duration (Day)	Endpoint Type	Toxicity Value (kg a.e./ha)	Measurement Endpoint
Yellow sweet clover, Melilotus officinalis	Roundup original® or Vision®	28	EC <sub>25</sub>	0.118	Biomass inhibition
Tobacco, Nicotiana rustica	Roundup original® or Vision®	28	EC <sub>25</sub>	0.114	Biomass inhibition
Tioga-deer- tongue grass, Panicum clandestinum	Roundup original® or Vision®	28	EC <sub>25</sub>	0.178	Biomass inhibition
Common poppy, Papaver rhoeas	Roundup original® or Vision®	28	EC <sub>25</sub>	0.129	Biomass inhibition
Pokeweed, Phytolacca americana	Roundup original® or Vision®	28	EC <sub>25</sub>	0.157	Biomass inhibition
Pennsylvania smartweed, Polygonum pensylvanicum	Roundup original® or Vision®	28	EC <sub>25</sub>	0.241	Biomass inhibition
Heal-all, Prunella vulgaris (NAW)	Roundup original® or Vision®	28	EC <sub>25</sub>	0.215	Biomass inhibition
Heal-all, Prunella vulgaris (UK)	Roundup original® or Vision®	28	EC <sub>25</sub>	0.066	Biomass inhibition
Heal-all, Prunella vulgaris (GER)	Roundup original® or Vision®	28	EC <sub>25</sub>	0.204	Biomass inhibition
Black-eyed Susan, Rudbeckia hirta (NAW)	Roundup original® or Vision®	28	EC <sub>25</sub>	1.299	Biomass inhibition
Black-eyed Susan, Rudbeckia hirta (MID)	Roundup original® or Vision®	28	EC <sub>25</sub>	1.415	Biomass inhibition
Black-eyed Susan, Rudbeckia hirta (NAE)	Roundup original® or Vision®	28	EC <sub>25</sub>	1.043	Biomass inhibition
Black-eyed Susan, Rudbeckia hirta (GER)	Roundup original® or Vision®	28	EC <sub>25</sub>	0.842	Biomass inhibition
Black-eyed Susan, Rudbeckia hirta (spring)	Roundup original® or Vision®	28	EC <sub>25</sub>	0.536	Biomass inhibition

Species Name or Taxon (Latin)	Formulation Type	Study Duration (Day)	Endpoint Type	Toxicity Value (kg a.e./ha)	Measurement Endpoint
Black-eyed Susan, Rudbeckia hirta (fall)	Roundup original® or Vision®	28	EC <sub>25</sub>	0.055	Biomass inhibition
Curled dock, Rumex crispus (NAE)	Roundup original® or Vision®	28	EC <sub>25</sub>	0.364	Biomass inhibition
Curled dock, Rumex crispus (PEN)	Roundup original® or Vision®	28	EC <sub>25</sub>	0.404	Biomass inhibition
Curled dock, Rumex crispus (UK)	Roundup original® or Vision®	28	EC <sub>25</sub>	0.629	Biomass inhibition
Climbing nightshade, Solanum dulcamara	Roundup original® or Vision®	28	EC <sub>25</sub>	0.090	Biomass inhibition
Tomato, <i>Solanum lycopersicum</i> var. "Beefsteak" (summer)	Roundup original® or Vision®	28	EC <sub>25</sub>	0.033	Biomass inhibition
Tomato, Solanum lycopersicum var. "Beefsteak" (winter)	Roundup original® or Vision®	28	EC <sub>25</sub>	0.004	Biomass inhibition
Canada Goldenrod, Solidago canadensis (ON)	Roundup original® or Vision®	28	EC <sub>25</sub>	0.246	Biomass inhibition
Canada Goldenrod, Solidago canadensis (GER)	Roundup original® or Vision®	28	EC <sub>25</sub>	0.178	Biomass inhibition
Wheat, Triticum aestivum (spring)	Roundup original® or Vision®	28	EC <sub>25</sub>	2.136	Biomass inhibition
Wheat, Triticum aestivum (winter)	Roundup original® or Vision®	28	EC <sub>25</sub>	2.136	Biomass inhibition
Blue vervain, Verbena hastata	Roundup original® or Vision®	28	EC <sub>25</sub>	0.450	Biomass inhibition
Tufted vetch, Vicia americana  a Ecotype: NAW = North A	Roundup original® or Vision®	28	EC <sub>25</sub>	0.304	Biomass inhibition

<sup>&</sup>lt;sup>a</sup> Ecotype: NAW = North America West; NAE = North America East; UK = United Kingdom; GER = Germany; ON = Ontario; MID = North America Middle; PEN = Pennsylvania

Table X.15 Effects of Single Exposure to a Glyphosate Formulation (Roundup Herbicide) on Two-Year-Old Green Ash, *Fraxinus subintegerrima*, Under Field Conditions (PMRA 1883054)

Measurement Endpoint	NOEC	LOEC	EC <sub>25</sub>	EC <sub>50</sub>
	(kg a.e./ha)	(kg a.e./ha)	(kg a.e./ha)	(kg a.e./ha)
Budbreak	0.265	>0.265	0.461 (Day 15)	9.089 (Day 15)
Cm of new growth	0.088	0.265	0.070 (Day	0.536 (Day
Cili of new growth	0.088	0.203	257)	257)
			0.252 (Day	0.624 (Day
Malformed leaves	0.000	0.265	296)	296)
Wanoimed leaves	0.088	0.263	0.691 (Day	2.115 (Day
			367)	367)
Plants damaged	0.009	0.088	0.125 (Day	0.293 (Day
Fiants damaged	0.009	0.088	367)	367)
Plants with stunted	< 0.009	0.009	0.019	0.029
terminals	< 0.009	0.009	0.019	0.029

Table X.16 Toxicity Effects of Glyphosate Technical, Glyphosate Formulations, the Transformation Products AMPA and the Formulant POEA to Aquatic Organisms

Species Name or Taxon	Formulation Type	Duration	Reported Endpoint	Toxicity Value (mg a.e./L)*	Measurement Endpoint				
Freshwater Invert	Freshwater Invertebrate Acute Data								
Glyphosate Techn	ical								
Daphnia magna	Glyphosate acid	24 hr	$LC_{50}$	129.4	Immobilization				
Daphnia magna	Glyphosate technical 98.9%	24 hr	EC <sub>50</sub>	123.6	Immobilization				
Daphnia magna	Glyphosate acid 97.3% a.e.	24 hr	EC <sub>50</sub>	840	Immobilization				
Daphnia magna	Glyphosate	24 hr	EC <sub>50</sub>	234	Immobilization				
Daphnia magna (juvenile)	40% glyphosate IPA	48 hr	EC <sub>50</sub>	1	Immobilization				
Daphnia magna (juvenile)	40% glyphosate IPA	48 hr	EC <sub>50</sub>	5.3	Immobilization				
Daphnia magna (adult)	40% glyphosate IPA	48 hr	EC <sub>50</sub>	16.3	Immobilization				
Daphnia magna	Glyphosate technical	48 hr	EC <sub>50</sub>	84	Immobilization				
Daphnia magna	Glyphosate acid 83% a.e.	48 hr	EC <sub>50</sub>	760	Immobilization				
Daphnia magna	Glyphosate	48 hr	EC <sub>50</sub>	1900	Immobilization				

Species Name or Taxon	Formulation Type	Duration	Reported Endpoint	Toxicity Value (mg a.e./L)*	Measurement Endpoint
Chironomus plumosus	Glyhosate acid, 96.7%	48 hr	EC <sub>50</sub>	53.2	Mortality
Ceriodaphnia dubia	Glyphosate acid	48 hr	EC <sub>50</sub>	147	Mortality
Ceriodaphnia dubia	Glyphosate IPA salt	48 hr	EC <sub>50</sub>	415	Mortality
Lampsilis siliquoidea (larvae)	Glyphosate (technical grade)	48 hr	EC <sub>50</sub>	> 200	Survival (shell closure response)
Lampsilis siliquoidea (Juvenile)	Glyphosate (technical grade)	96 hr	EC <sub>50</sub>	> 200	Mortality (based on foot movement)
Lampsilis siliquoidea (larvae)	Glyphosate IPA (technical grade)	48 hr	EC <sub>50</sub>	5	Survival (shell closure response)
Lampsilis siliquoidea (Juvenile)	Glyphosate IPA (technical grade)	96 hr	EC <sub>50</sub>	7.2	Mortality (based on foot movement)
Daphnia magna	Glyphos Bio CHA 4521 (30.9% ae)	48 hr	LC <sub>50</sub>	309	Immobilization
Daphnia magna	Glyphos Bio CHA 4525	48 hr	$LC_{50}$	377	Immobilization
Daphnia magna	Glyphosate IPA, 10 % with surfactant Geronol CF/AR	48 hr	LC <sub>50</sub>	810	Immobilization
Daphnia magna	Glyphosate IPA, 35% with surfactant Geronol CF/AR	48 hr	LC <sub>50</sub>	610	Immobilization
Daphnia magna	Glyphosate IPA, 36%, with surfactant Geronol CF/AR	48 hr	LC <sub>50</sub>	220	Immobilization
Daphnia magna	Glyphosate IPA, 45% with surfactant Geronol CF/AR	48 hr	LC <sub>50</sub>	365	Immobilization
Daphnia magna	Glyphosate IPA, 46% (MON77945	48 hr	LC <sub>50</sub>	833	Immobilization

Species Name or Taxon	Formulation Type	Duration	Reported Endpoint	Toxicity Value (mg a.e./L)*	Measurement Endpoint
Daphnia magna	Glyphosate IPA, 62.4%, no surfactant	48 hr	LC <sub>50</sub>	401.3	Immobilization
Daphnia magna	Glyphosate IPA (X-77 surfactant)	48 hr	EC <sub>50</sub>	> 39	Immobilization
Daphnia magna	Glyphosate (80WDG formulation), 80%	48 hr	LC <sub>50</sub>	> 17.6	Immobilization
Daphnia magna	Glyphosate IPA, 35% (Roundup Biactive), Rhone-Poulenc surfactant	48 hr	LC <sub>50</sub>	150	Immobilization
Daphnia magna	Glyphosate, 41.2% (Roundup – MON 2139 NF- 80-AA)	48 hr	LC <sub>50</sub>	94.5	Immobilization
Daphnia magna	RON-DO (48% IPA)	48 hr	LC <sub>50</sub>	46	Immobilization
Daphnia spinulata	RON-DO (48% IPA)	48 hr	LC <sub>50</sub>	49	Immobilization
Hyalella azteca	Rodeo	48 hr	$LC_{50}$	225	Mortality
Chironomus plumosus	Rodeo (53.5% a.i.)	48 hr	LC <sub>50</sub>	650	Mortality
Ceriodaphnia dubia	Rodeo	48 hr	LC <sub>50</sub>	415	Mortality
Ceriodaphnia dubia	Roundup Biactive	48 hr	EC <sub>50</sub>	81.5	Mortality
Ceriodaphnia dubia	Roundup Biactive	48 hr	EC <sub>50</sub>	35.4	Mortality
Ceriodaphnia dubia	Accord	48 hr	LC <sub>50</sub>	> 7.33	Mortality
Hyalella azteca	Roundup Biactive	96 hr	LC <sub>50</sub>	120	Mortality
Hyalella azteca	Rodeo (53.5% a.i.)	96 hr	LC <sub>50</sub>	385	Mortality
Nephelopsis obscura (leech)	Rodeo (53.5% a.i.)	96hr	LC <sub>50</sub>	630	Mortality

Species Name or Taxon	Formulation Type	Duration	Reported Endpoint	Toxicity Value (mg a.e./L)*	Measurement Endpoint
Lampsilis siliquoidea (Larvae)	Aqua Star®	48 hr	LC <sub>50</sub>	> 148	Mortality
Lampsilis siliquoidea (Juvenile)	Aqua Star®	96 hr	LC <sub>50</sub>	> 148	Mortality
Glyphosate Form	ulation (With-POH	E <b>A</b> )		ı	
Gammarus pseudolimnaeus	Glyphosate IPA, 30.3% (Roundup)	96 hr	LC <sub>50</sub>	31.8	Mortality
Gammarus pseudolimnaeus	Roundup (31.0%)	48 hr	LC <sub>50</sub>	13	Mortality
Daphnia magna	Roundup® MON 2139	24 hr	LC <sub>50</sub>	8.5	Immobilization
Daphnia magna	Glyphosate 360	24 hr	LC <sub>50</sub>	11.6	Immobilization
Daphnia magna	Roundup® MON 2139	48 hr	LC <sub>50</sub>	1.9	Immobilization
Daphnia magna	Glyphosate 360	48 hr	LC <sub>50</sub>	7.8	Immobilization
Daphnia magna	Roundup® (MON 2139)	48 hr	EC <sub>50</sub>	1.1	Immobilization
Daphnia magna	Glyphosate IPA (MON 77360), 30% a.i. (Roundup Ultra)	48 hr	EC <sub>50</sub>	3.2	Immobilization
Daphnia magna	Roundup 41.36%	48 hr	LC <sub>50</sub>	5.3	Immobilization
Daphnia magna	Glyphosate IPA (MON65005)	48 hr	EC <sub>50</sub>	2.7	Parent mortality
Daphnia magna	Roundup (18% glyphosate)	48 hr	LC <sub>50</sub>	2.7	Mortality
Daphnia magna	Roundup (18% glyphosate)	48 hr	LC <sub>50</sub>	7.8	Mortality
Daphnia magna (adult)	Roundup (18% glyphosate)	48 hr	LC <sub>50</sub>	22.9	Mortality
Chironomus plumosus	Roundup, 30.3%, with POEA	48 hr	LC <sub>50</sub>	13.3	Mortality
Daphnia pulex	Glyphosate IPA (Roundup), 30.3 %	48 hr	LC <sub>50</sub>	5.8	Immobilization
Daphnia pulex (unknown age)	Roundup® MON 2139	48hr	LC <sub>50</sub>	67.8	Immobilization

Species Name or Taxon	Formulation Type	Duration	Reported Endpoint	Toxicity Value (mg a.e./L)*	Measurement Endpoint
Daphnia pulex	Glyphosate IPA, 48% (MON 2139)	48 hr	LC <sub>50</sub>	68.3	Immobilization
Ceriodaphnia dubia	Accord SP + POEA	48 hr	LC <sub>50</sub>	> 5.5	Mortality
Ceriodaphnia dubia	Roundup (Monsanto)	48 hr	EC <sub>50</sub>	5.7	Mortality
Ceriodaphnia dubia	Roundup, 41% IPA salt	48 hr	LC <sub>50</sub>	5.39	Mortality
Ceriodaphnia dubia	Roundup	48 hr	LC <sub>50</sub>	7	Mortality in porewater, 0% TOC
Crayfish, Orconectes nais	Roundup 30.3%	48 hr	LC <sub>50</sub>	5.2	Mortality
Hyalella azteca	Roundup (Monsanto)	48 hr	LC <sub>50</sub>	1.5	Mortality
Crawfish, Procambarus cspp	Roundup (35.6% acid equivalent)	48 hr	LC <sub>50</sub>	7701.3	Mortality
Lampsilis siliquoidea (Larvae)	Roundup®	48 hr	EC <sub>50</sub>	2.9	Mortality based on Shell closure
Lampsilis siliquoidea (Juvenile)	Roundup®	96 hr	EC <sub>50</sub>	5.9	Mortality based on Foot movement
Horsehair worms (nematode) Chordodes nobilii	Glyphosate acid and Roundup- like formulation (NOS)	96 hr	EC <sub>50</sub>	1.76	Mortality
POEA Alone		ı		T	
Daphnia pulex	MON 0818	48 hr	EC <sub>50</sub>	2	Mortality
Daphnia magna	MON 0818	48 hr	EC <sub>50</sub>	2.9	Mortality based on immobilization
Daphnia magna	POEA with oxide: tallowamine ratio of 5:1	48 hr	EC <sub>50</sub>	0.176	Mortality based on immobilization
Daphnia magna	POEA with oxide: tallowamine ratio of 10:1	48 hr	EC <sub>50</sub>	0.097	Mortality based on immobilization

Species Name or Taxon	Formulation Type	Duration	Reported Endpoint	Toxicity Value (mg a.e./L)*	Measurement Endpoint
Daphnia magna	POEA with oxide: tallowamine ratio of 15:1	48 hr	EC <sub>50</sub>	0.849	Mortality based on immobilization
C. plumosus	MON 0818	48 hr	EC <sub>50</sub>	13	Immobilization
Ceriodaphnia dubia	Entry II ® (POEA alone)	48 hr	EC <sub>50</sub>	0.42	Mortality
Ceriodaphnia dubia	MON 0818	48 hr	EC <sub>50</sub>	1.15	Mortality based on animal count
Fairy shrimp (T. platyurus)	POEA with oxide: tallowamine ratio of 5:1	48 hr	EC <sub>50</sub>	0.00517	Mortality
Fairy shrimp (T. platyurus)	POEA with oxide: tallowamine ratio of 10:1	48 hr	EC <sub>50</sub>	0.0027	Mortality
Fairy shrimp ( <i>T. platyurus</i> )	POEA with oxide: tallowamine ratio of 15:1	48 hr	EC <sub>50</sub>	0.00201	Mortality
Lampsilis siliquoidea (Larvae)	MON 0818	48 hr	EC <sub>50</sub>	0.5	Survival (shell closure response)
Lampsilis siliquoidea (Juvenile)	MON 0818	96 hr	EC <sub>50</sub>	3.8	Mortality (based on foot movement)
AMPA	T				
Daphnia magna	AMPA	48 hr	LC <sub>50</sub>	153	Immobilization
Daphnia magna	AMPA 04 200/	48 hr	LC <sub>50</sub>	651.2	Immobilization
Daphnia magna	AMPA, 94.38%	96 hr	LC <sub>50</sub>	683	Immobilization
	tebrate Chronic D	ata			
Glyphosate Techn Daphnia magna	Glyphosate acid 97.6% a.e.	21-d	EC <sub>50</sub>	101	immobilization
Daphnia magna	Glyphosate acid 97.6% a.e.	21-d	NOEC	51	immobilization
Daphnia magna	Glyphosate acid 98.7% a.e.	21-d	NOEC	29.6	Reproduction
Daphnia magna	Glyphosate acid 99.7% a.e.	21-d	NOEC	50	Reproduction
Daphnia magna	40% glyphosate (IPA salt)	55-d	NOEC	1	survival

Species Name or Taxon	Formulation Type	Duration	Reported Endpoint	Toxicity Value (mg a.e./L)*	Measurement Endpoint	
Daphnia magna	40% glyphosate (IPA salt)	55-d	NOEC	0.33	fecundity	
Lampsilis siliquoidea (Juvenile)	Glyphosate (Technical grade)	21-d	EC <sub>50</sub>	> 200	Survival (shell length)	
Lampsilis siliquoidea (Juvenile)	Glyphosate IPA (technical grade)	28-d	EC <sub>50</sub>	4.8	Survival (shell length)	
Glyphosate Form	ulation (With POE	(A)				
Daphnia magna	Glyphosate 360	21-d	NOEC	0.54	Reproduction	
Daphnia magna	Roundup (18% glyphosate)	55-d	NOEC	0.11	fecundity	
Daphnia magna	Roundup (18% glyphosate)	55-d	NOEC	0.33	abortion rate	
Lampsilis siliquoidea (Juvenile)	Roundup®	28-d	EC <sub>50</sub>	3.7	Survival (shell length)	
Glyphosate Form	ulation (Non-POE	A)				
Lampsilis siliquoidea (Juvenile)	Aqua Star®	28-d	EC <sub>50</sub>	43.8	Survival (shell length)	
POEA Alone						
Lampsilis siliquoidea (Juvenile)	MON0818	28-d	EC <sub>50</sub>	1.7	Survival (shell length)	
Freshwater Fish Acute Data						
Glyphosate Techn	ical					
Fathead minnow (Pimephales promelas)	Glyphosate technical	24 hr	$LC_{50}$	>84.4	Mortality	
Fathead minnow (Pimephales promelas)	Technical grade	96 hr	LC <sub>50</sub>	97	Mortality	
Fathead minnow (Pimephales promelas)	Glyphosate 87.3%	24 hr	LC <sub>50</sub>	84.9	Mortality	
Rainbow trout (Oncorhynchus mykiss)	Glyphosate (95.6%) corrected	96 hr	LC <sub>50</sub>	124.8	Mortality	
Rainbow trout (Oncorhynchus mykiss)	Glyphosate 83%	96 hr	LC <sub>50</sub>	71.4	Mortality	

Species Name or Taxon	Formulation Type	Duration	Reported Endpoint	Toxicity Value (mg a.e./L)*	Measurement Endpoint
Rainbow trout (Oncorhynchus mykiss)	Glyphosate IPA	96 hr	LC <sub>50</sub>	> 461.8	Mortality
Rainbow trout (Oncorhynchus mykiss)	Glyphosate tech 96.7%	96 hr	LC <sub>50</sub>	130	Mortality
Rainbow trout (Oncorhynchus mykiss)	CP-67573	96 hr	LC <sub>50</sub>	38	Mortality
Rainbow trout (Oncorhynchus mykiss)	Glyphosate 360 technical (acid; 98.9%)	96 hr	LC <sub>50</sub>	95	Mortality
Rainbow trout (Oncorhynchus mykiss)	Glyphosate 360 technical, (acid; 98.9%)	96 hr	LC <sub>50</sub>	171	Mortality
Rainbow trout (Oncorhynchus mykiss)	Glyphosate technical	96 hr	LC <sub>50</sub>	140	Mortality
Rainbow trout (Oncorhynchus mykiss)	Glyphosate technical	96 hr	LC <sub>50</sub>	240	Mortality
Rainbow trout (Oncorhynchus mykiss)	Glyphosate technical	96 hr	LC <sub>50</sub>	22	Mortality
Rainbow trout (Oncorhynchus mykiss)	Glyphosate technical	96 hr	LC <sub>50</sub>	10	Mortality
Rainbow trout (Oncorhynchus mykiss)	Glyphosate technical	96 hr	LC <sub>50</sub>	99	Mortality
Rainbow trout (Oncorhynchus mykiss)	Glyphosate technical	96 hr	LC <sub>50</sub>	93	Mortality
Rainbow trout (Oncorhynchus mykiss)	Glyphosate technical	96 hr	LC <sub>50</sub>	197	Mortality
Carp (Cyprinus carpio)	Glyphosate Technical grade	96 hr	LC <sub>50</sub>	80	Mortality
Carp (Cyprinus carpio)	Glyphosate acid 97.6%	96 hr	LC <sub>50</sub>	115	Mortality
Carp (Cyprinus carpio)	Glyphosate	96 hr	LC <sub>50</sub>	620	Mortality

Species Name or Taxon	Formulation Type	Duration	Reported Endpoint	Toxicity Value (mg a.e./L)*	Measurement Endpoint
Harlequin Fish (Rasbora heteromorpha)	CP 67573	96 hr	LC <sub>50</sub>	168	Mortality
Bluegill sunfish (Lepomis macrochirus)	Glyphosate acid (95.6% a.e.) corr	96 hr	LC <sub>50</sub>	45	Mortality
Bluegill sunfish (Lepomis macrochirus)	Glyphosate 360 (95.6% a.e.)	96 hr	LC <sub>50</sub>	133.3	Mortality
Bluegill sunfish (Lepomis macrochirus)	Glyphosate 360 (95.6% a.e.)	96 hr	LC <sub>50</sub>	200	Mortality
Bluegill sunfish (Lepomis macrochirus)	Glyphosate acid (98.9% a.e).	96 hr	LC <sub>50</sub>	78	Mortality
Bluegill sunfish (Lepomis macrochirus)	CP 67573 (96.7%)	96 hr	LC <sub>50</sub>	>24	Mortality
Bluegill sunfish (Lepomis macrochirus)	Glyphosate technical	96 hr	LC <sub>50</sub>	140	Mortality
Bluegill sunfish (Lepomis macrochirus)	Glyphosate technical	96 hr	LC <sub>50</sub>	220	Mortality
Bluegill sunfish (Lepomis macrochirus)	Glyphosate tech 96.7%	96 hr	LC <sub>50</sub>	135	Mortality
Bluegill sunfish (Lepomis macrochirus)	R-50224	96 hr	LC <sub>50</sub>	2048	Mortality
Bluegill sunfish ( <i>Lepomis</i> macrochirus)	R-50224	96 hr	LC <sub>50</sub>	>1000	Mortality
Bluegill sunfish (Lepomis macrochirus)	Glyphosate technical (83%)	96 hr	LC <sub>50</sub>	99.6	Mortality
Bluegill sunfish (Lepomis macrochirus)	Glyphosate acid (95.6%)	96 hr	LC <sub>50</sub>	44	Mortality
Channel catfish (Ictalurus punctatus)	Technical grade	96 hr	LC <sub>50</sub>	130	Mortality

Species Name or Taxon	Formulation Type	Duration	Reported Endpoint	Toxicity Value (mg a.e./L)*	Measurement Endpoint
Japanese medaka (Oryzias latipes)	Glyphosate (>99.3%)	96 hr	LC <sub>50</sub>	> 160	Mortality
	ulation (Non-POE	<b>A</b> )			
Rainbow trout (Oncorhynchus mykiss)	CHA4521 Glyfos BIO Herbicide (30.9% corr)	96 hr	LC <sub>50</sub>	> 309	Mortality
Rainbow trout (Oncorhynchus mykiss)	Rodeo® + X-77 corrected	96 hr	LC <sub>50</sub>	96.2	Mortality
Rainbow trout (Oncorhynchus mykiss)	CHA4521 Glyfos BIO 450 (IPA 37.7%)	96 hr	LC <sub>50</sub>	377	Mortality
Rainbow trout (Oncorhynchus mykiss)	Rodeo® IPA salt corrected	96 hr	LC <sub>50</sub>	429.2	Mortality
Rainbow trout (Oncorhynchus mykiss)	Rodeo/X-77 (surfactant) 40.5%	96 hr	LC <sub>50</sub>	134	Mortality
Rainbow trout (Oncorhynchus mykiss)	Glyphosate IPA salt (46%) MON77945	96 hr	LC <sub>50</sub>	> 449	Mortality
Rainbow trout (Oncorhynchus mykiss)	Glyphosate IPA salt (10%) + Geronol CF/AR	96 hr	LC <sub>50</sub>	> 450	Mortality
Rainbow trout (Oncorhynchus mykiss)	Glyphosate IPA salt (36%) + Geronol	96 hr	LC <sub>50</sub>	> 360	Mortality
Rainbow trout (Oncorhynchus mykiss)	Glyphosate IPA salt (45%) + Geronol	96 hr	LC <sub>50</sub>	> 450	Mortality
Bluegill sunfish (Lepomis macrochirus)	Glyphosate IPA (62.4% a.i)	96 hr	LC <sub>50</sub>	> 461.8	Mortality
Bluegill sunfish (Lepomis macrochirus)	Glyphosate IPA (62.4% a.i)	96 hr	LC <sub>50</sub>	32.4	Mortality
Guaru ( <i>P. caudimaculatus</i> )	Rodeo	96 hr	LC <sub>50</sub>	> 975	Mortality
Guaru (P. caudimaculatus)	Rodeo + 0,5% Aterbane	96 hr	LC <sub>50</sub>	> 975	Mortality
Guaru (P. caudimaculatus)	Rodeo + 1% Aterbane	96 hr	LC <sub>50</sub>	> 975	Mortality

Species Name or Taxon	Formulation Type	Duration	Reported Endpoint	Toxicity Value (mg a.e./L)*	Measurement Endpoint
Glyphosate Form	ulation (With POE	EA)			
Rainbow trout (Oncorhynchus mykiss)	MON 77360	96 hr	LC <sub>50</sub>	1.6	Mortality
Rainbow trout (Oncorhynchus mykiss)	MON 58121	96 hr	LC <sub>50</sub>	0.16	Mortality
Rainbow trout (Oncorhynchus mykiss)	Glyphosate 360 (36% a.e.) corrected	96 hr	LC <sub>50</sub>	6.7	Mortality
Rainbow trout (Oncorhynchus mykiss)	Roundup® MON 2139	96 hr	LC <sub>50</sub>	17.3	Mortality
Rainbow trout (Oncorhynchus mykiss)	Roundup® MON 2139	96 hr	LC <sub>50</sub>	5.6	Mortality
Rainbow trout (Oncorhynchus mykiss)	Roundup® MON 2139	96 hr	LC <sub>50</sub>	1.2	Mortality
Rainbow trout (Oncorhynchus mykiss)	Roundup® MON 2139	96 hr	LC <sub>50</sub>	1	Mortality
Rainbow trout (Oncorhynchus mykiss)	Roundup® MON 2139	96 hr	LC <sub>50</sub>	1	Mortality
Rainbow trout (Oncorhynchus mykiss)	Roundup 31% a.i.	96 hr	LC <sub>50</sub>	2.5	Mortality
Rainbow trout (Oncorhynchus mykiss)	Roundup® MON 2139	96 hr	LC <sub>50</sub>	14.4	Mortality
Rainbow trout (Oncorhynchus mykiss)	Roundup® MON 2139	96 hr	LC <sub>50</sub>	13.7	Mortality
Rainbow trout ( <i>Oncorhynchus mykiss</i> )	Glyphosate 41%	96 hr	LC <sub>50</sub>	7.6	Mortality
Rainbow trout (Oncorhynchus mykiss)	Glyphosate 41%	96 hr	LC <sub>50</sub>	1.3	Mortality
Rainbow trout (Oncorhynchus mykiss)	Glyphosate 41%	96 hr	LC <sub>50</sub>	8.3	Mortality

Species Name or Taxon	Formulation Type	Duration	Reported Endpoint	Toxicity Value (mg a.e./L)*	Measurement Endpoint
Rainbow trout (Oncorhynchus mykiss)	Glyphosate 41%	96 hr	LC <sub>50</sub>	14	Mortality
Rainbow trout ( <i>Oncorhynchus mykiss</i> )	Glyphosate 41%	96 hr	LC <sub>50</sub>	7.5	Mortality
Rainbow trout (Oncorhynchus mykiss)	Glyphosate 41%	96 hr	LC <sub>50</sub>	7.4	Mortality
Rainbow trout (Oncorhynchus mykiss)	Glyphosate 41%	96 hr	LC <sub>50</sub>	7.6	Mortality
Rainbow trout (Oncorhynchus mykiss)	Glyphosate 41%	96 hr	LC <sub>50</sub>	1.6	Mortality
Rainbow trout (Oncorhynchus mykiss)	Glyphosate 41%	96 hr	LC <sub>50</sub>	1.4	Mortality
Rainbow trout (Oncorhynchus mykiss)	Glyphosate 41%	96 hr	LC <sub>50</sub>	1.4	Mortality
Rainbow trout (Oncorhynchus mykiss)	Glyphosate 41%	96 hr	LC <sub>50</sub>	9	Mortality
Rainbow trout (Oncorhynchus mykiss)	Glyphosate 41%	96 hr	LC <sub>50</sub>	7.6	Mortality
Rainbow trout (Oncorhynchus mykiss)	Glyphosate 41%	96 hr	LC <sub>50</sub>	7.6	Mortality
Rainbow trout (Oncorhynchus mykiss)	Glyphosate 41%	96 hr	LC <sub>50</sub>	7.6	Mortality
Rainbow trout (Oncorhynchus mykiss)	Glyphosate 41%	96 hr	LC <sub>50</sub>	3.4	Mortality
Rainbow trout (Oncorhynchus mykiss)	Roundup®	96 hr	LC <sub>50</sub>	5.5	Mortality
Rainbow trout (Oncorhynchus mykiss)	Roundup®	96 hr	LC <sub>50</sub>	8.1	Mortality

Species Name or Taxon	Formulation Type	Duration	Reported Endpoint	Toxicity Value (mg a.e./L)*	Measurement Endpoint
Rainbow trout (Oncorhynchus mykiss)	Roundup®	96 hr	LC <sub>50</sub>	8.9	Mortality
Rainbow trout (Oncorhynchus mykiss)	Roundup® (Vision®)	96 hr	LC <sub>50</sub>	5.5	Mortality
Rainbow trout (Oncorhynchus mykiss)	Roundup® (Vision®)	96 hr	LC <sub>50</sub>	4.3	Mortality
Rainbow trout (Oncorhynchus mykiss)	Roundup® (Vision®)	96 hr	LC <sub>50</sub>	10	Mortality
Rainbow trout (Oncorhynchus mykiss)	Roundup® (Vision®)	96 hr	LC <sub>50</sub>	4.6	Mortality
Rainbow trout (Oncorhynchus mykiss)	Vision® 10% MON 0818 surfactant	96 hr	LC <sub>50</sub>	22.9	Mortality
Rainbow trout (Oncorhynchus mykiss)	Vision®	96hr	LC <sub>50</sub>	10.42	Mortality
Rainbow trout (Oncorhynchus mykiss)	MON 2139 (Roundup) 41%	96 hr	LC <sub>50</sub>	2.5	Mortality
Rainbow trout (Oncorhynchus mykiss)	MON 65005	96 hr	LC <sub>50</sub>	2.5	Mortality
Rainbow trout (Oncorhynchus mykiss)	MON 78568	96 hr	LC <sub>50</sub>	1.9	Mortality
Rainbow trout Fry (Oncorhynchus mykiss)	Roundup® 36%	96 hr	LC <sub>50</sub>	5.5	Mortality
Rainbow trout Fry (Oncorhynchus mykiss)	Roundup®	96 hr	LC <sub>50</sub>	8	Mortality
Rainbow trout Fry (Oncorhynchus mykiss)	Roundup® 36%	96 hr	LC <sub>50</sub>	9.24	Mortality

Species Name or Taxon	Formulation Type	Duration	Reported Endpoint	Toxicity Value (mg a.e./L)*	Measurement Endpoint
Rainbow trout Fry (Oncorhynchus mykiss)	Roundup®	96 hr	LC <sub>50</sub>	7.8	Mortality
Rainbow trout Fry (Oncorhynchus mykiss)	Roundup®	96 hr	LC <sub>50</sub>	8.5	Mortality
Rainbow trout sac Fry (Oncorhynchus mykiss)	Roundup® MON 2139	96 hr	LC <sub>50</sub>	2.5	Mortality
Rainbow trout swim-up Fry ( <i>Oncorhynchus</i> mykiss)	Roundup® MON 2139	96 hr	LC <sub>50</sub>	1.2	Mortality
Rainbow trout fingerling (Oncorhynchus mykiss)	Roundup® MON 2139	96 hr	LC <sub>50</sub>	0.96	Mortality
Rainbow trout fingerling (Oncorhynchus mykiss)	Roundup® MON 2139	96 hr	LC <sub>50</sub>	6.1	Mortality
Rainbow trout eggs (Oncorhynchus mykiss)	Roundup® MON 2139	96 hr	LC <sub>50</sub>	11.8	Mortality
Bluegill sunfish ( <i>Lepomis</i> macrochirus)	Roundup®	96 hr	LC <sub>50</sub>	4.3	Mortality
Bluegill sunfish (Lepomis macrochirus)	Roundup®	96 hr	LC <sub>50</sub>	1.8	Mortality
Bluegill sunfish (Lepomis macrochirus)	Roundup® MON 2139 (36%)	96 hr	LC <sub>50</sub>	1.8	Mortality
Bluegill sunfish (Lepomis macrochirus)	Roundup® MON 2139 (36%) pH 6.5	96 hr	LC <sub>50</sub>	3.1	Mortality
Bluegill sunfish ( <i>Lepomis</i> macrochirus)	Roundup® MON 2139 (36%) pH 7.5	96 hr	LC <sub>50</sub>	1.8	Mortality

Species Name or Taxon	Formulation Type	Duration	Reported Endpoint	Toxicity Value (mg a.e./L)*	Measurement Endpoint
Bluegill sunfish (Lepomis macrochirus)	Roundup® MON 2139 (36%) pH 8.5	96 hr	LC <sub>50</sub>	1.8	Mortality
Bluegill sunfish (Lepomis macrochirus)	Roundup® MON 2139 (36%) pH 9.5	96 hr	LC <sub>50</sub>	1.3	Mortality
Bluegill sunfish (Lepomis macrochirus)	Glyphosate 360 (36% corrected)	96 hr	LC <sub>50</sub>	4.3	Mortality
Bluegill sunfish (Lepomis macrochirus)	MON 2139	96 hr	LC <sub>50</sub>	1.8	Mortality
Bluegill sunfish (Lepomis macrochirus)	MON 2139	96 hr	LC <sub>50</sub>	1.8	Mortality
Bluegill sunfish (Lepomis macrochirus)	MON 2139	96 hr	LC <sub>50</sub>	1.3	Mortality
Bluegill sunfish (Lepomis macrochirus)	Glyphosate 41%	96 hr	LC <sub>50</sub>	5.6	Mortality
Bluegill sunfish (Lepomis macrochirus)	Glyphosate 41%	96 hr	LC <sub>50</sub>	7.5	Mortality
Bluegill sunfish (Lepomis macrochirus)	Glyphosate 41%	96 hr	LC <sub>50</sub>	4.5	Mortality
Bluegill sunfish (Lepomis macrochirus)	Glyphosate 41%	96 hr	LC <sub>50</sub>	4	Mortality
Bluegill sunfish (Lepomis macrochirus)	Glyphosate 41%	96 hr	LC <sub>50</sub>	4.2	Mortality
Bluegill sunfish (Lepomis macrochirus)	Glyphosate 41%	96 hr	LC <sub>50</sub>	2.4	Mortality
Bluegill sunfish (Lepomis macrochirus)	Glyphosate 41%	96 hr	LC <sub>50</sub>	2.4	Mortality
Bluegill sunfish (Lepomis macrochirus)	Glyphosate 41%	96 hr	LC <sub>50</sub>	1.8	Mortality

Species Name or Taxon	Formulation Type	Duration	Reported Endpoint	Toxicity Value (mg a.e./L)*	Measurement Endpoint
Bluegill sunfish (Lepomis macrochirus)	Roundup® MON 2139	96 hr	LC <sub>50</sub>	8.6	Mortality
Bluegill sunfish (Lepomis macrochirus)	MON 77360 (Roundup Ultra)	96 hr	LC <sub>50</sub>	2.24	Mortality
Bluegill sunfish (Lepomis macrochirus)	MON 65005 (Roundup Pro)	96 hr	LC <sub>50</sub>	2.4	Mortality
Fathead minnow ( <i>P. promelas</i> )	Roundup® MON 2139	96 hr	LC <sub>50</sub>	1.7	Mortality
Fathead minnow (P. promelas)	Roundup® 41.36% glyphosate	96 hr	LC <sub>50</sub>	3.9	Mortality
Channel catfish ( <i>Ictalurus</i> punctatus)	Roundup®	96 hr	LC <sub>50</sub>	9.6	Mortality
Channel catfish (Ictalurus punctatus)	Roundup® MON 2139	96 hr	LC <sub>50</sub>	5.2	Mortality
Channel catfish (Ictalurus punctatus)	Glyphosate 41%	96 hr	LC <sub>50</sub>	4.9	Mortality
Channel catfish fingerlings ( <i>Ictalurus</i> punctatus)	Roundup® MON 2139	96 hr	LC <sub>50</sub>	9.6	Mortality
Channel catfish sac fry ( <i>Ictalurus punctatus</i> )	Roundup® MON 2139	96 hr	LC <sub>50</sub>	3.2	Mortality
Channel catfish swim-up fry ( <i>Ictalurus punctatus</i> )	Roundup® MON 2139	96 hr	LC <sub>50</sub>	2.4	Mortality
Prochilodus lineatus (juvenile)	Roundup (41% a.i.)	96 hr	LC <sub>50</sub>	5.61	Mortality
Ten spotted livebearer, <i>C.</i> decemmaculatus	Panzer (48%), IPA salt + POEA	96 hr	LC <sub>50</sub>	5.6	Mortality
Ten spotted livebearer, <i>C. decemmaculatus</i>	Credit (48%), IPA salt + POEA	96 hr	LC <sub>50</sub>	32.6	Mortality

Species Name or Taxon	Formulation Type	Duration	Reported Endpoint	Toxicity Value (mg a.e./L)*	Measurement Endpoint
Channa punctatus	Roundup flash formulation (41%)	96 hr	LC <sub>50</sub>	13.34	Mortality
Jenynsia multidentata	Roundup Max + POEA	96 hr	LC <sub>50</sub>	14.2	Mortality
Lee Koh (Cyprinus carpio)	Roundup 30.5%	96 hr	LC <sub>50</sub>	3.1	Mortality
Tilapia (Oreochromis niloticus)	Roundup 30.5%	96 hr	LC <sub>50</sub>	3.1	Mortality
Sturgeaon, <i>Huso huso</i>	Roundup (41% a.e./L)	96 hr	LC <sub>50</sub>	19.3	Mortality
Sturgeaon, Acipenser stellatus	Roundup (41% a.e./L)	96 hr	LC <sub>50</sub>	24.7	Mortality
Sturgeaon, A. persicus	Roundup (41% a.e/L)	96 hr	LC <sub>50</sub>	26.1	Mortality
POEA Alone		T			
Rainbow trout (Oncorhynchus mykiss)	MON 0818	96 hr	LC <sub>50</sub>	2	Mortality
Rainbow trout (Oncorhynchus mykiss)	MON 0818	96 hr	LC <sub>50</sub>	2.5	Mortality
Rainbow trout (Oncorhynchus mykiss)	MON 0818	96 hr	LC <sub>50</sub>	1.6	Mortality
Rainbow trout (Oncorhynchus mykiss)	MON 0818	96 hr	LC <sub>50</sub>	2.6	Mortality
Rainbow trout (Oncorhynchus mykiss)	MON 0818	96 hr	LC <sub>50</sub>	1.7	Mortality
Rainbow trout (Oncorhynchus mykiss)	MON 0818 pH 6.5	96 hr	LC <sub>50</sub>	7.4	Mortality
Rainbow trout (Oncorhynchus mykiss)	MON 0818 pH 9.5	96 hr	LC <sub>50</sub>	0.65	Mortality
Rainbow trout fry (Oncorhynchus mykiss)	MON 0818	96 hr	LC <sub>50</sub>	3.2	Mortality

Species Name or Taxon	Formulation Type	Duration	Reported Endpoint	Toxicity Value (mg a.e./L)*	Measurement Endpoint
Fathead minnow ( <i>P. promelas</i> )	MON 0818	96 hr	LC <sub>50</sub>	1	Mortality
Fathead minnow ( <i>P. promelas</i> )	Entry® II	96 hr	LC <sub>50</sub>	> 0.44	Mortality
Channel catfish (Ictalurus punctatus)	MON 0818	96 hr	LC <sub>50</sub>	13	Mortality
Bluegill sunfish (Lepomis macrochirus)	MON 0818	96 hr	LC <sub>50</sub>	3	Mortality
Bluegill sunfish (Lepomis macrochirus)	MON 0818 pH 6.5	96 hr	LC <sub>50</sub>	1.3	Mortality
Bluegill sunfish (Lepomis macrochirus)	MON 0818 pH 9.5	96 hr	LC <sub>50</sub>	1	Mortality
Bluegill sunfish (Lepomis macrochirus)	Entry® II	96 hr	LC <sub>50</sub>	4.2	Mortality
AMPA					
Rainbow trout (Oncorhynchus mykiss)	AMPA	48 hr	LC <sub>50</sub>	> 180	Mortality
Rainbow trout (Oncorhynchus mykiss)	AMPA (purity 94.4%)	96 hr	LC <sub>50</sub>	491	Mortality
Freshwater Fish (	Chronic Data				
Glyphosate Techn	nical nical				
Rainbow trout (Oncorhynchus mykiss)	Glyphosate technical acid 98.9 % a.e.	21-d	NOEC	150	Highest concentration tested
Fathead minnow (P. promelas)	Acid, technical grade	255-d	NOEC	25.7	Highest concentration tested
<b>Glyphosate Form</b>	ulation (With POI	EA)			
Rainbow trout (Oncorhynchus mykiss)	Glyphosate 360	21-d	NOEC	0.81	Sub-lethal effects
Galaxias anomalus	Glyphosate 360 (360 mg a.i./L, 10 – 20% POEA)	26-d	NOEC	0.36	Survival

Species Name or Taxon	Formulation Type	Duration	Reported Endpoint	Toxicity Value (mg a.e./L)*	Measurement Endpoint
Fresh Water Alga					
Glyphosate Techn		l	l	l	
S. capricornutum	Glyphosate acid 95.6% a.e.	120 hr	EC <sub>50</sub>	13	Cell density
S. capricornutum	Glyphosate acid 95.6% a.e.	120 hr	EC <sub>50</sub>	16	Biomass
S. capricornutum	Glyphosate acid, 95% (corrected)	48 hr	EC <sub>50</sub>	256.5	Growth
S. capricornutum	Glyphosate acid 96.6% a.e.	7-d	EC <sub>50</sub>	13.8	Growth
S. capricornutum	Glyphosate IPA acid	96 hr	EC <sub>50</sub>	24.7	Growth
S. capricornutum	Glyphosate IPA salt	96 hr	EC <sub>50</sub>	41	Growth
S. capricornutum	Glyphosate acid 95.6% a.e.	120 hr	EC <sub>50</sub>	21	Growth
A. flos-aquae	Glyphosate acid 95.6% a.e.	120 hr	EC <sub>50</sub>	18	Cell density
A. flos-aquae	Glyphosate acid 95.6% a.e.	120 hr	EC <sub>50</sub>	15	Biomass
A. flos-aquae	Glyphosate acid 95.6% a.e.	120 hr	EC <sub>50</sub>	38	Growth
A. flos-aquae	Glyphosate technical (96.6%) corrected	7-d	LC <sub>50</sub>	4.3	Growth
N. pelliculosa	Glyphosate acid 95.6% a.e.	120 hr	EC <sub>50</sub>	17	Biomass
N. pelliculosa	Glyphosate acid 96.6% a.e.	7-d	EC <sub>50</sub>	24.9	inhibition
Freshwater periphyton in shade	Glyphosate IPA (corrected)	6 hr	EC <sub>50</sub>	8.7	photosynthetic efficieency
Freshwater periphyton in shade	Glyphosate IPA (corrected)	6 hr	EC <sub>50</sub>	26.3	photosynthetic efficieency
C. vulgaris	Glyphosate acid, 95%	96 hr	EC <sub>50</sub>	4.7	Growth
C. vulgaris	Glyphosate acid, 97.5%	72 hr	EC <sub>50</sub>	41.7	Growth
C. saccharophila	Glyphosate acid, 97.5%	72 hr	EC <sub>50</sub>	40.6	Growth
S. subspicatus	Glyphosate acid	72 hr	EC <sub>50</sub>	26	Growth

Species Name or Taxon	Formulation Type	Duration	Reported Endpoint	Toxicity Value (mg a.e./L)*	Measurement Endpoint
	97.5%			,	
S. subspicatus	Glyphosate acid 98.8% a.i.	72 hr	EC <sub>50</sub>	326.9	Growth
C. pyrenoidosa	Glyphosate (technical 95%)	96 hr	EC <sub>50</sub>	3.53	Growth
C. pyrenoidosa	Glyphosate acid, 96.7%	96 hr	EC <sub>50</sub>	590	Growth
C. hypnosporum	Glyphosate acid, 96.7%	96 hr	EC <sub>50</sub>	68	Growth
Z. clindricum	Glyphosate acid, 96.7%	96 hr	EC <sub>50</sub>	88	Growth
S. obliquus	Glyphosate acid, 95%	96 hr	EC <sub>50</sub>	55.85	Growth
S. acutus	Glyphosate IPA, 99.5%	96 hr	EC <sub>50</sub>	10.2	Growth
S. acutus	Glyphosate acid, 97.5%	96 hr	EC <sub>50</sub>	24.5	Growth
S. quadricauda	Glyphosate IPA salt (99.5%)	96 hr	EC <sub>50</sub>	7.2	Growth
C. fusa	Glyphosate IPA	24 hr	EC <sub>50</sub>	280	Growth
Glyphosate Form	ulation (Non-POE	<u>A)</u>			
S. capricornutum	CHA 4520 Glyphos Bio (31.3% corrected)	72 hr	EbC <sub>50</sub>	51	Biomass
S. capricornutum	CHA 4520 Glyphos Bio (31.3% corrected)	72 hr	ErC <sub>50</sub>	100.2	Growth rate
S. capricornutum	CHA 4521 Glyphos Bio (30.9% corrected)	72 hr	EbC <sub>50</sub>	58.4	Biomass
S. capricornutum	CHA 4521 Glyphos Bio (30.9% corrected)	72 hr	ErC <sub>50</sub>	77.9	Growth
S. capricornutum	CHA 45EXT (31.3% corrected)	72 hr	EbC <sub>50</sub>	24.1	Biomass
S. capricornutum	CHA 45EXT (31.3% corrected)	72 hr	ErC <sub>50</sub>	42.6	Growth

Species Name or Taxon	Formulation Type	Duration	Reported Endpoint	Toxicity Value (mg a.e./L)*	Measurement Endpoint
S. capricornutum	Glyphosate IPA	72 hr	EC <sub>50</sub>	97	NR
S. capricornutum	salt, 36% + Geronol CF/AR	72 hr	EC <sub>50</sub>	39	NR
S. capricornutum	CHA 4525	96 hr	EbC <sub>50</sub>	24.8	biomass
S. capricornutum	Glyphos Bio 450 (37.7%)	96 hr	ErC <sub>50</sub>	130.1	growth
Ankistrodesmus sp.	Rodeo (no surfactant)	96 hr	EC <sub>50</sub>	29	NR
N. pelliculosa	Glyfos B 31%	96 hr	EC <sub>50</sub>	0.12	NR
Glyphosate Form	ulation (With POF	EA)			
S. capricornutum	Roundup, 360 g/L	48 hr	EC <sub>50</sub>	19	Growth
S. capricornutum	Glyphosate 360 g/L	72 hr	EC <sub>50</sub>	34	Cell density
S. capricornutum	Glyphosate 360 g/L	72 hr	EC <sub>50</sub>	38	Biomass
S. capricornutum	Glyphosate 360 g/L	72 hr	EC <sub>50</sub>	87	Growth
S. capricornutum	MON 78568,	72 hr	EC <sub>50</sub>	11.2	NR
S. capricornutum	Roundup, 41% IPA salt	96 hr	IC <sub>50</sub>	5.81	Growth inhibition
S. capricornutum	Glyphos IPA (31%)	96 hr	LC <sub>50</sub>	0.68	NR
S. quadricauda	Ron-do, 48% IPA	96 hr	LC <sub>50</sub>	9.09	NR
Chlorella kessleri	ATANOR (48% glyphosate IPA; surfactant: 50% IMPACTO	96 hr	EC <sub>50</sub>	19.7	Growth
POEA Alone					
S. capricornutum	POEA	96 hr	IC <sub>50</sub>	3.92	Growth inhibition
S. capricornutum	POEA	96 hr	EC <sub>50</sub>	4.1	NR
N. pelliculosa	POEA	96 hr	EC <sub>50</sub>	3.35	NR
AMPA					
Scenedesmus subspicatus	AMPA	120 hr	EC <sub>50</sub>	74	Cell density
Scenedesmus subspicatus	AMPA	120 hr	EC <sub>50</sub>	89.8	Biomass
Scenedesmus subspicatus	AMPA	120 hr	EC <sub>50</sub>	440	Growth

Species Name or Taxon	Formulation Type	Duration	Reported Endpoint	Toxicity Value (mg a.e./L)*	Measurement Endpoint				
Freshwater Algae Chronic Data									
Glyphosate Techr	nical								
Chlorella vulgaris	Glyphosate	21-d	EC <sub>50</sub>	292.3	Growth				
Spirulina plastensis	Glyphosate	21-d	EC <sub>50</sub>	>169	Growth				
Arthrospira fusiformis	Glyphosate	21-d	EC <sub>50</sub>	>169	Growth				
Nostoc punctiforme	Glyphosate	21-d	EC <sub>50</sub>	598.4	Growth				
Anabaena catenula	Glyphosate	21-d	EC <sub>50</sub>	256.5	Growth				
Synechocystis aquatilis	Glyphosate	21-d	EC <sub>50</sub>	164.9	Growth				
Microcystis eruginosa	Glyphosate	21-d	EC <sub>50</sub>	251.4	Growth				
Leptolynbya boryana	Glyphosate	21-d	EC <sub>50</sub>	246.6	Growth				
	ulation (With POE	EA)							
Chlorella vulgaris	Roundup 360 SL (23%)	21-d	EC <sub>50</sub>	27.1	Growth				
Spirulina plastensis	Roundup 360 SL (23%)	21-d	EC <sub>50</sub>	7.6	Growth				
Arthrospira fusiformis	Roundup 360 SL (23%)	21-d	EC <sub>50</sub>	6.5	Growth				
Nostoc punctiforme	Roundup 360 SL (23%)	21-d	EC <sub>50</sub>	9.7	Growth				
Anabaena catenula	Roundup 360 SL (23%)	21-d	EC <sub>50</sub>	0.7	Growth				
Synechocystis aquatilis	Roundup 360 SL (23%)	21-d	EC <sub>50</sub>	20.7	Growth				
Microcystis eruginosa	Roundup 360 SL (23%)	21-d	EC <sub>50</sub>	1.5	Growth				
Leptolynbya boryana	Roundup 360 SL (23%)	21-d	EC <sub>50</sub>	0.9	Growth				
	Freshwater Plants Acute Data								
<b>Glyphosate Techn</b>		T		1					
L. gibba	Glyphosate acid, 95%	10-d	EC <sub>50</sub>	20.5	NR				
L. gibba	Glyphosate acid 95.6% a.e.	14-d	EC <sub>50</sub>	12	Fronds				

Species Name or Taxon	Formulation Type	Duration	Reported Endpoint	Toxicity Value (mg a.e./L)*	Measurement Endpoint
L. gibba	Glyphosate acid 95.6% a.e.	14-d	EC <sub>50</sub>	16	Dry wt
L. gibba	Glyphosate acid 95.6% a.e.	14-d	EC <sub>50</sub>	30.7	Growth
L. gibba	Glyphosate acid 95.6% a.e.	14-d	EC <sub>50</sub>	31.9	Biomass
L. gibba	Glyphosate acid, 96.8%	7-d	EC <sub>50</sub>	23.2	Biomass
L. Minor	Glyphosate acid, 95%	7-d	EC <sub>50</sub>	46.9	NR
L. paucicostata	Glyphosate, IPA	7-d	EC <sub>50</sub>	31	NR
Glyphosate Form	ulation (Non-POE	<b>A</b> )			
L. gibba	Glyphos (Glyphosate IPA salt, 31%)	7-d	EC <sub>50</sub>	7.7	NR
Glyphosate Form	ulation (With POE	<b>EA</b> )			
L. gibba	Roundup Max, 70.7% a.e.	10-d	EC <sub>50</sub>	11.6	Growth
L. Minor	Roundup	48 hr	EC <sub>50</sub>	> 16.91	NR
L. Minor	Roundup 360 g/L	7-d	EC <sub>50</sub>	3.36	Growth
L. Minor	Roundup	14-d	EC <sub>50</sub>	2	Growth
L. Minor	MON 2139	7-d	ErC <sub>50</sub>	> 1.824	Growth inhibition
Pontederia cordata	MON 78087 (31.2%)	21-d	EC <sub>50</sub>	0.0488	Fresh shoot biomass
Carex comosa	MON 78087 (31.2%)	21-d	EC <sub>50</sub>	0.0625	Fresh shoot biomass
Nymphea odorata	MON 78087 (31.2%)	21-d	EC <sub>50</sub>	0.0475	Fresh biomass
<b>Amphibians Acut</b>					
Glyphosate Techn		40.1	I.C.	02.6	N. C. 111
Crinia insignifera	Glyphosate acid	48 hr	$LC_{50}$	83.6	Mortality
Crinia insignifera	Glyphosate acid, 96%	96 hr	LC <sub>50</sub>	75	Mortality
Crinia insignifera	Glyphosate IPA salt	48 hr	LC <sub>50</sub>	> 466	Mortality
Crinia insignifera	Glyphosate acid, 96%	96 hr	LC <sub>50</sub>	103.2	Mortality
Heleioporus eyrei	Glyphosate IPA salt	48 hr	LC <sub>50</sub>	> 373	Mortality
Limnodynastes dorsalis	Glyphosate IPA salt	48 hr	LC <sub>50</sub>	> 400	Mortality

Species Name or Taxon	Formulation Type	Duration	Reported Endpoint	Toxicity Value (mg a.e./L)*	Measurement Endpoint
Litoria moorei	Glyphosate acid	48 hr	$LC_{50}$	81.2	Mortality
Litoria moorei	Glyphosate acid	48 hr	LC <sub>50</sub>	121	Mortality
Litoria moorei	Glyphosate IPA	48 hr	LC <sub>50</sub>	> 343	Mortality
Lithobates clamitans	Glyphosate IPA salt	96 hr	LC <sub>50</sub>	> 17.9	Mortality
Glyphosate Form	ulation (Non-POE	<b>A</b> )			
Litoria moorei	Roundup Biactive® MON 77920	48 hr	LC <sub>50</sub>	328	Mortality
Limnodynastes dorsalis	Roundup Biactive® MON 77920	48 hr	LC <sub>50</sub>	> 400	Mortality
Heleioporus eyrei	Roundup Biactive® MON 77920	48 hr	LC <sub>50</sub>	> 427	Mortality
Crinia insignifera	Roundup Biactive® MON 77920	48 hr	LC <sub>50</sub>	> 494	Mortality
Ranidella signifera	Glyphosate IPA 45% + Geronol	96 hr	LC <sub>50</sub>	> 450	Mortality
Ranidella	Glyphosate IPA	061	I.C	> 100	M . 114
signifera	10% + Geronol	96 hr	$LC_{50}$	> 100	Mortality
Ranidella signifera	Glyphosate IPA 36% + Geronol	96 hr	LC <sub>50</sub>	> 360	Mortality
Ranidella signifera	Roundup Biactive® 36%	96 hr	LC <sub>50</sub>	> 360	Mortality
Lithobates clamitans	Roundup Biactive® MON 77920	96 hr	LC <sub>50</sub>	> 17.9	Mortality
Xenopus laevis	Rodeo®	96 hr	$LC_{50}$	7297	Mortality
<b>Glyphosate Form</b>	ulation (With POE	ZA)			
Ambystoma gracile	Roundup Original® Max	96 hr	LC <sub>50</sub>	2.8	Mortality
Ambystoma laterale	Roundup Original® Max	96 hr	LC <sub>50</sub>	3.2	Mortality
Ambystoma maculatum	Roundup Original® Max	96 hr	LC <sub>50</sub>	2.8	Mortality
Anaxyrus americanus	Roundup Original®/MON 78087 (15% POEA)	96 hr	LC <sub>50</sub>	< 4	Mortality
Anaxyrus americanus	Vision® (15% POEA) pH 6	96 hr	LC <sub>50</sub>	4.8	Mortality

Species Name or Taxon	Formulation Type	Duration	Reported Endpoint	Toxicity Value (mg a.e./L)*	Measurement Endpoint
Anaxyrus americanus	Vision® (15% POEA) pH 7.5	96 hr	LC <sub>50</sub>	6.4	Mortality
Anaxyrus americanus	Roundup Original®/MON 78087 (15% POEA)	96 hr	LC <sub>50</sub>	8	Mortality
Anaxyrus americanus	Roundup Original® Max	96 hr	LC <sub>50</sub>	1.6	Mortality
Anaxyrus americanus	Vision® (15% POEA) pH 7.5	96 hr	LC <sub>50</sub>	1.7	Mortality
Anaxyrus americanus	Vision® (15% POEA) pH 6	96 hr	LC <sub>50</sub>	2.9	Mortality
Anaxyrus boreas	Roundup Original® Max	96 hr	LC <sub>50</sub>	2	Mortality
Anaxyrus fowleri	Roundup Weathermax	96 hr	LC <sub>50</sub>	1.96	Mortality
Centrolene prosoblepon	Glyphos + Cosmo-Flux (10-15% POEA)	96 hr	LC <sub>50</sub>	2.4	Mortality
Crinia insignifera	Roundup® 360	48 hr	LC <sub>50</sub>	30.4	Mortality
Crinia insignifera	Roundup® (MON 2139)	48 hr	LC <sub>50</sub>	49.4	Mortality
Crinia insignifera	Roundup® (MON 2139)	48 hr	LC <sub>50</sub>	51.8	Mortality
Crinia insignifera	Roundup® 360	96 hr	LC <sub>50</sub>	5.6	Mortality
Crinia insignifera	Roundup® 360	48 hr	LC <sub>50</sub>	38.2	Mortality
Crinia insignifera	Roundup® (MON 2139)	48 hr	LC <sub>50</sub>	3.6	Mortality
Dendropsophus microcephalus	Glyphos + Cosmo-Flux (10-15% POEA)	96 hr	LC <sub>50</sub>	1.2	Mortality
Engystomops pustulosus	Glyphos + Cosmo-Flux (10-15% POEA)	96 hr	LC <sub>50</sub>	2.8	Mortality
Heleioporus eyrei	Roundup® (MON 2139)	48 hr	LC <sub>50</sub>	6.3	Mortality
Heleioporus eyrei	Roundup® (MON 2139)	48 hr	LC <sub>50</sub>	8.6	Mortality
Hyla chrysocelis	Roundup Weathermax	96 hr	LC <sub>50</sub>	3.26	Mortality
Hyla chrysocelis	Roundup®	96 hr		2.5	Mortality

Species Name or Taxon	Formulation Type	Duration	Reported Endpoint	Toxicity Value (mg a.e./L)*	Measurement Endpoint
	original formulation		LC <sub>50</sub>		
Hyla versicolor	Roundup Original® Max	96 hr	LC <sub>50</sub>	1.7	Mortality
Hypsiboas crepitans	Glyphos + Cosmo-Flux (10-15% POEA)	96 hr	LC <sub>50</sub>	2.1	Mortality
Limnodynastes dorsalis	Roundup® (MON 2139)	48 hr	LC <sub>50</sub>	3	Mortality
Litoria moorei	Roundup® (MON 2139)	48 hr	LC <sub>50</sub>	2.9	Mortality
Litoria moorei	Roundup® (MON 2139)	48 hr	LC <sub>50</sub>	11.6	Mortality
Notophthalmus viridescens	Roundup Original® Max	96 hr	LC <sub>50</sub>	2.7	Mortality
Pseudacris crucifer	Roundup Original® Max	96 hr	LC <sub>50</sub>	0.8	Mortality
Lithobates clamitans	Vision® (15% POEA)	96 hr	LC <sub>50</sub>	2.7	Mortality
Lithobates clamitans	Vision® (15% POEA)	96 hr	LC <sub>50</sub>	4.34	Mortality
Rana cascadae	Roundup Original® Max	96 hr	LC <sub>50</sub>	1.7	Mortality
Lithobates catesbeianus	Roundup Original® Max	96 hr	LC <sub>50</sub>	0.8	Mortality
Lithobates catesbeianus	Roundup Weathermax	96 hr	LC <sub>50</sub>	1.97	Mortality
Lithobates catesbeianus	Roundup® original formulation	96 hr	LC <sub>50</sub>	2.77	Mortality
Lithobates clamitans	Glyfos BIO® with 3-7% POEA	96 hr	LC <sub>50</sub>	> 17.9	Mortality
Lithobates clamitans	Glyfos AU® with 3-7% POEA	96 hr	LC <sub>50</sub>	8.9	Mortality
Lithobates clamitans	Roundup® original formulation	96 hr	LC <sub>50</sub>	4.22	Mortality
Lithobates clamitans	Vision® (15% POEA) pH 7.5	96 hr	LC <sub>50</sub>	1.4	Mortality
Lithobates clamitans	Roundup Transorb®	96 hr	LC <sub>50</sub>	2.2	Mortality

Species Name or Taxon	Formulation Type	Duration	Reported Endpoint	Toxicity Value (mg a.e./L)*	Measurement Endpoint
	(15% POEA)				
Lithobates	Roundup	96 hr	LC <sub>50</sub>	2.77	Mortality
clamitans	Weathermax	70 m	EC50	2.11	Wiortanty
Lithobates	Vision® (15%	96 hr	$LC_{50}$	3.5	Mortality
clamitans	POEA) pH 6		30		, , , , , , , , , , , , , , , , , , ,
Lithobates clamitans	Vision® (15% POEA) pH 7.5	96 hr	$LC_{50}$	4.1	Mortality
Lithobates	Vision® (15%				
clamitans	POEA) pH 6	96 hr	$LC_{50}$	5.3	Mortality
Lithobates	Roundup	061	1.0	1.4	3.6 . 17.
clamitans	Original® Max	96 hr	$LC_{50}$	1.4	Mortality
Lithobates clamitans	Roundup Original®/MON 78087 (15% POEA)	96 hr	LC <sub>50</sub>	7.1	Mortality
Lithobates clamitans	Roundup Original®/MON 78087 (15% POEA)	96 hr	LC <sub>50</sub>	2	Mortality
Lithobates pipiens	Roundup Weathermax	96 hr	LC <sub>50</sub>	2.27	Mortality
Lithobates	Roundup	96 hr	LC <sub>50</sub>	1.5	Mortality
pipiens	Original® Max	) U III	2030	1.0	ivioitailty
Lithobates pipiens	Roundup Original®/MON 78087 (15% POEA)	96 hr	LC <sub>50</sub>	2.9	Mortality
Lithobates	Vision® (15%	96 hr	LC <sub>50</sub>	4.25	Mortality
pipiens Lithobates	POEA) Vision® (15%				
pipiens	POEA)	96 hr	$LC_{50}$	11.47	Mortality
Lithobates pipiens	Roundup Original®/MON 78087 (15% POEA)	96 hr	LC <sub>50</sub>	6.5	Mortality
Lithobates pipiens	Vision® (15% POEA) pH 6	96 hr	LC <sub>50</sub>	1.8	Mortality
Lithobates	Vision® (15%				
pipiens	POEA) pH 7.5	96 hr	$LC_{50}$	1.1	Mortality
Lithobates pipiens	Vision® (15% POEA) pH 7.5	96 hr	LC <sub>50</sub>	7.5	Mortality
Lithobates pipiens	Vision® (15% POEA) pH 6	96 hr	LC <sub>50</sub>	15.1	Mortality

Species Name or Taxon	Formulation Type	Duration	Reported Endpoint	Toxicity Value (mg a.e./L)*	Measurement Endpoint
Lithobates pipiens	Roundup® original formulation	96 hr	LC <sub>50</sub>	1.8	Mortality
Rana sphenocephalia	Roundup Weathermax	96 hr	LC <sub>50</sub>	1.33	Mortality
Rana sphenocephalia	Roundup® original formulation	96 hr	LC <sub>50</sub>	2.05	Mortality
Lithobates sylvaticus	Roundup Original® Max	96 hr	LC <sub>50</sub>	1.9	Mortality
Lithobates sylvaticus	Roundup Original®/MON 78087 (15% POEA)	96 hr	LC <sub>50</sub>	> 8	Mortality
Lithobates sylvaticus	Roundup Original®/MON 78087 (15% POEA)	96 hr	LC <sub>50</sub>	5.1	Mortality
Rhinella margaritifera	Glyphos + Cosmo-Flux (10-15% POEA)	96 hr	LC <sub>50</sub>	1.5	Mortality
Rhinella granulosa	Glyphos + Cosmo-Flux (10-15% POEA)	96 hr	LC <sub>50</sub>	2.3	Mortality
Rhinella marina	Glyphos + Cosmo-Flux (10-15% POEA)	96 hr	LC <sub>50</sub>	2.7	Mortality
Scinax ruber	Glyphos + Cosmo-Flux (10-15% POEA)	96 hr	LC <sub>50</sub>	1.6	Mortality
Scinax nasicus	Glyfos (48% IPA and 15% POEA)	96 hr	LC <sub>50</sub>	0.94	Mortality
Scinax nasicus	Glyfos (48% IPA and 15% POEA)	96 hr	LC <sub>50</sub>	0.94	Mortality
Spea bombifrons	RoundupWeath- erMAX® (crop playa)	96 hr	LC <sub>50</sub>	1.85	Mortality
Spea bombifrons	RoundupWeath- erMAX® (grass playa)	96 hr	LC <sub>50</sub>	2.03	Mortality

Species Name or Taxon	Formulation Type	Duration	Reported Endpoint	Toxicity Value (mg a.e./L)*	Measurement Endpoint
Spea multiplicata	RoundupWeath- erMAX® (crop playa)	96 hr	LC <sub>50</sub>	2.11	Mortality
Spea multiplicata	RoundupWeath- erMAX® (grass playa)	96 hr	LC <sub>50</sub>	2.3	Mortality
Xenopus laevis	Roundup with POEA	96 hr	LC <sub>50</sub>	9.3	Mortality
Xenopus laevis	Glyphos + Cosmo-Flux	96 hr	LC <sub>50</sub>	1.3	Mortality
Xenopus laevis	Vision® (15% POEA) pH 7.5	96 hr	LC <sub>50</sub>	0.88	Mortality
Xenopus laevis	Vision® (15% POEA) pH 6	96 hr	LC <sub>50</sub>	2.1	Mortality
Xenopus laevis	Vision® (15% POEA) pH 7.5	96 hr	LC <sub>50</sub>	14.6	Mortality
Xenopus laevis	Vision® (15% POEA) pH 6	96 hr	LC <sub>50</sub>	15.6	Mortality
POEA Alone	1	T			
Lithobates clamitans	MON 0818	96 hr	LC <sub>50</sub>	1.32	Mortality
Xenopus laevis	POEA	96 hr	$LC_{50}$	6.8	Mortality
Lithobates pipiens	MON 0818	96 hr	LC <sub>50</sub>	0.68	Mortality
Lithobates catesbeianus	MON 0818	96 hr	LC <sub>50</sub>	0.83	Mortality
Anaxyrus fowleri	MON 0818	96 hr	$LC_{50}$	0.8	Mortality
Hyla chrysocelis	MON 0818	96 hr	LC <sub>50</sub>	> 1.25	Mortality
Lithobates clamitans	MON 0818 (69-73%)	96 hr	LC <sub>50</sub>	2.2	Mortality
<b>Amphibians Subc</b>	hronic and Chron	ic Data			
Glyphosate Techn					
Lithobates	Technical grade	42 1	NOEC	1.0	Highest limit
pipiens	glyphosate IPA	42-d	NOEC	1.8	concentration
* *	ulation (With POE	EA)			
Lithobates catesbeianus	Roundup (IPA with surfactant, corrected)	16-d	LC <sub>50</sub>	1.55	Mortality
Lithobates clamitans	Roundup (IPA with surfactant, corrected)	16-d	LC <sub>50</sub>	1.63	Mortality

Species Name or Taxon	Formulation Type	Duration	Reported Endpoint	Toxicity Value (mg a.e./L)*	Measurement Endpoint
Hyla versicolor	Roundup (IPA with surfactant, corrected)	16-d	LC <sub>50</sub>	1	Mortality
Lithobates pipiens	Roundup (IPA with surfactant, corrected)	16-d	LC <sub>50</sub>	1.85	Mortality
Anaxyrus americanus	Roundup (IPA with surfactant, corrected)	16-d	LC <sub>50</sub>	1.89	Mortality
Lithobates sylvaticus	Roundup (IPA with surfactant, corrected)	16-d	LC <sub>50</sub>	1	Mortality
<b>Amphibian Terre</b>					
V 1	ulation (With POF	<b>EA</b> )			
Rhinella margaritifera	Glyphos and Cosmo-Flux	96 hr	$LC_{50}$	14.8	Mortality
Scinax ruber	Glyphos and Cosmo-Flux	96 hr	LC <sub>50</sub>	7.3	Mortality
Rhinella granulosa	Glyphos and Cosmo-Flux	96 hr	LC <sub>50</sub>	6.5	Mortality
Centrolene prosoblepon	Glyphos and Cosmo-Flux	96 hr	LC <sub>50</sub>	4.5	Mortality
Rhinella marina	Glyphos and Cosmo-Flux	96 hr	LC <sub>50</sub>	22.8	Mortality
Engystomops pustulosus	Glyphos and Cosmo-Flux	96 hr	LC <sub>50</sub>	19.6	Mortality
Pristimantis taeniatus	Glyphos and Cosmo-Flux	96 hr	LC <sub>50</sub>	5.6	Mortality
Dendrobates truncatus	Glyphos and Cosmo-Flux	96 hr	LC <sub>50</sub>	> 7.38	Mortality
	tic Field Microcosi				
Glyphosate Form	ulation (With POF	(A)		1	
Rhinella marina	Glyphos and Cosmo-Flux	96 hr	LC <sub>50</sub>	5.96	Mortality
Scinax ruber	Glyphos and Cosmo-Flux	96 hr	LC <sub>50</sub>	6.9	Mortality
Hypsiboas crepitans	Glyphos and Cosmo-Flux	96 hr	LC <sub>50</sub>	7.3	Mortality
Rhinella granulosa	Glyphos and Cosmo-Flux	96 hr	LC <sub>50</sub>	7.17	Mortality

Species Name or Taxon	Formulation Type	Duration	Reported Endpoint	Toxicity Value (mg a.e./L)*	Measurement Endpoint					
Amphibian Aqua	Amphibian Aquatic Field Mesocosm									
Glyphosate Form	ulation (With POE	<b>EA</b> )								
Lithobates sylvaticus	Roundup Original Max® (Early applic.)	21-d	LC <sub>50</sub>	2.1	Mortality					
Lithobates sylvaticus	Roundup Original Max® ((Midday applic.)	21-d	LC <sub>50</sub>	2.44	Mortality					
Lithobates sylvaticus	Roundup Original Max® (Late applic.)	21-d	LC <sub>50</sub>	4.27	Mortality					
Anaxyrus americanus	Roundup Original Max® (Early applic.)	21-d	LC <sub>50</sub>	2.31	Mortality					
Anaxyrus americanus	Roundup Original Max® (Midday applic.)	21-d	LC <sub>50</sub>	2.3	Mortality					
Anaxyrus americanus	Roundup Original Max® (Late applic.)	21-d	LC <sub>50</sub>	3.93	Mortality					
Hyla versicolor	Roundup Original Max® (high density)	16-d	LC <sub>50</sub>	1.71	Mortality					
Lithobates catesbeianus	Roundup Original Max® (high density)	16-d	LC <sub>50</sub>	1.61	Mortality					
Lithobates clamitans	Roundup Original Max® (high density)	16-d	LC <sub>50</sub>	2.18	Mortality					
Lithobates clamitans	Vision Max (540 g a.e/L)	14-d	LC <sub>50</sub>	> 0.55	Mortality					
Glyphosate Techn	nical									
Oyster embryo	Glyphosate technical	24 hr	EC <sub>50</sub>	> 0.005	Embryo abnormality (32% effect at 0.005 mg a.e./L)					
Pacific Oyster	Glyphosate (97% purity) corrected	48 hr	EC <sub>50</sub>	> 97	Metamorphic success					
Mysid S hrimp	Glyphosate acid (95.6% purity)	96 hr	LC <sub>50</sub>	80	Mortality					

Species Name or Taxon	Formulation Type	Duration	Reported Endpoint	Toxicity Value (mg a.e./L)*	Measurement Endpoint
Fiddler Crab	Roundup Technical (96.7% purity)	96 hr	EC <sub>50</sub>	934	Mean carapace width
Grass Shrimp	Roundup Technical (96.7% purity)	96 hr	EC <sub>50</sub>	281	Mean length
Pacific Oyster	Glyphosate acid (95.6% purity)	48 hr	EC <sub>50</sub>	40	Larval development
Pacific Oyster	glyphosate (97% purity)	48 hr	EC <sub>50</sub>	27.5	Larval development
Atlantic Oyster (embryo)	Roundup Technical (96.7% purity)	48 hr	EC <sub>50</sub>	> 10	Larval development
Acartia tonsa	Glyphosate acid	48 hr	LC <sub>50</sub>	35.3	Mortality
Acartia tonsa	Glyphosate IPA	48 hr	LC <sub>50</sub>	49.3	Mortality
<b>Glyphosate Form</b>	ulation (Non-POE	<b>A</b> )			
Pacific Oyster	Glyphosate SL (YF11357) 28.3%	48 hr	EC <sub>50</sub>	23.2	Laraval development
Mysid Shrimp	Glyphosate SL (YF11357) 28.3%	96 hr	EC <sub>50</sub>	> 54	Mortality
<b>Glyphosate Form</b>	ulation (With POE	EA)			
Blue crab	Roundup Pro (50.2% IPA) POEA)	24 hr	LC <sub>50</sub>	158.6	Juvenile mortality
Pacific Oyster	Roundup Express (7.3 g a.i./L)	48 hr	EC <sub>50</sub>	6.9	Metamorphic success
Pacific Oyster	Roundup Allées et Terrasses (4.4 g a.i./L)	48 hr	EC <sub>50</sub>	7.6	Metamorphic success
Acartia tonsa	Roundup	48 hr	LC <sub>50</sub>	1.8	Mortality
Oyster embryo	Roundup	24 hr	EC <sub>50</sub>	> 0.005	Highest tested concentration
Atlantic Oyster (embryo)	MON 2139 Roundup® (30.75 % a.e.)	48 hr	EC <sub>50</sub>	1	shell development
POEA Alone					
Acartia tonsa	POEA	48 hr	LC <sub>50</sub>	0.6	Mortality
AMPA Pacific Oyster	AMPA	48 hr	EC <sub>50</sub>	> 97	Metamorphic success

Species Name or Taxon	Formulation Type	Duration	Reported Endpoint	Toxicity Value (mg a.e./L)*	Measurement Endpoint					
	Estuarine/Marine Fish Acute Data									
Glyphosate Techn	Glyphosate									
Sheepshead minnow	technical (95.6% purity)	96 hr	LC <sub>50</sub>	247	Mortality					
Chinook salmon	Glyphosate technical (city)	96 hr	LC <sub>50</sub>	19	Mortality					
Chinook salmon	Glyphosate technical (creek)	96 hr	LC <sub>50</sub>	30	Mortality					
Chinook salmon	Glyphosate technical (reconstituted)	96 hr	LC <sub>50</sub>	102	Mortality					
Chinook salmon	Glyphosate technical (well)	96 hr	LC <sub>50</sub>	108	Mortality					
Chinook salmon	Glyphosate technical (lake)	96 hr	LC <sub>50</sub>	211	Mortality					
Coho salmon	Glyphosate technical (city)	96 hr	LC <sub>50</sub>	27	Mortality					
Coho salmon	Glyphosate technical (creek)	96 hr	LC <sub>50</sub>	36	Mortality					
Coho salmon	Glyphosate technical (reconstituted)	96 hr	LC <sub>50</sub>	112	Mortality					
Coho salmon	Glyphosate technical (well)	96 hr	LC <sub>50</sub>	111	Mortality					
Coho salmon	Glyphosate technical (lake)	96 hr	LC <sub>50</sub>	174	Mortality					
Chum salmon	Glyphosate technical (city)	96 hr	LC <sub>50</sub>	10	Mortality					
Chum salmon	Glyphosate technical (creek)	96 hr	LC <sub>50</sub>	22	Mortality					
Chum salmon	Glyphosate technical (reconstituted)	96 hr	LC <sub>50</sub>	99	Mortality					
Chum salmon	Glyphosate technical (lake)	96 hr	LC <sub>50</sub>	148	Mortality					
Pink salmon	Glyphosate technical (city)	96 hr	LC <sub>50</sub>	14	Mortality					
Pink salmon	Glyphosate technical (creek)	96 hr	LC <sub>50</sub>	23	Mortality					
Pink salmon	Glyphosate technical (reconstituted)	96 hr	LC <sub>50</sub>	94	Mortality					

Species Name or Taxon	Formulation Type	Duration	Reported Endpoint	Toxicity Value (mg a.e./L)*	Measurement Endpoint
Pink salmon	Glyphosate technical (well)	96 hr	LC <sub>50</sub>	102	Mortality
Pink salmon	Glyphosate technical (lake)	96 hr	LC <sub>50</sub>	190	Mortality
- · ·	ulation (Non-POE				
Chinook salmon	Rodeo® + X-77	96 hr	LC <sub>50</sub>	103.8	Mortality
Chinook salmon	Rodeo® + X-77	96 hr	LC <sub>50</sub>	180.2	Mortality
Coho salmon	Rodeo® + X-77	96 hr	LC <sub>50</sub>	148.3	Mortality
V I	ulation (With POE		1.0	7.1	N.C. (11)
Chinook salmon	Roundup®	96 hr	$LC_{50}$	7.1	Mortality
Chinook salmon	Roundup® (Vision®) 30.5%	96 hr	LC <sub>50</sub>	5.8	Mortality
Chinook salmon	Roundup® (Vision®) 30.5%	96 hr	LC <sub>50</sub>	8.2	Mortality
Chinook salmon	Roundup® (Vision®) 30.5%	96 hr	LC <sub>50</sub>	10	Mortality
Chinook salmon	Roundup® (Vision®) 30.5%	96 hr	LC <sub>50</sub>	5.2	Mortality
Chinook salmon	Roundup® (Vision®) 30.5%	96 hr	LC <sub>50</sub>	6.7	Mortality
Chinook salmon	MON 8709 30.5%	96 hr	LC <sub>50</sub>	8.54	Mortality
Chinook salmon	MON 8709 30.5%	96 hr	LC <sub>50</sub>	13.7	Mortality
Chinook salmon	MON 8709 30.5%	96 hr	LC <sub>50</sub>	18.9	Mortality
Chinook salmon	MON 8709 30.5%	96 hr	LC <sub>50</sub>	20.4	Mortality
Chinook salmon	MON 8709 30.5%	96 hr	LC <sub>50</sub>	10.1	Mortality
Chinook salmon	Roundup®	96 hr	LC <sub>50</sub>	7.1	Mortality
Coho salmon	Roundup®	96 hr	LC <sub>50</sub>	8.1	Mortality
Coho salmon	Roundup® (Vision®)	96 hr	LC <sub>50</sub>	8.2	Mortality
Coho salmon	Roundup® (Vision®)	96 hr	LC <sub>50</sub>	9.2	Mortality
Coho salmon	Roundup® (Vision®)	96 hr	LC <sub>50</sub>	10	Mortality

Species Name or Taxon	Formulation Type	Duration	Reported Endpoint	Toxicity Value (mg a.e./L)*	Measurement Endpoint
Coho salmon	Roundup® (Vision®)	96 hr	LC <sub>50</sub>	4	Mortality
Coho salmon	Roundup® (Vision®)	96 hr	LC <sub>50</sub>	9	Mortality
Coho salmon	MON 8709	96 hr	LC <sub>50</sub>	13.4	Mortality
Coho salmon	MON 8709	96 hr	$LC_{50}$	15.6	Mortality
Coho salmon	MON 8709	96 hr	$LC_{50}$	16.8	Mortality
Coho salmon	MON 8709	96 hr	$LC_{50}$	7.6	Mortality
Coho salmon	MON 8709	96 hr	$LC_{50}$	10.4	Mortality
Coho salmon (fry)	Roundup®	96 hr	LC <sub>50</sub>	12.8	Mortality
Chum salmon	Roundup® (Vision®)	96 hr	LC <sub>50</sub>	5.8	Mortality
Chum salmon	Roundup® (Vision®)	96 hr	LC <sub>50</sub>	3.4	Mortality
Chum salmon	Roundup® (Vision®)	96 hr	LC <sub>50</sub>	6.1	Mortality
Chum salmon	Roundup® (Vision®)	96 hr	LC <sub>50</sub>	4.6	Mortality
Chum salmon	MON 8709	96 hr	LC <sub>50</sub>	11	Mortality
Chum salmon	MON 8709	96 hr	$LC_{50}$	7	Mortality
Chum salmon	MON 8709	96 hr	$LC_{50}$	10.4	Mortality
Chum salmon	MON 8709	96 hr	$LC_{50}$	17.7	Mortality
Pink salmon	Roundup® (Vision®)	96 hr	LC <sub>50</sub>	5.8	Mortality
Pink salmon	Roundup® (Vision®)	96 hr	LC <sub>50</sub>	4.3	Mortality
Pink salmon	Roundup® (Vision®)	96 hr	LC <sub>50</sub>	10.1	Mortality
Pink salmon	Roundup® (Vision®)	96 hr	LC <sub>50</sub>	9.5	Mortality
Pink salmon	Roundup® (Vision®)	96 hr	LC <sub>50</sub>	5.2	Mortality
Pink salmon	MON 8709	96 hr	LC <sub>50</sub>	14	Mortality
Pink salmon	MON 8709	96 hr	LC <sub>50</sub>	14.6	Mortality
Pink salmon	MON 8709	96 hr	LC <sub>50</sub>	10.4	Mortality
Pink salmon	MON 8709	96 hr	LC <sub>50</sub>	7.9	Mortality
Pink salmon	MON 8709	96 hr	LC <sub>50</sub>	7.3	Mortality
Sockeye salmon	Roundup®	96 hr	LC <sub>50</sub>	8.1	Mortality
Sockeye salmon	Roundup®	96 hr	LC <sub>50</sub>	8.4	Mortality
Sockeye salmon (fry)	Roundup®	96 hr	LC <sub>50</sub>	8.7	Mortality

Species Name or Taxon	Formulation Type	Duration	Reported Endpoint	Toxicity Value (mg a.e./L)*	Measurement Endpoint
Sheepshead minnow	MON 2139 Roundup® 30.75%	96 hr	LC <sub>50</sub>	2.7	Mortality
POEA Alone					
Chinook salmon	MON 0818 (city)	96 hr	LC <sub>50</sub>	2.8	Mortality
Chinook salmon	MON 0818 (creek)	96 hr	LC <sub>50</sub>	2.8	Mortality
Chinook salmon	MON 0818 (reconstituted)	96 hr	LC <sub>50</sub>	2.7	Mortality
Chinook salmon	MON 0818 (well)	96 hr	LC <sub>50</sub>	2.6	Mortality
Chinook salmon	MON 0818 (lake)	96 hr	LC <sub>50</sub>	1.7	Mortality
Coho salmon	MON 0818 (city)	96 hr	LC <sub>50</sub>	4.6	Mortality
Coho salmon	MON 0818 (creek)	96 hr	LC <sub>50</sub>	3.2	Mortality
Coho salmon	MON 0818 (reconstituted)	96 hr	LC <sub>50</sub>	2.8	Mortality
Coho salmon	MON 0818 (well)	96 hr	LC <sub>50</sub>	2.9	Mortality
Coho salmon	MON 0818 (lake)	96 hr	LC <sub>50</sub>	1.8	Mortality
Coho salmon (fry)	MON 0818	96 hr	LC <sub>50</sub>	3.5	Mortality
Chum salmon	MON 0818 (city)	96 hr	LC <sub>50</sub>	2.7	Mortality
Chum salmon	MON 0818 (creek)	96 hr	LC <sub>50</sub>	2.6	Mortality
Chum salmon	MON 0818 (reconstituted)	96 hr	LC <sub>50</sub>	1.4	Mortality
Chum salmon	MON 0818 (lake)	96 hr	LC <sub>50</sub>	2.6	Mortality
Pink salmon	MON 0818 (city)	96 hr	LC <sub>50</sub>	4.5	Mortality
Pink salmon	MON 0818 (creek)	96 hr	LC <sub>50</sub>	2.8	Mortality
Pink salmon	MON 0818 (reconstituted)	96 hr	LC <sub>50</sub>	1.5	Mortality
Pink salmon	MON 0818 (well)	96 hr	LC <sub>50</sub>	2.6	Mortality

Species Name or Taxon	Formulation Type	Duration	Reported Endpoint	Toxicity Value (mg a.e./L)*	Measurement Endpoint
Pink salmon	MON 0818 (lake)	96 hr	LC <sub>50</sub>	1.4	Mortality
Sockeye salmon (fry)	MON 0818	96 hr	LC <sub>50</sub>	2.6	Mortality
Estuarine/Marine	Fish Chronic Dat	a		•	
Glyphosate Techn	ical				
Threespine stickleback	Glyphosate (≥ 96%)	42-d	NOEC	0.1	Mortality and Length
Marine Algae Acu	ite Data				
Glyphosate Techn					
S. costatum	Glypohsate technical	96 hr	EC <sub>50</sub>	11	Biomass
S. costatum	Glypohsate technical	96 hr	IC <sub>50</sub>	2.27	Growth inhibition
S. costatum	Glypohsate technical	96 hr	IC <sub>50</sub>	5.89	Growth inhibition
S. costatum	Glypohsate technical	7-d	EC <sub>50</sub>	0.64	Growth inhibition
Glyphosate Form	ulation (With POI	EA)			
S. costatum	Roundup	96 hr	EC <sub>50</sub>	1.85	Growth inhibition
POEA Alone					
S. costatum	POEA	96 hr	EC <sub>50</sub>	3.35	Growth inhibition
Marine Algae Chi	ronic Data				
Glyphosate Techn					
Chlorella vulgaris	Glypohsate technical	21-d	EC <sub>50</sub>	62.33	Growth inhibition
Chlorella vulgaris	Glypohsate technical	21-d	EC <sub>50</sub>	292.3	Growth inhibition
Spirulina plastensis	Glypohsate technical	21-d	EC <sub>50</sub>	101.18	Growth inhibition
Spirulina plastensis	Glypohsate technical	21-d	EC <sub>50</sub>	> 169	Growth inhibition
Arthrospira fusiformis	Glypohsate technical	21-d	EC <sub>50</sub>	61.8	Growth inhibition
Arthrospira fusiformis	Glypohsate technical	21-d	EC <sub>50</sub>	> 169	Growth inhibition
Nostoc punctiforme	Glypohsate technical	21-d	EC <sub>50</sub>	44.48	Growth inhibition

Species Name or Taxon	Formulation Type	Duration	Reported Endpoint	Toxicity Value (mg a.e./L)*	Measurement Endpoint
Nostoc punctiforme	Glypohsate technical	21-d	EC <sub>50</sub>	598.4	Growth inhibition
Anabaena catenula	Glypohsate technical	21-d	EC <sub>50</sub>	5.33	Growth inhibition
Anabaena catenula	Glypohsate technical	21-d	EC <sub>50</sub>	256.5	Growth inhibition
Synechocystis aquatilis	Glypohsate technical	21-d	EC <sub>50</sub>	174.75	Growth inhibition
Synechocystis aquatilis	Glypohsate technical	21-d	EC <sub>50</sub>	164.9	Growth inhibition
Microcystis eruginosa	Glypohsate technical	21-d	EC <sub>50</sub>	8.03	Growth inhibition
Microcystis eruginosa	Glypohsate technical	21-d	EC <sub>50</sub>	251.4	Growth inhibition
Leptolynbya boryana	Glypohsate technical	21-d	EC <sub>50</sub>	6.68	Growth inhibition
Leptolynbya boryana	Glypohsate technical	21-d	EC <sub>50</sub>	246.6	Growth inhibition
Glyphosate Form	ulation (With POE	EA)			
Chlorella vulgaris		21-d	EC <sub>50</sub>	21.26	Growth inhibition
Spirulina plastensis		21-d	EC <sub>50</sub>	5.96	Growth inhibition
Arthrospira fusiformis		21-d	EC <sub>50</sub>	5.08	Growth inhibition
Nostoc punctiforme		21-d	EC <sub>50</sub>	7.61	Growth inhibition
Anabaena catenula		21-d	EC <sub>50</sub>	0.52	Growth inhibition
Synechocystis aquatilis		21-d	EC <sub>50</sub>	16.16	Growth inhibition
Microcystis eruginosa		21-d	EC <sub>50</sub>	1.21	Growth inhibition
Leptolynbya boryana		21-d	EC <sub>50</sub>	0.74	Growth inhibition

Table X.17 Summary of Species Sensitivity Distributions (SSDs) for Glyphosate, Its Major Tramsformation Product AMPA and the Formulant POEA: HC<sub>5</sub> OR Most Sensitive Species by Taxonomic Group: Fish, Aquatic Invertebrates, Amphibians, AquaticPlants, Algae and Terrestrial Plants

Terrestrial and Aquatic Organisms	Glyphos: Technic		Glyph Formu (Non-I		Form	ohosate nulation POEA)	AMPA	PO	EA <sup>1</sup>		
					xposure						
	Acute	Chronic	Acute	Chronic	Acute	Chronic	Acute	Acute	Chronic		
Terrestrial Organisms											
Earthworms (mg ae./kg soil)	690 <sup>x</sup>	_	_	_	0.253 <sup>x</sup>	_	_	_	_		
Snails (mg ae./L)	ı	NOEC: 1000	l	NOEC: 29.7 (NOEC: 219 mg a.e./kg soil)	LC50: 2.3 <sup>x</sup>	NOEC: 8.55	l	_	-		
Terrestrial Plants (SE) EC <sub>50</sub> (kg ae/ha)	EC <sub>50</sub> : 3.25 <sup>X</sup>		EC <sub>50</sub> : 4.48 <sup>x</sup>	_	_	_	_	_	_		
Terrestrial Plants (VV) EC <sub>25</sub> (kg ae/ha)	HC <sub>5</sub> : 0.12	_	HC <sub>5</sub> : 0.0664	_	_	_	_	_	_		
Terrestrial Plants (VV) EC <sub>50</sub> (kg ae/ha)	HC <sub>5</sub> : 0.27						_	_			
Terrestrial Plants (VV) EC <sub>50</sub> Non-crop (kg ae/ha)		_	HC <sub>5</sub> :0.0 126		_			_			
Terrestrial Plants EC <sub>50</sub> Mixed (kg ae/ha)	_	_	EC <sub>50</sub> : 0.014 <sup>x</sup>	_	_	_	_	_	_		
Terrestrial Plants EC <sub>25</sub> Mixed (kg a.e/ha)	_	_	_	_	HC <sub>5</sub> : 0.035	_	_	_	_		
Aquatic Organism	ns										
Freshwater Invertebrates (mg ae/L)	HC <sub>5</sub> : 16.9	NOEC: 7.1	HC <sub>5</sub> : 30.5	EC <sub>50</sub> : 43.8 <sup>x</sup>	HC <sub>5</sub> : 0.19	NOEC: 0.269	LC <sub>50</sub> : 408.2 <sup>x</sup>	HC <sub>5</sub> : 0.0041	EC <sub>50</sub> : 1.7 <sup>x</sup>		
Freshwater Fish (mg ae./L)	HC <sub>5</sub> : 80.4	NOEC: 25.7	LC <sub>50</sub> : 122.3 <sup>x</sup>	_	_	_	_	_	_		
Freshwater	HC <sub>5</sub> : 6.55	HC <sub>5</sub> : 118.2	EC <sub>50</sub> : 0.12 <sup>X</sup>	_	EC <sub>50</sub> : 9.1 <sup>X</sup>	HC <sub>5</sub> :0.42	EC <sub>50</sub> : 143 <sup>x</sup>	EC <sub>50</sub> : 3.35 <sup>X</sup>	EC <sub>50</sub> : 3.35 <sup>X</sup>		

Terrestrial and Aquatic Organisms	¥ A	Glyphosate Technical			Forn	ohosate nulation n POEA)	AMPA	РО	EA <sup>1</sup>	
S	Exposure									
	Acute	Chronic	Acute	Chronic	Acute	Chronic	Acute	Acute	Chronic	
Algae (mg ae/L)										
Freshwater Plants (mg ae/L)	EC <sub>50</sub> : 21.1 <sup>x</sup>	_	EC <sub>50</sub> : 7.7 <sup>x</sup>	_	HC <sub>5</sub> : 0.003		_	_	_	
Amphibians (mg ae/L)	HC <sub>5</sub> : 14.9	NOEC: 1.8	HC <sub>5</sub> : 18.1	_	HC <sub>5</sub> : 0.93	HC <sub>5</sub> (LC <sub>50</sub> ): 0.86	_	HC <sub>5</sub> : 0.35	_	
Amphibians – Mesocosm (mg a.e./L)	_	_	_	_	HC <sub>5</sub> : 2.29 (HC <sub>5</sub> : 3.28 kg a.e./ha)	HC <sub>5</sub> (LC <sub>50</sub> ): 1.36, NOEC: 0.55	_	_	_	
Marine Invertebrates (mg a.e./L)	HC <sub>5</sub> : 0.3	_	EC <sub>50</sub> : 23.2 <sup>x</sup>	_	HC <sub>5</sub> : 0.1	ı	EC <sub>50</sub> : 97 <sup>x</sup>	EC <sub>50</sub> : 0.6 <sup>x</sup>		
Marine Fish (mg a.e./L)	HC <sub>5</sub> : 23.4	NOEC: 0.1	LC <sub>50</sub> : 136.8 <sup>x</sup>	_	HC <sub>5</sub> : 3.04	_	_	HC <sub>5</sub> : 2.06	_	
Marine algae (mg a.e./L)	EC <sub>50</sub> : 3.11 <sup>x</sup>	HC <sub>5</sub> : 28.4		_	EC <sub>50</sub> : 3.35 <sup>x</sup>	HC <sub>5</sub> : 0.33	_	EC <sub>50</sub> : 1.85	EC <sub>50</sub> : 1.85	

Not an HC<sub>5</sub> value, SSDs could not be determined, the most sensitive species endpoint value is reported and uncertainty factor to be applied as required; <sup>1</sup>POEA: formulant, POEA concentrations cannot be directly compared to other data; SE = Seedling emergence, VV = Vegetative vigour.

Table X.18 Risk Quotients for Earthworms and the Soil Benefecials Exposed to the Glyphosate Technical, Glyphosate Formulations and the Transformation Product AMPA

Test Material	Expo- sure	Endpoints (mg a.e./kg soil)	Crop	EEC (mg a.e./kg soil)	RQ <sup>1</sup>	Level of Concern Exceeded
Earthworms						
Glyphosate Technical	Acute	1/2LC <sub>50</sub> : 163.9	Apple	4.24	0.03	No
Glyphosate	Acute	$1/2LC_{50}$ : >	Apple	4.24	< 0.002	No
Formulation	Acute	2129	Potato	1.92	< 0.001	No
	Chronic	NOEC: 21.3	Apple	4.24	0.2	No
(With POEA)	Chronic	NOEC. 21.3	Potato	1.92	0.09	No
Glyphosate Formulation (POEA Unknown)	Acute	$1/2LC_{50}$ : > 500	Apple	4.24	< 0.009	No
AMDA	Acute	$1/2LC_{50}$ : > 500	Apple	3.5	< 0.007	No
AMPA	Chronic	NOEC: 28.12	Apple	3.5	0.12	No
Springtail (colle	embolan),	Folsomia candida	ı			
Glyphosate Formulation	Acute	$EC_{50}/2 = 0.57$	Annle	In-field: 4.24 mg a.e./kg soil	7.4	Yes
(POEA Unknown)	48-h	mg a.e./kg soil	Apple	Off-field (ground application,	0.2	No

Test Material	Expo- sure	Endpoints (mg a.e./kg soil)	Crop	EEC (mg a.e./kg soil)	RQ <sup>1</sup>	Level of Concern Exceeded				
				3% drift):0.13 mg						
				a.e./kg soil						
				Refinement In-field (0.6						
				soil deposition factor):	4.45	Yes				
				2.544 mg a.e./kg soil						
				In-field: 3.47 mg a.e./kg soil	6.1	Yes				
				Off-field (ground						
İ				application, 3%	0.2	) T				
l				drift):0.10 mg a.e./kg	0.2	No				
				soil						
l			Canola	Off-field (aerial						
l				application, 17%	1	Marginal				
1				drift):0.59 mg a.e./kg	•	iviai ginai				
1				soil						
				Refinement In-field (0.6	2.70	V.				
1				soil deposition factor): 2.082 mg a.e./kg soil	3.78	Yes				
				In-field: 1.92 mg a.e./kg						
				soil	3.43	Yes				
				Off-field (ground						
			D-4-4-	application, 3% drift):	0.01	No				
			Potato	0.06 mg a.e./kg soil						
l				Refinement In-field (0.6						
				soil deposition factor):	2	Yes				
				1.152 mg a.e./kg soil						
				In-field: 4.24 mg a.e./kg	15.7	Yes				
				soil						
			Annle	Apple	Off-field (ground application, 3%					
					Annle	drift):0.13 mg a.e./kg	0.5	No		
				прріс	soil					
1								Refinement In-field (0.6		
								soil deposition factor):	9.4	Yes
				2.544 mg a.e./kg soil						
				In-field: 3.47 mg a.e./kg	13	Yes				
				soil	13	103				
	Chronic	$EC_{50}/2 = 0.27$		Off-field (ground						
	– Repro-	mg a.e./kg soil		application, 3% drift):0.10 mg a.e./kg	0.4	No				
	duction	(In the absence		soil						
	- 28 d	of a NOEC)	Canola	Off-field (aerial						
			Carioia	application, 17%		•				
				drift):0.59 mg a.e./kg	2.2	Yes				
				soil						
				Refinement In-field (0.6						
				soil deposition factor):	7.7	Yes				
				2.082 mg a.e./kg soil						
				In-field: 1.92 mg a.e./kg	7.1	Yes				
i			Dotata	soil						
1				Off-field (ground application, 3% drift):	0.2	No				
1				0.06 mg a.e./kg soil	0.2	INO				
	L	<u> </u>		0.00 mg a.c./kg som						

Test Material	Expo- sure	Endpoints (mg a.e./kg soil)	Crop	EEC (mg a.e./kg soil)	RQ <sup>1</sup>	Level of Concern Exceeded
				Refinement In-field (0.6 soil deposition factor): 1.152 mg a.e./kg soil	4.3	Yes

Shaded cells and **bold values** indicate that the level of concern is exceeded (RQ > 1).

Table X.19 Screening and Refinement Level Risk Assessment and Risk Quotients for Bees and Predators and Parasitic Arthropods Exposed to the Glyphosate Technical, Glyphosate Formulations and the Transformation Product AMPA

Organism	Exposure	Endpoint Value	Crop	EEC	RQ <sup>1</sup>	Level of Concern Exceeded	
Bee							
<b>Glyphosate To</b>	echnical						
	Contact	LD <sub>50</sub> > 182 μg a.e./bee	_	4.32 kg a.e./ha × 2.4 μg a.e./bee per kg a.e./ha = 10.37 μg a.e./bee	< 0.06	No	
Honeybee, <i>Apis melifera</i>	Oral	LD <sub>50</sub> > 182 μg a.e./bee	_	4.32 kg a.e./ha × 29 μg a.e./bee per kg a.e./ha = 125.28 μg a.e./bee	< 0.7	No	
Gyphosate Fo	Brood / hive	of action, a significant beneficial	te based on es, and a la ironomid a	ck of			
Gypnosate Fo	rmulation (		A)	4 22 1 / 2 4	l		
	Contact	LD <sub>50</sub> > 182 μg a.e./bee	_	4.32 kg a.e./ha × 2.4 μg a.e./bee per kg a.e./ha = 10.37 μg a.e./bee	< 0.09	No	
EUP + POEA	Oral	LD <sub>50</sub> > 116 μg a.e./bee	_	4.32 kg a.e./ha × 29 μg a.e./bee per kg a.e./ha = 125.28 μg a.e./bee	< 1.25	No	
	Brood / hive	Risk is not expected from exposure to glyphosate based on the of action, a lack of effects observed for adult bees, and a lack significant effects to other immature insects (chironomid and beneficial arthropods).					
Arthropods	T						
Predatory	Contact,	LR <sub>50</sub> =	Apple	In-field: 7285 g a.e./ha Off-field (ground application, 3% drift): 29 g a.e./ha	1.3	Yes No	
arthropod, <i>Typhlodromus pyri</i>	glass plate	161.9 g a.e./ha	Canola	In-field: 6990 g a.e./ha Off-field (ground	1.3 7.3	Yes  No Yes	

Organism	Exposure	Endpoint Value	Crop	EEC	RQ <sup>1</sup>	Level of Concern Exceeded
				application, 17% drift):		
				1188 g a.e./ha		
			Potato	In-field: 4320 g a.e./ha	27.0	Yes
				Off-field (ground		
				application, 3% drift):	0.8	
				130 g a.e./ha		No
				In-field: 7285 g a.e./ha	4.7	Yes
				Off-field (ground		
				application, 3% drift):	0.1	
			Apple	219 g a.e./ha		No
			Refined In-field (0.4 foliar deposition factor): 2914 g a.e./ha In-field: 6990 g a.e./ha Off-field (ground application, 3% drift):			
				* /	1.9	
						Yes
				4.5	Yes	
				\omega_		
					0.1	
	Contact,	$LR_{50} =$		210 g a.e./ha		No
	leaf	1567 g	Canola	Off-field (aerial		
	substrate	a.e./ha		application, 17% drift):	0.8	
				1188 g a.e./ha		No
				Refined In-field (0.4 foliar		
				deposition factor):	1.8	
				2796 g a.e./ha	• •	Yes
				In-field: 4320 g a.e./ha	2.8	Yes
				Off-field (ground	0.00	
			<b>D</b>	application, 3% drift):	0.08	N
			Potato	130 g a.e./ha		No
				Refined In-field (0.4 foliar		
				deposition factor):	1.1	3.7
				1728 g a.e./ha		No

Organism	Exposure	Endpoint Value	Crop	EEC	RQ <sup>1</sup>	Level of Concern Exceeded
				In-field: 7285 g a.e./ha	3.2	Yes
			Apple	Off-field (ground application, 3% drift): 219 g a.e./ha	0.1	No
		$LR_{50} = 2267 g$		In-field: 6990 g a.e./ha	3.1	Yes
				Off-field (ground	3.1	103
	Contact, glass plate		Canola	application, 3% drift):	0.09	No
		a.e./ha		Off-field (aerial application, 17% drift): 1188 g a.e./ha	0.5	No
				In-field: 4320 g a.e./ha	1.9	No
			Potato	Off-field (ground application, 3% drift): 130 g a.e./ha	0.06	No
		LR <sub>50</sub> > 5976 g a.e./ha; ER <sub>50</sub> > 5976 g a.e./ha		In-field: 7285 g a.e./ha	< 1.2	No
Parasitoid arthropod, Aphidius rhopalosiphi			Apple	Off-field (ground application, 3% drift): 219 g a.e./ha	< 0.04	No
				Refined In-field (0.4 foliar dissipation factor): 2914 g a.e./ha	< 0.5	No
				In-field: 6990 g a.e./ha	< 1.2	No
	Contact, leaf		Canola	Off-field (ground application, 3% drift): 210 g a.e./ha	< 0.04	No
	substrate			Off-field (aerial application, 17% drift): 1188 g a.e./ha	< 0.2	No
				Refined In-field (0.4 foliar deposition factor): 2796 g a.e./ha	< 0.5	No
				In-field: 4320 g a.e./ha	< 0.7	No
			Potato	Off-field (ground application, 3% drift): 130 g a.e./ha	< 0.02	No
				In-field: 7285 g a.e./ha	< 1.2	Yes
Chrysoperla	Contact,	LR <sub>50</sub> > 5976 g a.e./ha; ER <sub>50</sub> > 5976 g a.e./ha	Apple	Off-field (ground application, 3% drift): 219 g a.e./ha	< 0.04	No
	glass plate		11 -	Refined In-field (0.4 foliar deposition factor): 2914 g a.e./ha	< 0.5	No
			Canola		< 1.2	Yes

Organism	Exposure	Endpoint Value	Crop	EEC	RQ <sup>1</sup>	Level of Concern Exceeded
				Off-field (ground application, 3% drift): 210 g a.e./ha	< 0.04	No
				Off-field (aerial application, 17% drift): 1188 g a.e./ha	< 0.2	No
				Refined In-field (0.4 foliar deposition factor): 2796 g a.e./ha	< 0.5	No
				In-field: 4320 g a.e./ha	< 0.7	No
			Potato	Off-field (ground application, 3% drift): 130 g a.e./ha	< 0.02	No
				In-field: 7285 g a.e./ha	< 1.2	Yes
		LR <sub>50</sub> > 5976 g a.e./ha; ER <sub>50</sub> >5976 g a.e./ha	Apple	Off-field (ground application, 3% drift): 219 g a.e./ha	< 0.04	No
				Refined In-field (0.4 foliar deposition factor): 2914 g a.e./ha	< 0.5	No
				In-field: 6990 g a.e./ha	< 1.2	Yes
Hoverfly, Episyrphus	Contact, leaf		Canola	Off-field (ground application, 3% drift): 210 g a.e./ha	< 0.04	No
balteatus	substrate			Off-field (aerial application, 17% drift): 1188 g a.e./ha	< 0.2	No
				Refined In-field (0.4 foliar deposition factor): 2796 g a.e./ha	< 0.5	No
				In-field: 4320 g a.e./ha	< 0.7	No
			Potato	Off-field (ground application, 3% drift): 130 g a.e./ha	< 0.02	No
				In-field: 7285 g a.e./ha	< 2.4	Yes
Carabid	Contact	LR <sub>50</sub> > 2988 g	Apple	Off-field (ground application, 3% drift): 219 g a.e./ha	< 0.07	No
beetle,	Contact, sand substrate	a.e./ha; ER <sub>50</sub> > 2988 g a.e./ha		Refined In-field (0.6 soil deposition factor): 4371 g a.e./ha	< 1.5	Yes
				In-field: 6990 g a.e./ha	< 2.3	Yes
			Canola	Off-field (ground application, 3% drift):	< 0.07	No

Organism	Exposure	Endpoint Value	Crop	EEC	RQ <sup>1</sup>	Level of Concern Exceeded
				210 g a.e./ha		
				Off-field (aerial		
				application, 17% drift):	< 0.4	
				1188 g a.e./ha		No
				Refined In-field (0.6 soil		
				deposition factor):	< 1.4	
				4194 g a.e./ha		Yes
			Potato	In-field: 4320 g a.e./ha	< 1.4	Yes
				Off-field (ground		
				application, 3% drift):	< 0.04	
				130 g a.e./ha		No
				Refined In-field (0.6 soil		
				dissipation factor):	< 0.9	NT
				2592 g a.e./ha	1.0	No
	Chronic, soil substrate	NOER = 5976 g a.e./ha, highest rate tested	Apple	In-field: 7285 g a.e./ha	1.2	Yes
				Off-field (ground	0.04	Na
Staphynilid beetle, Aleochara bilineata				application, 3% drift):	0.04	No
			Canola	219 g a.e./ha	1.1	Yes
				In-field: 6990 g a.e./ha Off-field (ground	1.1	Yes
				application, 3% drift):	0.04	
					0.04	No
				Off-field (aerial		110
				application, 17% drift):	0.2	
				1188 g a.e./ha	0.2	No
			Potato	In-field: 4320 g a.e./ha	0.7	No
				Off-field (ground	0.7	110
				application, 3% drift):	0.02	
				130 g a.e./ha	3.3 <b>2</b>	No

Risk Quotient (RQ) = EEC/endpoint; shaded cells and **bold values** indicate that the screening level RQ exceeds the LOC of 2.0 for *A. rhopalosiphi* and *T. pyri* and 1.0 for others.

Table X.20 Screening Level Risk Assessment for Birds and Mammals Exposed to Glyphosate Technical

Animal Size	Toxicity (mg a.e/kg bw/d)	Feeding Guild (Food Item)	EDE (mg a.e/kg bw)	RQ	Level of Concern Exceeded		
Screening Level – Birds							
Small Bird (0.02 kg)							
Acute	> 319.63	Insectivore	592.97	< 1.9	Yes		
Reproduction	291	Insectivore	592.97	2	Yes		
Medium-Sized Bird (0.1 kg)							
Acute	> 319.63	Insectivore	462.75	< 1.5	Yes		

Animal Size	Toxicity (mg a.e/kg bw/d)	Feeding Guild (Food Item)	EDE (mg a.e/kg bw)	RQ	Level of Concern Exceeded		
Reproduction	291	Insectivore	462.75	1.6	Yes		
Large-Sized Bird (1 kg)							
Acute	> 319.63	Herbivore (short grass)	298.91	< 0.9	No		
Reproduction	291	Herbivore (short grass)	298.91	1	Marginal		
Screening Level – Mammals							
Small Mammal (0.015 kg)							
Acute	156.8	Insectivore	341.06	2.2	Yes		
Reproduction	740	Insectivore	341.06	0.5	No		
Medium-Sized Mammal (0.035 kg)							
Acute	156.8	Herbivore (short grass)	661.47	4.2	Yes		
Reproduction	740	Herbivore (short grass)	661.47	0.9	No		
Large-Sized Mammal (1 kg)							
Acute	156.8	Herbivore (short grass)	353.45	2.3	Yes		
Reproduction	740	Herbivore (short grass)	353.45	0.5	No		

Shaded cells and **bold values** indicate that the level of concern is exceeded (RQ > 1).

Table X.21 Risk Assessment Refinement for Birds Exposed to Glyphosate Technical

			Maximu	m Nome	Maximum Nomogram Residues	idues	Mean	Nomogi	Mean Nomogram Residues	es
	Toxicity (mg	Food Cuild (Food Itom)	On-field		Off-field (3% drift)		On-field		Off-field (3% drift)	
Exposure	a.e./kg	Tood Galla (Tood Hell)	EDE (mg	RQ	EDE (mg	RQ	EDE (mg	RQ	EDE (mg	RQ
	bw/d)		a.e./kg bw)		a.e./kg		a.e./kg bw)	<u> </u>	a.e./kg	
Small Bird (0.02 kg)	.02 kg)				DW)				DW)	
	> 319.63	Insectivore	592.97	< 1.9	17.79	< 0.06	409.43	<1.3	12.28	< 0.04
Acute	> 319.63	Granivore (grain and seeds)	91.77	< 0.3	2.75	< 0.01	43.77	< 0.1	1.31 <	< 0.004
	> 319.63	Frugivore (fruit)	183.54	< 0.6	5.51	< 0.02	87.53	< 0.3	2.63	< 0.01
	> 258.00	Insectivore	592.97	< 2.3	17.79	< 0.07	409.43	< 2.0	12.28	< 0.05
Dietary	> 258.00	Granivore (grain and seeds)	91.77	< 0.4	2.75	< 0.01	43.77	< 0.2	1.31	< 0.01
	> 258.00	Frugivore (fruit)	183.54	< 0.7	5.51	< 0.02	87.53	< 0.3	2.63	< 0.01
	291	Insectivore	592.97	2.0	17.79	0.06	409.43	1.4	12.28	< 0.04
Reproduction	291	Granivore (grain and seeds)	91.77	0.3	2.75	0.01	43.77	0.2	1.31 <	< 0.005
	291	Frugivore (fruit)	183.54	0.6	5.51	0.02	87.53	0.3	2.63	0.01
Medium-Sized Bird (0.1 kg)	d Bird (0.1	kg)								
	> 319.63	Insectivore	462.75	< 1.5	13.88	< 0.04	319.52	< 1.0	9.59	< 0.03
Acute	> 319.63	Granivore (grain and seeds)	71.62	< 0.2	2.15	< 0.01	34.16	< 0.1	1.02 <	< 0.003
	> 319.63	Frugivore (fruit)	143.23	< 0.5	4.3	< 0.01	68.31	< 0.2	2.05	< 0.01
	> 258.00	Insectivore	462.75	< 1.8	13.88	< 0.05	319.52	< 1.2	9.59	< 0.04
Dietary	> 258.00	Granivore (grain and seeds)	71.62	< 0.3	2.15	< 0.01	34.16	< 0.1	1.02 <	< 0.004
	> 258.00	Frugivore (fruit)	143.23	< 0.6	4.3	< 0.02	68.31	< 0.3	2.05	< 0.01
	291	Insectivore	462.75	1.6	13.88	0.05	319.52	1.1	9.59	0.03
Reproduction	291	Granivore (grain and seeds)	71.62	0.3	2.15	0.01	34.16	0.1	1.02	0.004
	291	Frugivore (fruit)	143.23	0.5	4.3	0.01	68.31	0.2	2.05	0.01
Large-Sized Bird (1 kg)	Bird (1 kg)									
A crite	>319.63	Insectivore	135.1	< 0.4	4.05	< 0.01	93.29	< 0.3	2.8	< 0.01
Acaic	>319.63	Granivore (grain and seeds)	20.91	< 0.1	0.63	< 0.002	93.29	< 0.3	0.3	< 0.001

			Maximu	m Nome	Maximum Nomogram Residues	idues	Mean	Nomogi	Mean Nomogram Residues	les
Fenome	Toxicity (mg	Food Cuild (Food Item)	On-field		Off-field (3% drift)		On-field		Off-field (3% drift)	
Exposure	a.e./kg	Food Guila (Food Heili)	EDE (mg	RQ	EDE (mg	RQ	EDE (mg	RQ	EDE (mg	RQ
	bw/d)		a.e./kg bw)		a.e./kg		a.e./kg bw	<u>S</u>	a.e./kg	
					bw)				bw)	
	>319.63	Frugivore (fruit)	41.82	< 0.1	1.25	< 0.004	19.94	< 0.1	0.6	< 0.002
	> 319.63	Herbivore (short grass)	298.91	< 0.9	8.97	< 0.03	106.16	< 0.3	3.18	< 0.01
	> 319.63	Herbivore (long grass)	182.51	< 0.6	5.48	< 0.02	59.6	< 0.2	1.79	< 0.01
	> 319.63	Herbivore (Broadleaf plants)	276.56	< 0.9	8.3	< 0.03	91.42	< 0.3	2.74	< 0.01
	> 258.00	Insectivore	135.1	< 0.5	4.05	< 0.02	93.29	< 0.4	2.8	< 0.01
	> 258.00	Granivore (grain and seeds)	20.91	< 0.1	0.63	< 0.002	93.29	< 0.4	0.3	< 0.001
Dietery	> 258.00	Frugivore (fruit)	41.82	< 0.2	1.25	< 0.005	19.94	< 0.1	0.6	< 0.002
Dictary	> 258.00	Herbivore (short grass)	298.91	< 1.2	8.97	< 0.03	106.16	< 0.4	3.18	< 0.01
	> 258.00	Herbivore (long grass)	182.51	< 0.7	5.48	< 0.02	59.6	< 0.2	1.79	< 0.01
	> 258.00	Herbivore (Broadleaf plants)	276.56	< 1.1	8.3	< 0.03	91.42	< 0.4	2.74	< 0.01
	291	Insectivore	135.1	0.5	4.05	0.01	93.29	0.3	2.8	0.01
	291	Granivore (grain and seeds)	20.91	0.1	0.63	0.002	93.29	0.3	0.3	0.001
Parroduction	291	Frugivore (fruit)	41.82	0.1	1.25	0.004	19.94	0.1	0.6	0.002
rebroauchon	291	Herbivore (short grass)	298.91	1.0	8.97	0.03	106.16	0.4	3.18	0.01
	291	Herbivore (long grass)	182.51	0.6	5.48	0.02	59.6	0.2	1.79	0.01
	291	Herbivore (Broadleaf plants)	276.56	1.0	8.3	0.03	91.42	0.3	2.74	0.01

Table X.22 Screening Level Risk Assessment for Glyphosate Formulations Exposed to Wild Birds and Mammals - Single **Application Rate** 

Exposure	Toxicity (mg a.e/kg bw/d)	Feeding Guild (Food Item)	EDE (mg a.e/kg bw)	RQ
Small Bird (0.02 kg)				
Acute	113.1	Insectivore	351.63	3.1
Reproduction	n/a	Insectivore	351.63	n/a
Medium-Sized Bird (0.1 kg)	$\langle \mathbf{g} \rangle$			
Acute	113.1	Insectivore	274.41	2.4
Reproduction	n/a	Insectivore	274.41	n/a
Large-Sized Bird (1 kg)				
Acute	113.1	Herbivore (short grass)	177.25	1.6
Reproduction	n/a	Herbivore (short grass)	177.25	n/a
Small Mammal (0.015 kg)				
Acute	35.7	Insectivore	202.25	5.7
Reproduction	n/a	Insectivore	202.25	n/a
Medium-Sized Mammal (0.035 kg)	$(0.035 \mathrm{\ kg})$			
Acute	35.7	Herbivore (short grass)	392.25	11
Reproduction	n/a	Herbivore (short grass)	392.25	n/a
Large-Sized Mammal (1 kg)	kg)			
Acute	35.7	Herbivore (short grass)	209.59	5.9
Reproduction	n/a	Herbivore (short grass)	209.59	n/a

Table X.23 Further Characterization of Risks of Glyphosate Formulations to Wild Birds - Single Application Rate

			Max	imum Nom	Maximum Nomogram Residues	dues	M	ean Nomog	Mean Nomogram Residues	es
	Toxicity (mg a.e./kg bw/d)	Food Guild (food item)	On-field EDE (mg a.e./kg bw)	RQ	Off-field (3% drift) EDE (mg a.e./kg bw)	RQ	On-field EDE (mg a.e./kg bw)	RQ	Off-field (3% drift) EDE (mg a.e./kg bw)	RQ
Small Bir	Small Bird (0.02 kg)	)								
	113.1	Insectivore	351.63	3.1	10.55	0.09	242.79	2.2	7.28	0.06
Acute	113.1	Granivore (grain and seeds)	54.42	0.5	1.63	0.01	25.95	0.23	0.78	0.01
	113.1	Frugivore (fruit)	108.84	0.96	3.27	0.03	51.91	0.46	1.56	0.01
	> 18.70	Insectivore	351.63	< 18.8	10.55	< 0.6	242.79	< 13.0	7.28	< 0.4
Dietary	> 18.70	Granivore (grain and seeds)	54.42	< 2.9	1.63	< 0.09	25.95	< 1.4	0.78	< 0.04
	> 18.70	Frugivore (fruit)	108.84	< 5.8	3.27	< 0.2	51.91	< 2.8	1.56	< 0.08
Medium-	Medium-Sized Bird (0.1 kg)	(0.1  kg)								
	113.1	Insectivore	274.41	2.4	8.23	0.07	189.47	1.7	5.68	0.05
Acute	113.1	Granivore (grain and seeds)	42.47	0.4	1.27	0.01	20.25	0.18	0.61	0.01
	113.1	Frugivore (fruit)	84.94	0.8	2.55	0.02	40.51	0.36	1.22	0.01
	> 18.70	Insectivore	274.41	<14.7	8.23	< 0.4	189.47	< 10.1	5.68	< 0.30
Dietary	> 18.70	Granivore (grain and seeds)	42.47	< 2.3	1.27	< 0.07	20.25	<1.1	0.61	< 0.03
	> 18.70	Frugivore (fruit)	84.94	< 4.5	2.55	< 0.1	40.51	< 2.2	1.22	< 0.06
Large-Siz	Large-Sized Bird (1 kg)	kg)								
	113.1	Insectivore	80.12	0.7	2.4	0.02	55.32	0.5	1.66	0.01
	113.1	Granivore (grain and seeds)	12.4	0.1	0.37	0.003	55.32	0.5	0.18	0.002
<b>&gt;</b> Cut o	113.1	Frugivore (fruit)	24.8	0.2	0.74	0.01	11.83	0.1	0.35	0.003
Acute	113.1	Herbivore (short grass)	177.25	1.6	5.32	0.05	62.95	0.6	1.89	0.02
	113.1	Herbivore (long grass)	108.23	0.96	3.25	0.03	35.34	0.3	1.06	0.01
	113.1	Herbivore (Broadleaf plants)	164	1.5	4.92	0.04	54.21	0.5	1.63	0.01
Dietary	> 18.70	Insectivore	80.12	< 4.3	2.4	< 0.1	55.32	< 3.0	1.66	< 0.09
Dictary	> 18.70	Granivore (grain and seeds)	12.4	< 0.7	0.37	< 0.02	55.32	<3.0	0.18	< 0.01

		Max	imum Nom	Maximum Nomogram Residues	dues	Mo	ean Nomogi	Mean Nomogram Residues	es
Toxicity		On-field		Off-field (3%		On-field		Off-field	
(mg a.e./kg hw/d)	Food Guild (food item)	EDE (mg a.e./kg hw)	RQ	drift) EDE (mg	RQ	EDE (mg a.e./kg hw)	RQ	drift) EDE (mg	RQ
> 18.70	Frugivore (fruit)	24.8	<1.3	0.74	< 0.04	11.83	< 0.6	0.35	< 0.02
> 18.70	Herbivore (short grass)	177.25	< 9.5	5.32	< 0.3	62.95	< 3.4	1.89	< 0.1
> 18.70	Herbivore (long grass)	108.23	< 5.8	3.25	< 0.2	35.34	< 1.9	1.06	< 0.06
> 18.70	> 18.70   Herbivore (Broadleaf plants)	164	< 8.8	4.92	< 0.3	54.21	< 2.9	1.63	< 0.09

Table X.24 Further Characterization of the Risk of Glyphosate Technical to Wild Mammals

			Max	mum Nom	Maximum Nomogram Residues	dues	M	ean Nomog	Mean Nomogram Residues	es
	Toxicity (mg a.e./kg	Food Guild (Food Item)	On-field EDE (mg a.e./kg	RQ	Off-field (3% drift) EDE (mg	RQ	On-field EDE (mg a.e./kg	RQ	Off-field (3% drift) EDE (mg	RQ
					bw)				bw)	
Small Ma	Small Mammal (0.015 kg)	15 kg)								
Acute –	156.8	Insectivore	341.06	2.2	10.23	0.07	235.49	1.5	7.06	0.05
sensitive	156.8	Granivore (grain and seeds)	52.78	0.3	1.58	0.01	25.17	0.2	0.76	0.007
endpoint	156.8	Frugivore (fruit)	105.57	0.7	3.17	0.02	50.35	0.3	1.51	0.01
Acute –	560	Insectivore	341.06	0.6	10.23	0.02	235.49	0.4	7.06	0.01
sensitive	560	Granivore (grain and seeds)	52.78	0.09	1.58	0.003	25.17	0.04	0.76	0.001
endpoint	560	Frugivore (fruit)	105.57	0.2	3.17	0.01	50.35	0.09	1.51	0.003
Medium-	Sized Mam	Medium-Sized Mammal (0.035 kg)								
Acute –	156.8	Insectivore	298.98	1.9	8.97	0.06	206.44	1.3	6.19	0.04
most	156.8	Granivore (grain and seeds)	46.27	0.3	1.39	0.009	22.07	0.1	0.66	0.004
sensitive	156.8	Frugivore (fruit)	92.54	0.6	2.78	0.02	44.13	0.3	1.32	0.008
endpoint	156.8	Herbivore (short grass)	661.47	4.2	19.84	0.1	234.92	1.5	7.05	0.04

On-field EDE (m a.e./kg bw)  0.08 131.88 0.1 202.32 0.02 206.44 002 22.07 005 44.13 04 234.92 0.03 202.32 0.03 110.31 0.05 111.79 0.01 23.58 0.07 125.52 0.04 70.47 0.06 108.1 0.01 11.79 0.003 23.58 0.03 23.58 0.07 125.52 0.04 70.47 0.06 108.1 0.01 11.79 0.03 23.58				Maxi	imum Nom	Maximum Nomogram Residues	dues	M	an Nomog	Mean Nomogram Residues	es
Toxicity (mg a.e./kg bw/d)         Food Guild (Food Item)         Ac./kg bw/d)         GOn-field (Food Item)         Ac./kg ac./kg bw)         RQ ac./kg bw)         CDDE (mg ac./kg ac.						Off-field				Off-field	
(mg bw/d)         Food Guild (Food Item)         EDE (mg bw/d)         RQ         EDE (mg bw/d)         RQ         EDE (mg bw)         RQ         EDE (mg bw)         RQ         EDE (mg bw)         RQ         a.e./kg bw)         BDE (mg bw)         RQ         EDE (mg bw)         RQ         EDE (mg bw)         RQ         But (mg bw)         Ae./kg bw)		Toxicity		On-field		(3%		On-field		(3%	
a.e./kg         hv/d)         room futurity         a.e./kg         hv/g         a.e./kg         hw/g         bw/g         a.e./kg         hw/g         bw/g         a.e./kg         hw/g         bw/g		(mg	Food Cuild (Food Item)	EDE (mg	<b>B</b> O	drift)	BO.	EDE (mg		drift)	
bw/d)         Herbivore (long grass)         403.88         2.6         lbw)         bw)         bw)           156.8         Herbivore (broadleaf plants)         612.01         3.9         18.36         0.1         202.32           560         Insectivore (grain and seeds)         46.27         0.08         1.39         0.02         206.44           560         Granivore (grain and seeds)         46.27         0.08         1.39         0.002         22.07           560         Herbivore (short grass)         661.47         1.2         19.84         0.04         234.92           560         Herbivore (long grass)         661.47         1.2         19.84         0.04         234.92           560         Herbivore (long grass)         612.01         1.1         18.36         0.03         223.92           156.8         Herbivore (broadleaf plants)         159.75         1         4.79         0.03         11.31           156.8         Herbivore (short grass)         24.72         0.2         0.74         0.005         11.79           156.8         Herbivore (short grass)         327.01         2.1         6.47         0.001         23.58           156.8         Herbivore (short grass)         <		a.e./kg	Food Sund (Food Item)	a.e./kg	Z	EDE (mg	M	a.e./kg	Ŋ	EDE (mg	NV
156.8   Herbivore (long grass)   403.88   <b>2.6</b>   12.12   0.08   131.88     156.8   Herbivore (broadleaf plants)   612.01   <b>3.9</b>   18.36   0.1   202.32     560   Granivore (grain and seeds)   46.27   0.08   1.39   0.002   220.07     560   Herbivore (short grass)   403.88   0.7   0.02   220.07     560   Herbivore (long grass)   403.88   0.7   12.12   0.005   44.13     560   Herbivore (broadleaf plants)   612.01   <b>1.1</b>   18.36   0.03   202.32     560   Herbivore (broadleaf plants)   612.01   <b>1.1</b>   18.36   0.03   202.32     560   Herbivore (grain and seeds)   24.72   0.2   0.74   0.005   11.79     156.8   Granivore (grain and seeds)   24.72   0.2   0.74   0.005   11.79     156.8   Herbivore (broadleaf plants)   353.45   <b>2.3</b>   10.6   0.07   125.52     156.8   Herbivore (broadleaf plants)   327.01   <b>2.1</b>   9.81   0.06   108.1     560   Granivore (grain and seeds)   24.72   0.04   0.74   0.001   11.79     560   Granivore (grain and seeds)   24.72   0.04   0.74   0.001   11.79     560   Granivore (short grass)   353.45   0.3   4.79   0.01   11.79     560   Herbivore (long grass)   215.81   0.4   0.74   0.001   11.79     560   Herbivore (long grass)   215.81   0.4   0.47   0.001   125.52     560   Herbivore (broadleaf plants)   327.01   0.6   0.02   108.1     560   Herbivore (broadleaf plants)   327.01   0.6   0.02   108.1		bw/d)		bw)		a.e./kg		bw)		a.e./kg	
156.8         Herbivore (long grass)         403.88         2.6         12.12         0.08         131.88           156.8         Herbivore (broadleaf plants)         612.01         3.9         18.36         0.1         202.32           560         Insectivore         298.98         0.5         8.97         0.02         206.44           560         Frugivore (fruit)         92.54         0.2         2.78         0.002         22.07           560         Herbivore (short grass)         661.47         1.2         19.84         0.04         234.92           560         Herbivore (long grass)         403.88         0.7         12.12         0.02         131.88           560         Herbivore (broadleaf plants)         612.01         1.1         18.36         0.03         202.32           156.8         Granivore (grain and seeds)         24.72         0.2         0.74         0.005         11.79           156.8         Herbivore (short grass)         353.45         0.3         1.48         0.01         23.58           156.8         Herbivore (broadleaf plants)         327.01         2.1         9.81         0.04         70.47           156.8         Herbivore (broadleaf plants)         327.0						bw)				bw)	
156.8         Herbivore (broadleaf plants)         612.01         3.9         18.36         0.1         202.32           560         Insectivore         298.98         0.5         8.97         0.02         206.44           560         Granivore (grain and seeds)         46.27         0.08         1.39         0.002         22.07           560         Frugivore (fruit)         92.54         0.2         2.78         0.005         44.13           560         Herbivore (short grass)         661.47         1.2         19.84         0.04         234.92           560         Herbivore (long grass)         612.01         1.1         18.36         0.03         202.32           156.8         Insectivore (grain and seeds)         24.72         0.2         0.74         0.005         11.79           156.8         Herbivore (short grass)         353.45         2.3         1.48         0.01         23.58           156.8         Herbivore (broadleaf plants)         327.01         2.1         9.81         0.05         11.79           156.8         Herbivore (broadleaf plants)         327.01         2.1         9.81         0.04         70.47           156.8         Herbivore (broadleaf plants)         3		156.8	Herbivore (long grass)	403.88	2.6	12.12	0.08	131.88	0.8	3.96	0.03
560         Insectivore         298.98         0.5         8.97         0.02         206.44           560         Granivore (grain and seeds)         46.27         0.08         1.39         0.002         22.07           560         Frugivore (fuit)         92.54         0.2         2.78         0.005         44.13           560         Herbivore (short grass)         661.47         1.2         19.84         0.04         234.92           560         Herbivore (long grass)         403.88         0.7         12.12         0.02         131.88           560         Herbivore (broadleaf plants)         612.01         1.1         18.36         0.03         202.32           ized Mammal (1 kg)          159.75         1         4.79         0.03         202.32           ized Mammal (1 kg)         159.75         1         4.79         0.03         202.32           ized Mammal (1 kg)         159.75         1         4.79         0.03         110.31           156.8         Insectivore (grain and seeds)         24.72         0.2         0.74         0.005         11.79           156.8         Herbivore (broadleaf plants)         327.01         2.1         9.81         0.04		156.8	Herbivore (broadleaf plants)	612.01	3.9	18.36	0.1	202.32	1.3	6.07	0.04
560         Granivore (grain and seeds)         46.27         0.08         1.39         0.002         22.07           560         Frugivore (fruit)         92.54         0.2         2.78         0.005         44.13           560         Herbivore (short grass)         661.47         1.2         19.84         0.04         234.92           560         Herbivore (long grass)         403.88         0.7         12.12         0.02         131.88           560         Herbivore (broadleaf plants)         612.01         1.1         18.36         0.03         202.32           ized Mammal (1 kg)           156.8         Insectivore         159.75         1         4.79         0.03         202.32           156.8         Granivore (grain and seeds)         24.72         0.2         0.74         0.005         11.79           156.8         Herbivore (short grass)         353.45         2.3         10.6         0.07         125.52           156.8         Herbivore (broadleaf plants)         327.01         2.1         9.81         0.04         70.47           156.8         Herbivore (broadleaf plants)         327.01         2.1         9.81         0.06         108.1           156.0		560	Insectivore	298.98	0.5	8.97	0.02	206.44	0.4	6.19	
560         Frugivore (fruit)         92.54         0.2         2.78         0.005         44.13           560         Herbivore (short grass)         661.47         1.2         19.84         0.04         234.92           560         Herbivore (long grass)         403.88         0.7         12.12         0.02         131.88           560         Herbivore (broadleaf plants)         612.01         1.1         18.36         0.03         202.32           ized Mammal (1 kg)           156.8         Insectivore         159.75         1         4.79         0.03         202.32           156.8         Insectivore (grain and seeds)         24.72         0.2         0.74         0.005         11.79           156.8         Herbivore (short grass)         353.45         2.3         10.6         0.07         125.52           156.8         Herbivore (short grass)         327.01         2.1         6.47         0.04         70.47           156.8         Herbivore (short grass)         327.01         2.1         9.81         0.06         108.1           156.8         Herbivore (short grass)         327.01         2.1         9.81         0.04         70.47           156.8	Acute -	560	Granivore (grain and seeds)	46.27	0.08	1.39	0.002	22.07	0.04	0.66	0.001
560         Herbivore (short grass)         661.47         1.2         19.84         0.04         234.92           560         Herbivore (long grass)         403.88         0.7         12.12         0.02         131.88           560         Herbivore (broadleaf plants)         612.01         1.1         18.36         0.03         202.32           tzed Mammal (1 kg)           156.8         Insectivore         159.75         1         4.79         0.03         110.31           156.8         Granivore (grain and seeds)         24.72         0.2         0.74         0.005         11.79           156.8         Herbivore (short grass)         353.45         2.3         10.6         0.07         125.52           156.8         Herbivore (broadleaf plants)         327.01         2.1         9.81         0.04         70.47           156.8         Herbivore (broadleaf plants)         327.01         2.1         9.81         0.04         70.47           156.8         Herbivore (broadleaf plants)         327.01         2.1         9.81         0.06         108.1           560         Granivore (grain and seeds)         24.72         0.04         0.74         0.001         11.79	least	560	Frugivore (fruit)	92.54	0.2	2.78	0.005	44.13	0.08	1.32	0.002
560         Herbivore (long grass)         403.88         0.7         12.12         0.02         131.88           560         Herbivore (broadleaf plants)         612.01         1.1         18.36         0.03         202.32           ized Mammal (1 kg)         159.75         1         4.79         0.03         110.31           156.8         Insectivore (grain and seeds)         24.72         0.2         0.74         0.005         11.79           156.8         Frugivore (fruit)         49.45         0.3         1.48         0.01         23.58           156.8         Herbivore (short grass)         353.45         2.3         10.6         0.07         125.52           156.8         Herbivore (broadleaf plants)         327.01         2.1         9.81         0.06         108.1           156.8         Herbivore (broadleaf plants)         327.01         2.1         9.81         0.06         108.1           156.0         Insectivore         159.75         0.3         4.79         0.01         110.31           560         Frugivore (fruit)         49.45         0.09         1.48         0.003         23.58           560         Herbivore (short grass)         353.45         0.6	sensitive	560	Herbivore (short grass)	661.47	1.2	19.84	0.04	234.92	0.4	7.05	0.01
560         Herbivore (broadleaf plants)         612.01         1.1         18.36         0.03         202.32           ized Mammal (1 kg)         Image: Line of the plants         159.75         1         18.36         0.03         202.32           156.8         Insectivore         159.75         1         4.79         0.03         110.31           156.8         Frugivore (grain and seeds)         24.72         0.2         0.74         0.005         11.79           156.8         Herbivore (short grass)         353.45         2.3         10.6         0.07         125.52           156.8         Herbivore (long grass)         215.81         1.4         6.47         0.04         70.47           156.8         Herbivore (broadleaf plants)         327.01         2.1         9.81         0.06         108.1           156.8         Herbivore (broadleaf plants)         327.01         2.1         9.81         0.06         108.1           156.8         Herbivore (broadleaf plants)         327.01         2.1         9.81         0.06         108.1           156.8         Herbivore (grain and seeds)         24.72         0.04         0.74         0.001         110.31           156.0	endpoint	560	Herbivore (long grass)	403.88	0.7	12.12	0.02	131.88	0.2	3.96	0.01
lized Mammal (1 kg)           156.8         Insectivore         159.75         1         4.79         0.03         110.31           156.8         Granivore (grain and seeds)         24.72         0.2         0.74         0.005         11.79           156.8         Frugivore (fruit)         49.45         0.3         1.48         0.01         23.58           156.8         Herbivore (short grass)         353.45         2.3         10.6         0.07         125.52           156.8         Herbivore (long grass)         215.81         1.4         6.47         0.04         70.47           156.8         Herbivore (broadleaf plants)         327.01         2.1         9.81         0.06         108.1           156.8         Herbivore (broadleaf plants)         327.01         2.1         9.81         0.06         108.1           156.8         Herbivore (grain and seeds)         24.72         0.03         4.79         0.01         110.1           560         Frugivore (fruit)         49.45         0.09         1.48         0.003         23.58           560         Herbivore (short grass)         353.45         0.6         10.6         0.02         125.52           560		560	Herbivore (broadleaf plants)	612.01	1.1	18.36	0.03	202.32	0.4	6.07	0.01
156.8       Insectivore       159.75       1       4.79       0.03       110.31         156.8       Granivore (grain and seeds)       24.72       0.2       0.74       0.005       11.79         156.8       Frugivore (fruit)       49.45       0.3       1.48       0.01       23.58         156.8       Herbivore (short grass)       353.45       2.3       10.6       0.07       125.52         156.8       Herbivore (broadleaf plants)       327.01       2.1       9.81       0.04       70.47         156.8       Herbivore (broadleaf plants)       327.01       2.1       9.81       0.06       108.1         560       Insectivore (grain and seeds)       24.72       0.04       0.74       0.001       11.79         560       Frugivore (fruit)       49.45       0.09       1.48       0.003       23.58         560       Herbivore (short grass)       353.45       0.6       10.6       0.02       125.52         560       Herbivore (broadleaf plants)       327.01       0.6       9.81       0.01       70.47	Large-Siz	ed Mamma	al (1 kg)								
156.8       Granivore (grain and seeds)       24.72       0.2       0.74       0.005       11.79         156.8       Frugivore (fruit)       49.45       0.3       1.48       0.01       23.58         156.8       Herbivore (short grass)       353.45       2.3       10.6       0.07       125.52         156.8       Herbivore (long grass)       215.81       1.4       6.47       0.04       70.47         156.8       Herbivore (broadleaf plants)       327.01       2.1       9.81       0.06       108.1         560       Insectivore (grain and seeds)       24.72       0.04       0.74       0.001       110.31         560       Frugivore (fruit)       49.45       0.09       1.48       0.003       23.58         560       Herbivore (short grass)       353.45       0.6       10.6       0.02       125.52         560       Herbivore (broadleaf plants)       327.01       0.6       9.81       0.01       70.47	П	156.8		159.75	1	4.79	0.03	110.31	0.7	3.31	0.02
156.8       Frugivore (fruit)       49.45       0.3       1.48       0.01       23.58         156.8       Herbivore (short grass)       353.45       2.3       10.6       0.07       125.52         156.8       Herbivore (long grass)       215.81       1.4       6.47       0.04       70.47         156.8       Herbivore (broadleaf plants)       327.01       2.1       9.81       0.06       108.1         560       Insectivore (grain and seeds)       24.72       0.04       0.74       0.001       11.79         560       Frugivore (fruit)       49.45       0.09       1.48       0.003       23.58         560       Herbivore (short grass)       353.45       0.6       10.6       0.02       125.52         560       Herbivore (broadleaf plants)       327.01       0.6       9.81       0.01       70.47	Acute -	156.8	Granivore (grain and seeds)	24.72	0.2	0.74	0.005	11.79	0.08	0.35	0.002
156.8       Herbivore (short grass)       353.45       2.3       10.6       0.07       125.52         156.8       Herbivore (long grass)       215.81       1.4       6.47       0.04       70.47         156.8       Herbivore (broadleaf plants)       327.01       2.1       9.81       0.06       108.1         560       Insectivore (grain and seeds)       24.72       0.04       0.74       0.001       11.79         560       Frugivore (fruit)       49.45       0.09       1.48       0.003       23.58         560       Herbivore (short grass)       353.45       0.6       10.6       0.02       125.52         560       Herbivore (broadleaf plants)       327.01       0.6       9.81       0.02       108.1	most	156.8	Frugivore (fruit)	49.45	0.3	1.48	0.01	23.58	0.2	0.71	0.005
156.8       Herbivore (long grass)       215.81       1.4       6.47       0.04       70.47         156.8       Herbivore (broadleaf plants)       327.01       2.1       9.81       0.06       108.1         560       Insectivore       159.75       0.3       4.79       0.01       110.31         560       Granivore (grain and seeds)       24.72       0.04       0.74       0.001       11.79         560       Frugivore (fruit)       49.45       0.09       1.48       0.003       23.58         560       Herbivore (short grass)       353.45       0.6       10.6       0.02       125.52         560       Herbivore (broadleaf plants)       327.01       0.6       9.81       0.02       108.1	sensitive	156.8	Herbivore (short grass)	353.45	2.3	10.6	0.07	125.52	0.8	3.77	0.02
156.8       Herbivore (broadleaf plants)       327.01       2.1       9.81       0.06       108.1         560       Insectivore       159.75       0.3       4.79       0.01       110.31         560       Granivore (grain and seeds)       24.72       0.04       0.74       0.001       11.79         560       Frugivore (fruit)       49.45       0.09       1.48       0.003       23.58         560       Herbivore (short grass)       353.45       0.6       10.6       0.02       125.52         560       Herbivore (broadleaf plants)       327.01       0.6       9.81       0.02       108.1	endpoint	156.8	Herbivore (long grass)	215.81	1.4	6.47	0.04	70.47	0.4	2.11	0.01
560       Insectivore       159.75       0.3       4.79       0.01       110.31         560       Granivore (grain and seeds)       24.72       0.04       0.74       0.001       11.79         560       Frugivore (fruit)       49.45       0.09       1.48       0.003       23.58         560       Herbivore (short grass)       353.45       0.6       10.6       0.02       125.52         560       Herbivore (long grass)       215.81       0.4       6.47       0.01       70.47         560       Herbivore (broadleaf plants)       327.01       0.6       9.81       0.02       108.1		156.8	Herbivore (broadleaf plants)	327.01	2.1	9.81	0.06	108.1	0.7	3.24	0.02
560       Granivore (grain and seeds)       24.72       0.04       0.74       0.001       11.79         560       Frugivore (fruit)       49.45       0.09       1.48       0.003       23.58         560       Herbivore (short grass)       353.45       0.6       10.6       0.02       125.52         560       Herbivore (long grass)       215.81       0.4       6.47       0.01       70.47         560       Herbivore (broadleaf plants)       327.01       0.6       9.81       0.02       108.1	ī	560	Insectivore	159.75	0.3	4.79	0.01	110.31	0.2	3.31	0.01
560         Frugivore (fruit)         49.45         0.09         1.48         0.003         23.58           560         Herbivore (short grass)         353.45         0.6         10.6         0.02         125.52           560         Herbivore (long grass)         215.81         0.4         6.47         0.01         70.47           560         Herbivore (broadleaf plants)         327.01         0.6         9.81         0.02         108.1	Acute -	560	Granivore (grain and seeds)	24.72	0.04	0.74	0.001	11.79	0.02	0.35	0.001
560         Herbivore (short grass)         353.45         0.6         10.6         0.02         125.52           560         Herbivore (long grass)         215.81         0.4         6.47         0.01         70.47           560         Herbivore (broadleaf plants)         327.01         0.6         9.81         0.02         108.1	least	560	Frugivore (fruit)	49.45	0.09	1.48	0.003	23.58	0.04	0.71	0.001
560         Herbivore (long grass)         215.81         0.4         6.47         0.01         70.47           560         Herbivore (broadleaf plants)         327.01         0.6         9.81         0.02         108.1	sensitive	560	Herbivore (short grass)	353.45	0.6	10.6	0.02	125.52	0.2	3.77	0.01
Herbivore (broadleaf plants)   327.01   0.6   9.81   0.02   108.1	endpoint	560	Herbivore (long grass)	215.81	0.4	6.47	0.01	70.47	0.1	2.11	0.004
		560	Herbivore (broadleaf plants)	327.01	0.6	9.81	0.02	108.1	0.2	3.24	0.01

Table X.25 Further Characterization of Risks of Glyphosate Formulations to Wild Mammals – Single Application Rate

			Maxi	mum Nom	Maximum Nomogram Residues	dues	M	ean Nomog	Mean Nomogram Residues	es
	Toxicity (mg a.e./kg bw/d)	Food Guild (Food Item)	On-field EDE (mg a.e./kg bw)	RQ	Off-field (3% drift) EDE (mg a.e./kg hw)	RQ	On-field EDE (mg a.e./kg bw)	RQ	Off-field (3% drift) EDE (mg a.e./kg hw)	RQ
Small Ma	Small Mammal (0.015 kg)	15 kg)								
Acute –	35.7	Insectivore	202.25	5.7	6.07	0.2	139.65	3.9	4.19	0.1
sensitive	35.7	Granivore (grain and seeds)	31.3	0.9	0.94	0.03	14.93	0.4	0.45	0.01
endpoint	35.7	Frugivore (fruit)	62.6	1.7	1.88	0.05	29.86	0.8	0.9	0.03
Acute –	> 400.00	Insectivore	202.25	< 0.5	6.07	< 0.02	139.65	< 0.35	4.19	< 0.01
sensitive	> 400.00	Granivore (grain and seeds)	31.3	< 0.08	0.94	< 0.002	14.93	< 0.04	0.45	< 0.001
endpoint	> 400.00	Frugivore (fruit)	62.6	< 0.2	1.88	< 0.005	29.86	< 0.07	0.9	< 0.002
Medium-	Sized Man	Medium-Sized Mammal (0.035 kg)								
	35.7	Insectivore	177.29	5	5.32	0.1	122.42	3.4	3.67	0.1
Acute –	35.7	Granivore (grain and seeds)	27.44	0.8	0.82	0.02	13.09	0.4	0.39	0.01
most	35.7	Frugivore (fruit)	54.88	1.5	1.65	0.05	26.17	0.7	0.79	0.02
sensitive	35.7	Herbivore (short grass)	392.25	11	11.77	0.3	139.3	3.9	4.18	0.1
endpoint	35.7	Herbivore (long grass)	239.5	6.7	7.19	0.2	78.2	2.2	2.35	0.07
	35.7	Herbivore (broadleaf plants)	362.92	10.2	10.89	0.3	119.97	3.4	3.6	0.1
	> 400.00	Insectivore	177.29	< 0.4	5.32	< 0.01	122.42	< 0.3	3.67	< 0.01
Acute –	> 400.00	Granivore (grain and seeds)	27.44	< 0.07	0.82	< 0.002	13.09	< 0.03	0.39	< 0.001
least	> 400.00	Frugivore (fruit)	54.88	< 0.1	1.65	< 0.004	26.17	< 0.07	0.79	< 0.002
sensitive	> 400.00	Herbivore (short grass)	392.25	< 0.98	11.77	< 0.03	139.3	< 0.4	4.18	< 0.01
endpoint	> 400.00	Herbivore (long grass)	239.5	< 0.6	7.19	< 0.02	78.2	< 0.2	2.35	< 0.01
	> 400.00	Herbivore (broadleaf plants)	362.92	< 0.9	10.89	< 0.03	119.97	< 0.3	3.6	< 0.01

			Maxi	imum Nom	Maximum Nomogram Residues	dues	M	ean Nomog	Mean Nomogram Residues	es
	Toxicity (mg a.e./kg bw/d)	Food Guild (Food Item)	On-field EDE (mg a.e./kg bw)	RQ	Off-field (3% drift) EDE (mg a.e./kg bw)	RQ	On-field EDE (mg a.e./kg bw)	RQ	Off-field (3% drift) EDE (mg a.e./kg bw)	RQ
Large-Siz	Large-Sized Mammal (1 kg)	al (1 kg)								
	35.7	Insectivore	94.73	2.6	2.84	0.08	65.41	1.8	1.96	0.06
Acute –	35.7	Granivore (grain and seeds)	14.66	0.4	0.44	0.01	6.99	0.2	0.21	0.006
most	35.7	Frugivore (fruit)	29.32	0.8	0.88	0.02	13.98	0.4	0.42	0.01
sensitive	35.7	Herbivore (short grass)	209.59	5.9	6.29	0.2	74.44	2.1	2.23	0.06
endpoint	35.7	Herbivore (long grass)	127.97	3.6	3.84	0.1	41.79	1.2	1.25	0.04
	35.7	Herbivore (broadleaf plants)	193.92	5.4	5.82	0.2	64.11	1.8	1.92	0.05
	> 400.00	Insectivore	94.73	< 0.2	2.84	< 0.01	65.41	< 0.2	1.96	< 0.005
Acute –	> 400.00	Granivore (grain and seeds)	14.66	< 0.04	0.44	< 0.001	6.99	< 0.02	0.21	< 0.001
least	> 400.00	Frugivore (fruit)	29.32	< 0.07	0.88	< 0.002	13.98	< 0.03	0.42	< 0.001
sensitive	> 400.00	Herbivore (short grass)	209.59	< 0.5	6.29	< 0.02	74.44	< 0.2	2.23	< 0.01
endpoint	> 400.00	Herbivore (long grass)	127.97	< 0.3	3.84	< 0.01	41.79	< 0.1	1.25	< 0.003
	> 400.00	Herbivore (broadleaf plants)	193.92	< 0.5	5.82	< 0.01	64.11	< 0.2	1.92	< 0.005

FEDE = Estimated dietary exposure; is calculated using the following formula: (FIR/BW) × EEC, where: FIR: Food Ingestion Rate (Nagy, 1987). For mammals, the "all mammals" equation was used: FIR (g dry weight/day) = 0.235(BW in g) 0.822. BW: Generic Body Weight; EEC: Concentration of pesticide on food item based on Hoerger and Kenaga (1972) and Kenaga (1973) and modified according to Fletcher et al. (1994). At the screening level, relevant food items representing the most conservative EEC are used. Shaded cells and **bold values** indicate that the level of concern is exceeded (RQ > 1).

Table X.26 Risk Assessment (In-field and Off-field) and Risk Quotients for Terrestrial Vascular Plants (Seedling **Productions** Emergence and Vegetative Vigour) at the Maximum Rate of Application for Glyphosate in Different Crop

						Plants	Vascular										Organism
Vegetative vigour – formulations		without POEA	vigour – formulations	Vegetative								Seedling emergence					Exposure
$HC_5$ of SSD for $2 \times EC_{25}$ values: 0.069 kg a.e./ha			EC <sub>50</sub> value: 0.014 kg a.e./ha									EC <sub>50</sub> : 3.25 kg a.e./ha					Endpoint Value
Apple	Potato	Corn		Canola		Appro	Apple	Potato		Corn			Canola		Apple		Crop
In-field: 7.285 kg a.e./ha Off-field (ground application, 3% drift): 0.219 kg a.e./ha	In-field: 4.32 kg a.e./ha Off-field (ground application, 3% drift): 0.13 kg a.e./ha	In-field: 6.522 kg a.e./ha Off-field (ground application, 3% drift): 0.196 kg a.e./ha	Off-field (aerial application, 17% drift): 1.19 kg a.e./ha	Off-field (ground application, 3% drift): 0.21 kg a.e./ha	In-field: 6.99 kg a.e./ha	Off-field (ground application, 3% drift): 0.219 kg a.e./ha	In-field: 7.285 kg a.e./ha	Off-field (ground application, 3% drift): 0.13 kg a.e./ha	In-field: 4.32 kg a.e./ha	Off-field (ground application, 3% drift): 0.226 kg a.e./ha	In-field: 7.528 kg a.e./ha	Off-field (aerial application, 17% drift): 1.328 kg a.e./ha	Off-field (ground application, 3% drift): 0.234 kg a.e./ha	In-field: 7.812 kg a.e./ha	Off-field (ground application, 3% drift): 0.287 kg a.e./ha	In-field: 9.55 kg a.e./ha	EEC
3.2	308.6	14.0	85.0	15.0	499.3	15.6	520.4	0.04	1.3	0.07	2.3	0.4	0.07	2.4	0.09	2.9	RQ <sup>1</sup>

Organism Exposure Endpoint Value	Crop	EEC	RQ <sup>1</sup>
with POEA		In-field: 6.99 kg a.e./ha	101.3
	Canola	Off-field (ground application, 3% drift): 0.21 kg a.e./ha	3.0
		Off-field (aerial application, 17% drift): 1.19 kg	173
		a.e./ha	17.2
		In-field: 6.522 kg a.e./ha	94.5
	Corn	Off-field (ground application, 3% drift): 0.196 kg	2.8
		a.e./ha	1.0
		In-field: 4.32 kg a.e./ha	62.6
	Potato	Off-field (ground application, 3% drift): 0.13 kg	1 0
		a.e./ha	ţ

Shaded cells and **bold values** indicate that the level of concern is exceeded (RQ > 1).

Table X.27 Screening Level Risk Assessment of Glyphosate Technical, Glyphoate Formulations, the Transformation **Different Crop Productions** Product AMPA and the Formulant POEA to Aquatic Organisms Following Ground Boom Application in

Test Material	Exposure	Endpoint Value (mg a.e./L)	Crop	Application Rate/Interval	Depth (cm)	EEC (mg a.e./L)	RQ¹
<b>Freshwater Invertebrates</b>	ertebrates						
Technical	Acute	HC <sub>5</sub> : 16.9					0.09
grade active ingredient	Chronic	NOEC: 7.14	Apple	$4320 \text{ g a.e./ha} \times 2 + 3960 \text{ g a.e./ha}$			0.2
EUP Non-	Acute	HC <sub>5</sub> : 30.5	1	at 14 a		1.5	0.05
POEA	Chronic	½ EC <sub>50</sub> : 21.9					0.07
	Acute	HC <sub>5</sub> : 0.19	Apple	4320 g a.e./ha × 2 + 3960 g a.e./ha at 14 d	80		7.9
EUP With			Potato	4320 g a.e./ha		0.5	2.6
POEA	Chronic	NOEC: 0.27	Apple	4320 g a.e./ha × 2 + 3960 g a.e./ha at 14 d		1.5	5.6
			Potato	4320 g a.e./ha		0.5	1.9
POEA	Acute	HC <sub>5</sub> : 0.0041	Apple	1967 g a.e./ha × 2 + 1803 g a.e./ha		0.51	124

Exposure         Endpoint Value (mg a.e./L)         Crop         Application Rate/Interval         Depth (mg a.e./L)         EEC (mg a.e./L)         EEC (mg a.e./L)         Depth (mg a.e./L)         EEC (mg a.e./L)         Cmg/L         Moreon (mg a.e./L)         Depth (mg a.e./L)         EEC (mg a.e./L)         Cmg/L         Moreon (mg a.e./L)         Depth (mg a.e./L)         EEC (mg a.e./L)         Depth (mg a.e./L)         Cerm (mg a.e./L)         Depth (mg a.e./L)         Depth (mg a.e./L)         EEC (mg a.e./L)         Depth (mg a.e./L)         Cerm (mg a.e./L)         Depth (mg a.e./L)         Cerm (mg a.e./L)         Depth	0.9		2837 g a.e./ha × 2 + 2600 g a.e./ha at 14 d	Apple	1/10 LC <sub>50</sub> : 29.7	Acute	AMPA
Endpoint Value (mg a.e./L)         Crop         Application Rate/Interval (cm)         Depth (cm)           mg/L         Potato         1967 g a.e./ha × 2 + 1803 g a.e./ha at 14 d mg/L         1967 g a.e./ha × 2 + 1803 g a.e./ha at 14 d mg/L         1967 g a.e./ha × 2 + 1803 g a.e./ha at 14 d mg/L         1967 g a.e./ha × 2 + 2600 g a.e./ha at 14 d mg/L         1967 g a.e./ha × 2 + 2600 g a.e./ha at 14 d mg/L         1967 g a.e./ha × 2 + 3960 g a.e./ha at 14 d mg/L         1967 g a.e./ha × 2 + 3960 g a.e./ha at 14 d mg/L         115         115         115         115         115         115         115         115         115         115         115         115         115         115         115         114 d mg/L         115         11	ı : .		1967 g a.e./ha × 2 + 1803 g a.e./ha at 14 d		HC <sub>5</sub> : 0.26	Acute	POEA
Endpoint Value (mg a.e./L)         Crop         Application Rate/Interval         Depth (cm)           mg/L         Potato         1967 g a.e./ha 2 + 1803 g a.e./ha at 14 d (cm)         2 EC <sub>50</sub> : 0.85         Apple mg/L         1967 g a.e./ha 2 + 1803 g a.e./ha at 14 d (cm)         2 EC <sub>50</sub> : 0.85         Apple mg/L         1967 g a.e./ha 2 + 1803 g a.e./ha at 14 d (cm)         2 EC <sub>50</sub> : 2.04         Apple at 1967 g a.e./ha 2 + 1803 g a.e./ha at 14 d (cm)         2 EC <sub>50</sub> : 2.04         Apple at 1967 g a.e./ha 2 + 2600 g a.e./ha at 14 d (cm)         2 EC <sub>50</sub> : 2.04         Apple at 1967 g a.e./ha 2 + 2600 g a.e./ha at 14 d (cm)         2 EC <sub>50</sub> : 2.04         Apple at 1967 g a.e./ha 2 + 2600 g a.e./ha at 14 d (cm)         2 EC <sub>50</sub> : 2.04         2 EC <sub>50</sub> : 2 E <sub>6</sub> : 2 E <sub>7</sub> :	0.		4320 g a.e./ha	Apple Potato	NOEC: 0.36	Chronic	POEA
Endpoint Value (mg a.e./L)         Crop         Application Rate/Interval         Depth (cm)           mg/L         Potato         1967 g a.e./ha 214 d 21967 g a.e./ha 21803 g a.e./ha at 14 d 21967 g a.e./ha at 14 d 21967 g a.e./ha         1967 g a.e./ha 21803 g a.e./ha 214 d 21967 g a.e./ha 214 d 21967 g a.e./ha           l/2 EC50: 204 mg/L         Potato         1967 g a.e./ha × 2 + 2600 g a.e./ha 214 d 214 d 21960 g a.e./ha at 14 d 21960 g a.e./ha           NOEC: 1000 mg/L         Apple         4320 g a.e./ha × 2 + 3960 g a.e./ha at 14 d 214 d 215 d 216 d		80 —		Apple	HC <sub>5</sub> : 1.74	Acute	FIID With
Endpoint Value (mg a.e./L.)         Crop         Application Rate/Interval (cm)         Depth at 14 d (cm)           mg/L         Potato         1967 g a.e./ha × 2 + 1803 g a.e./ha at 14 d (cm)           ½ EC50: 0.85 mg/L         Apple Potato         1967 g a.e./ha × 2 + 1803 g a.e./ha at 14 d (cm)           NOEC: 1000 mg/L         Apple Potato         2837 g a.e./ha × 2 + 2600 g a.e./ha at 14 d at 14 d (cm)           NOEC: 1000 mg/L         Apple Apple at 14 d (cm)           NOEC: 29.6         Apple at 14 d (cm)           NOEC: 29.6         Apple at 14 d (cm)           V2 LC50: 1.15 potato         Apple at 14 d (at 14 d (cm))           V2 LC50: 1.15 potato         Apple at 14 d (at 14 d (cm))           NOEC: 8.6         Apple potato           HC5: 80.4         Apple at 14 d (at 14 d (cm))           NOEC: 25.7         Apple at 14 d (at 14 d (cm))           NOEC: 25.7         Apple at 14 d (at 14 d (cm))	<u> </u>		at 14 d	Apple	1/10 LC <sub>50</sub> : 12.2	Acute	EUP Non- POEA
Endpoint Value (mg a.e./L)         Crop         Application Rate/Interval (cm)         Depth (cm)           mg/L         Potato         1967 g a.e./ha × 2 + 1803 g a.e./ha at 14 d mg/L         2837 g a.e./ha × 2 + 2600 g a.e./ha at 14 d mg/L           NOEC: 1000         Apple         2837 g a.e./ha × 2 + 2600 g a.e./ha at 14 d at 14 d mg/L           NOEC: 29.6         Apple         4320 g a.e./ha × 2 + 3960 g a.e./ha at 14 d at			. 1320 c a a /ba × 2 ± 3060 c a a /ba	Apple	NOEC: 25.7	Chronic	grade active ingredient
Endpoint Value (mg a.e./L)         Crop         Application Rate/Interval (cm)         Depth (cm)           mg/L         Potato         1967 g a.e./ha × 2 + 1803 g a.e./ha at 14 d mg/L         2 EC50: 0.85         Apple Potato         1967 g a.e./ha × 2 + 1803 g a.e./ha at 14 d mg/L         2 EC50: 204 Apple at 1967 g a.e./ha × 2 + 2600 g a.e./ha at 14 d mg/L         NOEC: 1000 Apple at 14 d mg/L         2837 g a.e./ha × 2 + 3960 g a.e./ha at 14 d mg/L         2 320 g a.e./ha × 2 + 3960 g a.e./ha at 14 d mg/L         15 a				Apple	HC <sub>5</sub> : 80.4	Acute	Technical
Endpoint Value (mg a.e./L)         Crop         Application Rate/Interval (mg)         Depth (cm)           mg/L         90tato         1967 g a.e./ha × 2 + 1803 g a.e./ha at 14 d mg/L         1967 g a.e./ha × 2 + 1803 g a.e./ha at 14 d mg/L           V2 EC50: 204 mg/L         Potato         1967 g a.e./ha × 2 + 2600 g a.e./ha at 14 d mg/L           NOEC: 1000 mg/L         Apple         2837 g a.e./ha × 2 + 2600 g a.e./ha at 14 d at 14 d mg/L           NOEC: 29.6         Apple         4320 g a.e./ha × 2 + 3960 g a.e./ha at 14 d mg/L           V2 LC50: 1.15         Apple at 14 d mg/L         4320 g a.e./ha × 2 + 3960 g a.e./ha at 14 d mg/L           NOEC: 8.6         Apple at 14 d mg/L         4320 g a.e./ha × 2 + 3960 g a.e./ha at 14 d mg/L						h	Freshwater Fish
Endpoint Value (mg a.e./L)         Crop         Application Rate/Interval (mg a.e./L)         Depth (cm)           mg/L         mg/L         Potato         1967 g a.e./ha × 2 + 1803 g a.e./ha at 14 d and 1967 g a.e./ha         mg/L           ½ EC50: 204 mg/L         Apple potato         1967 g a.e./ha × 2 + 2600 g a.e./ha at 14 d and 1967 g a.e./ha at 14 d and 14 d         NOEC: 1000 at 14 d and 14 d and 14 d           NOEC: 29.6         Apple at 14 d and 15 and 14 d and 14 d and 15 and 14 d and 15 and 14 d and 15 and 16	× ×		4320 g a.e./ha × 2 + 3960 g a.e./ha at 14 d	Apple	NOEC: 8.6	Chronic	I OLA
Endpoint Value (mg a.e./L)         Crop         Application Rate/Interval (cm)         Depth (cm)           mg/L         potato         at 14 d (cm)         at 14 d (cm)           ½ EC <sub>50</sub> : 0.85 mg/L         Apple potato         1967 g a.e./ha × 2 + 1803 g a.e./ha at 14 d (cm)         at 14 d (cm)           ½ EC <sub>50</sub> : 2.04 mg/L         Potato         1967 g a.e./ha × 2 + 2600 g a.e./ha at 14 d (cm)         at 14 d (cm)           NOEC: 1000 mg/L         Apple at 14 d (cm)         4320 g a.e./ha × 2 + 3960 g a.e./ha at 14 d (cm)         15           NOEC: 29.6 l/2 LC <sub>50</sub> : 1.15         Apple at 14 d (cm)         15	8.		4320 g a.e./ha	Potato			POE A
Endpoint Value (mg a.e./L)         Crop         Application Rate/Interval (cm)         Depth (cm)           mg/L         Potato         1967 g a.e./ha × 2 + 1803 g a.e./ha at 14 d mg/L         1967 g a.e./ha × 2 + 1803 g a.e./ha at 14 d mg/L           V2 EC50: 204 mg/L         Potato         1967 g a.e./ha × 2 + 2600 g a.e./ha at 14 d at 14 d           NOEC: 1000 NOEC: 29.6         Apple         4320 g a.e./ha × 2 + 3960 g a.e./ha at 14 d at 14 d		15	4320 g a.e./ha × 2 + 3960 g a.e./ha at 14 d	Apple	½ LC <sub>50</sub> : 1.15	Acute	ET ID W.:41
Endpoint Value (mg a.e./L)         Crop         Application Rate/Interval (cm)         Depth (cm)           mg/L         Potato         1967 g a.e./ha × 2 + 1803 g a.e./ha at 14 d mg/L         1967 g a.e./ha × 2 + 1803 g a.e./ha at 14 d mg/L           V2 EC50: 204 mg/L         Potato         1967 g a.e./ha × 2 + 2600 g a.e./ha at 14 d at 14 d at 14 d           NOEC: 1000         Apple         2837 g a.e./ha × 2 + 2600 g a.e./ha at 14 d at 14 d	∞		מנ דד ט		NOEC: 29.6	Chronic	EUP Non- POEA
Endpoint Value (mg a.e./L)         Crop (mg a.e./L)         Application Rate/Interval (cm)         Depth (cm)           mg/L         Potato         1967 g a.e./ha × 2 + 1803 g a.e./ha         a.e./ha           "½ EC50: 0.85 mg/L         Apple Potato         1967 g a.e./ha × 2 + 1803 g a.e./ha at 14 d         at 14 d           "½ EC50: 204 mg/L         Potato         1967 g a.e./ha × 2 + 2600 g a.e./ha at 14 d         at 14 d			$4320 \text{ g a.e./ha} \times 2 + 3960 \text{ g a.e./ha}$	Apple	NOEC: 1000	Chronic	Technical grade active ingredient
Endpoint Value (mg a.e./L)         Crop         Application Rate/Interval (cm)         Depth (cm)           mg/L         Potato         1967 g a.e./ha × 2 + 1803 g a.e./ha at 14 d mg/L         1967 g a.e./ha × 2 + 1803 g a.e./ha at 14 d mg/L           1/2 EC50: 204 mg/L         Potato         1967 g a.e./ha × 2 + 2600 g a.e./ha at 14 d at 14 d at 14 d							Snails
Endpoint Value (mg a.e./L)         Crop         Application Rate/Interval (cm)         Depth (cm)           mg/L         Potato         1967 g a.e./ha         1967 g a.e./ha           ½ EC50: 0.85 mg/L         Apple at 14 d	1 .0		2837 g a.e./ha × 2 + 2600 g a.e./ha at 14 d	Apple	½ EC50: 204 mg/L	Acute	AMPA
Endpoint Value (mg a.e./L)    mg/L   Potato   1967 g a.e./ha   2 EC <sub>50</sub> : 0.85   Apple   1967 g a.e./ha   at 14 d   a	).2		1967 g a.e./ha	Potato	mg/L		
Endpoint Value (mg a.e./L)  mg/L  Potato  Application Rate/Interval (cm)  at 14 d  Potato  1967 g a.e./ha	).5			Apple	½ EC <sub>50</sub> : 0.85	Chronic	
Endpoint Value (mg a.e./L)  Crop Application Rate/Interval (cm)  at 14 d  Depth	).2		1967 g a.e./ha	Potato			
Endpoint Value (mg a.e./L) Crop Application Rate/Interval (cm)			at 14 d		mg/L		
	e/m		Application Rate/Interval	Crop	Endpoint Value (mg a.e./L)	Exposure	Test Material

						EEC	
Test Material	Exposure	(mg a.e./L)	Crop	Application Rate/Interval	(cm)	(mg a.e./L)	RQ <sup>1</sup>
Freshwater Algae	ae				1-	,	
Technical	Acute	HC <sub>5</sub> : 6.6		1320 c a a /ha × 2 ± 3060 c a a /ha			0.23
grade active ingredient	Chronic	HC <sub>5</sub> : 118	Apple	at 14 d		1.5	0.01
EUP Non-	Acute	½ EC <sub>50</sub> : 0.06	Apple	4320 g a.e./ha × 2 + 3960 g a.e./ha at 14 d		1.5	25
POEA			Potato	4320 g a.e./ha		0.5	8.3
	Acute	½ EC <sub>50</sub> : 4.6	Apple	4320 g a.e./ha × 2 + 3960 g a.e./ha at 14 d	80	1.5	0.32
POEA	Chronic	HC <sub>5</sub> : 0.42	Apple	4320 g a.e./ha × 2 + 3960 g a.e./ha at 14 d		1.5	3.6
		,	Potato	4320 g a.e./ha	1	0.5	1.2
POEA ALONE	Acute	½ EC50: 1.7	Apple	1967 g a.e./ha × 2 + 1803 g a.e./ha at 14 d		0.51	0.3
AMPA	Acute	½ EC <sub>50</sub> : 71.5	Apple	$2837~g~a.e./ha \times 2 + 2600~g~a.e./ha$ at 14 d		0.9	0.01
<b>Freshwater Plants</b>	nts						
Technical grade active ingredient	Acute	½ EC <sub>50</sub> : 10.6	Apple	4320 g a.e./ha × 2 + 3960 g a.e./ha at 14 d		1.5	0.14
EUP Non- POEA	Acute	½ EC <sub>50</sub> : 3.85	Apple	4320 g a.e./ha × 2 + 3960 g a.e./ha at 14 d	80	1.5	0.39
EUP With	Acute	HC <sub>5</sub> : 0.003	Apple	4320 g a.e./ha × 2 + 3960 g a.e./ha at 14 d		1.5	500
FUEA			Potato	4320 g a.e./ha		0.5	167
<b>Amphibians Lab Data</b>	b Data						
Technical	Acute	HC <sub>5</sub> : 15	Apple	4320 g a.e./ha × 2 + 3960 g a.e./ha at 14 d		8.2	0.55
grade active ingredient	Chronic	42-d NOEC: 1.8	Apple	4320 g a.e./ha × 2 + 3960 g a.e./ha at 14 d	15	8.2	4.6
			Potato	4320 g a.e./ha		2.9	1.6

< 0.02	0.9		2837 g a.e./ha × 2 + 2600 g a.e./ha at 14 d	Apple	½ EC50: > 48.5	Acute	AMPA
0.83	0.25		1967 g a.e./ha	Potato			
1.7	0.51		1967 g a.e./ha × 2 + 1803 g a.e./ha at 14 d	Apple	½ EC50: 0.3	Acute	POEA
05	0.5		4320 g a.e./ha	Potato			FOEA
150	1.5	80	4320 g a.e./ha × 2 + 3960 g a.e./ha at 14 d	Apple	HC <sub>5</sub> : 0.01	Acute	EUP With
0.13	1.5		4320 g a.e./ha × 2 + 3960 g a.e./ha at 14 d	Apple	½ EC50: 11.6	Acute	EUP Non- POEA
1.7	0.5		4320 g a.e./ha	Potato			ingredient
5	1.5		4320 g a.e./ha × 2 + 3960 g a.e./ha at 14 d	Apple	HC <sub>5</sub> : 0.3	Acute	Technical grade active
						Marine/Estuarine Invertebrates	Marine/Estuar
2.1	2.9		4320 g a.e./ha	Potato			
6.0	8.2	Į	4320 g a.e./ha × 2 + 3960 g a.e./ha at 14 d	Apple	$\mathrm{HC}_5:1.36$	Chronic	POEA
1.3	2.9	15	4320 g a.e./ha	Potato			<b>EUP With</b>
3.6	8.2		4320 g a.e./ha × 2 + 3960 g a.e./ha at 14 d	Apple	HC <sub>5</sub> : 2.29	Acute	
					a	<b>Amphibian Field Mesocosm Data</b>	Amphibian Fie
3.4	2.9		4320 g a.e./ha	Potato			
9.5	8.2		4320 g a.e./ha × 2 + 3960 g a.e./ha at 14 d	Apple	HC <sub>5</sub> : 0.86	Chronic	POEA
3.1	2.9		4320 g a.e./ha	Potato			<b>EUP With</b>
8.8	8.2		4320 g a.e./ha × 2 + 3960 g a.e./ha at 14 d	Apple	HC <sub>5</sub> : 0.93	Acute	
0.46	8.2		4320 g a.e./ha × 2 + 3960 g a.e./ha at 14 d	Apple	HC₅: 18	Acute	EUP Non- POEA
RQ <sup>1</sup>	EEC (mg a.e./L)	Depth (cm)	Application Rate/Interval	Crop	Endpoint Value (mg a.e./L)	Exposure	Test Material

Test Material	Exposure	Endpoint Value (mg a.e./L)	Crop	Application Rate/Interval	Depth (cm)	EEC (mg a.e./L)	$\mathbb{R}\mathbb{Q}^1$
Marine/Estuarine Fish	ne Fish						
Technical	Acute	HC <sub>5</sub> : 23	Apple	4320 g a.e./ha × 2 + 3960 g a.e./ha at 14 d		1.5	0.06
grade active ingredient	Chronic	NOEC: 0.1	Apple	4320 g a.e./ha × 2 + 3960 g a.e./ha at 14 d		1.5	15
			Potato	4320 g a.e./ha		0.5	5
EUP Non- POEA	Acute	1/10 LC <sub>50</sub> : 14	Apple	4320 g a.e./ha × 2 + 3960 g a.e./ha at 14 d	80	1.5	0.11
EUP With	Acute	HC <sub>5</sub> : 3.0	Apple	4320 g a.e./ha × 2 + 3960 g a.e./ha at 14 d		1.5	0.5
FUEA			Potato	4320 g a.e./ha		0.5	0.17
POEA	Acute	HC <sub>5</sub> : 2.1	Apple	1967 g a.e./ha × 2 + 1803 g a.e./ha at 14 d		0.51	0.24
			Potato	1967 g a.e./ha		0.25	0.12
Marine/Estuarine Algae	ne Algae						
Technical	Acute	½ EC <sub>50</sub> : 1.6	Apple	4320 g a.e./ha × 2 + 3960 g a.e./ha at 14 d		1.5	0.94
ingredient	Chronic	HC <sub>5</sub> : 28.4	Apple	4320 g a.e./ha × 2 + 3960 g a.e./ha at 14 d		1.5	0.05
E11D W::1	Acute	½ EC <sub>50</sub> : 1.7	Apple	4320 g a.e./ha × 2 + 3960 g a.e./ha at 14 d	80	1.5	0.88
POEA	Chronic	HC <sub>5</sub> : 0.33	Apple	4320 g a.e./ha × 2 + 3960 g a.e./ha at 14 d		1.5	4.4
			Potato	4320 g a.e./ha		0.5	2.9
POEA	Acute	½ EC <sub>50</sub> : 0.93	Apple	1967 g a.e./ha × 2 + 1803 g a.e./ha at 14 d		0.51	0.55
1C1-1-1 - 11		01 - 1 - 1 - 11 1 1 - 1 1 1 1 1 1 1 1.					

<sup>&</sup>lt;sup>1</sup>Shaded cells and **bold values** indicate that the level of concern is exceeded (RQ > 1).

# Refined Risk Assessment on Non-Target Aquatic Species

Table X.28 Further Risk Characterization of Glyphosate Technical, Glyphosate Formulations, Transformation Product **Applications in Different Crop Productions** AMPA and the Formulant POEA Exposed to Aquatic Organisms Following Drift from Ground Boom or Aerial

		Endpoint	1	Application Rate	EEC	5	LOC
I est Material	Exposure	(mg ae/L)	Ose Scenario	(g ae/ha)	(mg a.e/L)	ŔĈ	Exceeded
Freshwater Invertebrates							
	<b>A</b> 22.45	11C : 0 10	Aerial (canola)	4320 + 4320 + 902 at 10 d	0.2	1.1	Yes
ELIB Mith BOE V	Acute	пС5. 0.19	Ground (potato)	4320	0.02	0.11	No
ECI WITH I CEA	Chronic	NOEC :0 27	Aerial (canola)	4320 + 4320 + 902 at 10 d	0.2	0.74	No
	Сшошс	NOEC .0.27	Ground (potato)	4320	0.02	0.07	No
POEA	A crite	HC -: 0 0041	Aerial (canola)	1967 + 1967 + 411 at 10 d	0.066	16.1	Yes
I OUA	Acute	1105. 0.0071	Ground (potato)	1967	0.0075	1.8	Yes
Freshwater Snails							
V 3OB 4#!/XI BITS	A Gut	17.17.11.5	Aerial (canola)	4320 + 4320 + 902 at 10 d	1.06	0.92	No
EOF WITH FOEA	Acute	/2 LC50. 1.13	Ground (potato)	4320	0.09	0.08	No
Freshwater Fish							
ELIB Mith BOE V	Chronic	95 U. Jaon	Aerial (canola)	4320 + 4320 + 902 at 10 d	0.2	0.56	oN
EOI WILLI OLA	CITIOTIC	140100.0.30	Ground (potato)	4320	0.02	0.06	No
POEA	Acute	HC <sub>5</sub> : 0.26	Aerial (canola)	1967 + 1967 + 411 at 10 d	0.066	0.25	No
Amphibian Laboratory Data							
Technical grade active ingredient	Chronic	NOEC: 1 &	Aerial (canola)	4320 + 4320 + 902 at 10 d	1.06	0.59	No
1 centicat grave active triglections	Сшошс	NOEC: 1:0	Ground (potato)	4320	0.09	0.05	No
	A Gutta	нС : 0 02	Aerial (canola)	4320 + 4320 + 902 at 10 d	1.06	1.1	Yes
	Acute	1105. 0.33	Ground (potato)	4320	0.09	0.1	No
EUP With POEA	Chronic	HC : 0.86	Aerial (canola)	4320 + 4320 + 902 at 10 d	1.06	1.2	Yes
	Cinicinic	1103: 0:00	Ground (potato)	4320	0.09	0.1	No
Amphibian Field Mesocosm Data	a						
	A Curte	HC :- 2 29	Aerial (canola)	4320 + 4320 + 902 at 10 d	1.06	0.5	No
EUP With POEA	1 xeare	1103: 2:27	Ground (potato)	4320	0.09	0.04	No
	Chronic	HC: 136	Aerial (canola)	4320 + 4320 + 902 at 10 d	1.06	0.8	No
	Om om o	1100 · 1000	Ground (potato)	4320	0.09	0.07	No

Test Material	Exposure	Endpoint Value (mg ae/L)	Use Scenario	Application Rate (g ae/ha)	EEC (mg a.e/L)	RQ	LOC Exceeded
Freshwater Algae							
V 30d-uon di 13	Acute	90 0 ·05J3 %	Aerial (canola)	4320 + 4320 + 902 at 10 d	0.2	3.3	Yes
ECT INCHT OEZX	Yearc	/2 1000. 0.00	Ground (potato)	4320	0.02	0.33	No
ELIB Mith BOE V	Checaio	HC : 0.42	Aerial (canola)	4320 + 4320 + 902 at 10 d	0.2	0.48	No
EUP WIIII PUEA	Chronic	$HC_5: 0.42$	Ground (potato)	4320	0.02	0.05	No
Freshwater Plants							
V 30d 44!M dila	Acute	200 0∵JH	Aerial (canola)	4320 + 4320 + 902 at 10 d	0.2	67	Yes
	i xouto	1103.0.000	Ground (potato)	4320	0.02	6.7	Yes
Marine/Estuarine Invertebrates							
Tooksia original production	A Cut	нс . 0 з	Aerial (canola)	4320 + 4320 + 902 at 10 d	0.2	0.67	No
Technical grade active ingredient	Acute	$HC_5$ . $0.5$	Ground (potato)	4320	0.02	0.07	No
V 300 TEM OLIS	•	100.011	Aerial (canola)	4320 + 4320 + 902 at 10 d	0.2	20	Yes
EUF WIIII FOEA	Acute	HC5: 0.01	Ground (potato)	4320	0.02	2	Yes
POEA	A crite	1% EC 50: 0 3	Aerial (canola)	1967 + 1967 + 411 at 10 d	0.066	0.22	No
IOLA	Acdic	/2 EC50. 0.5	Ground (potato)	1967	0.008	0.03	No
Marine/Estuarine Fish							
Technical orade active inoredient	Chronic	NOEC: 0 1	Aerial (canola)	4320 + 4320 + 902 at 10 d	0.2	2	Yes
Francous Branco acces to m.Broaton.	Cim Cim C	10000	Ground (potato)	4320	0.02	0.2	No
Marine/Estuarine Algae							
V 3Od 44:/XX dila	Chronic	22 U JH	Aerial (canola)	4320 + 4320 + 902 at 10 d	0.2	0.6	No
EOI WITH I OEA	Сшошс	1105. 0.33	Ground (potato)	4320	0.02	0.12	No
Shaded cells and <b>bold values</b> indicate that the level of concern is exceeded ( $RQ > 1$ ).	dicate that the l	evel of concern	is exceeded (RQ > 1)	·			

Table X.29 Further Risk Characterization of Glyphosate Technical and Glyphosate Formulations Exposed to Aquatic Organisms Following Runoff in Different Crop Productions

Test Material	Exposure	Endpoint Value (mg ag/L)	Crop-Region (Use Rate g a.e./ha, Application Interval)	EEC (mg a.e./L)	RQ	LOC Exceeded
Freshwater Organisms						
Freshwater Invertebrates	S					
ETID WELL DOE'S	Acute	$HC_5$ : 0.19	מכנגן וחם הייים	0.096	0.51	No
EUP WITH POEA	Chronic	NOEC: 0.27	F0lal0 = FEI (4320)	0.078	0.29	No
Freshwater Snails						
EUP With POEA	Acute	½ EC <sub>50</sub> : 1.15	Potato – PEI (4320)	0.096	0.08	No
Freshwater Fish						
ELID With DOE V	Chronic	NOEC: 0.36	Potato – PEI (4320)	0.091	0.25	No
ECI WILLIOLA	СШОПІС	11010.0.00	Apple – BC $(2 \times 4320 + 3960, 14 d)$	0.003	0.01	No
Freshwater Amphibians	. 02					
	<b>Laboratory Data</b>					
	Acute	$HC_5$ : 0.93	Potato – PEI (4320)  Apple – BC (2 × 4320 +3960 14 d)	0.159	0.17	Z o
EUP With POEA	Chronic	HC : 0.86	Potato- PEI (4320)	0.102	0.12	No
	Сшошс	1105. 0.80	Apple – BC $(2 \times 4320 + 3960, 14 d)$	0.002	< 0.01	No
	Field Mesocosm Data	)ata				
	Chronic	$HC_5$ : 1.36	Potato – PEI (4320)	0.102	0.08	No
Freshwater Algae						
EUP Non-POEA	Acute	HC <sub>5</sub> : 0.06	Potato – PEI (4320)	0.096	1.6	Yes
	1 10000	3.000	Apple – BC $(2 \times 4320 + 3960, 14 d)$	0.003	0.05	No
EUP With POEA	Chronic	$HC_5$ : 0.42	Potato – PEI (4320)	0.078	0.19	No
Freshwater Plants						
EUP With POEA	Acute	HC <sub>5</sub> : 0.003	Potato – PEI (4320) Apple – BC (2 × 4320 +3960 14 d)	0.078	<b>26</b>	Yes
Marine/Estuarine Organisms	nisms					
Marine/Estuarine Invertebrates	tebrates					
ELID Mith DOEV	Acute	HC - 0.01	Potato – PEI (4320)	0.096	9.6	Yes
EOF WILLFOEA	Acute	1105. 0.01	Apple – BC $(2 \times 4320 + 3960, 14 d)$	0.003	0.3	No
Marine/Estuarine Fish						
Technical grade active	Chronic	NOEC: 0.1	Potato – PEI (4320)	0.078	0.78	No
шВтентен						

Test Material	Exposure	Endpoint Value (mg ag/L)	Crop-Region (Use Rate g a.e./ha, Application Interval)	EEC (mg a.e./L)	RQ	LOC Exceeded
Marine/estuarine algae						
EUP With POEA	Chronic	$HC_5$ : 0.33	Potato – PEI (4320)	0.078	0.23	No

Table X.30 Further Risk Characterization of Glyphosate Technical, Glyphosate Formulations, Transformation Product **Different Crop Productions** AMPA and the Formulant POEA Exposed to Aquatic Organisms Using Freshwater Monitoring Data in

Test Material	Exposure	Endpoint Value (mg ae/L)	EEC (mg a.e./L)	RQ	LOC Exceeded
Freshwater Invertebrate					
ETID With BOE A	Acute	$HC_5: 0.19$	0.041	0.22	No
ECI WILLI OEA	Chronic	NOEC: 0.27	0.041	0.15	No
Freshwater Snails					
EUP With POEA	Acute	½ EC <sub>50</sub> : 1.15	0.041	0.04	No
Freshwater Fish					
EUP With POEA	Chronic	NOEC: 0.36	0.041	0.11	No
Freshwater Amphibians					
ETID With DOEA	Acute	$HC_5$ : 0.93	0.041	0.04	No
EOF WITH FOEA	Chronic	$HC_5$ : 0.86	0.041	0.05	No
Freshwater Algae					
EUP Non-POEA	Acute	$HC_5: 0.06$	0.041	0.68	No
EUP With POEA	Chronic	$HC_5: 0.42$	0.041	0.1	No
Freshwater Plants					
EUP With POEA	Chronic	$HC_5$ : 0.003	0.041	14	Yes
Shaded calle and hold values	indicate that the lev	al of concern is exceeded (RC	Shaded cells and hold values indicate that the level of concern is exceeded (RO > 1). No monitoring data were available for marine/estimation environment	wailable for maring/estuaring a	nvironment

Shaded cells and **bold values** indicate that the level of concern is exceeded (R(Q > 1)). No monitoring data were available for marine/estuarine environment.

# Appendix XI Glyphosate Aquatic Ecoscenario and Drinking Water Assessment

# **Modelling Results**

# **Aquatic Ecoscenario Assessment: Level 1 Modelling**

For Level 1 aquatic ecoscenario assessment, estimated environmental concentrations (EECs) of glyphosate from runoff into a receiving water body were simulated using the PRZM/EXAMS models. The PRZM/EXAMS models simulate pesticide runoff from a treated field into an adjacent water body and the fate of a pesticide within that water body. For the Level 1 assessment, the water body consists of a 1 ha wetland with an average depth of 0.8 m and a drainage area of 10 ha. A seasonal water body was also used to assess the risk to amphibians, as a risk was identified at the screening level. This water body is essentially a scaled-down version of the permanent water body noted above, but having a water depth of 0.15 m. EECs for glyphosate in pore water were also generated in a water body with an average depth of 0.8 m.

A number of initial application dates between April and November were modelled. Table 2 lists the application information and the main environmental fate characteristics used in the simulations. The EECs are for the portion of the pesticide that enters the water body via runoff only; deposition from spray drift is not included. The models were run for 50 years for all scenarios. The major groundwater and surface water model inputs for level 1 assessment used the combined residues of glyphosate and its transformation product AMPA as the most conservative values in potential sources of drinking water. The major input parameters for the model are summarized in TableXI.1.

The EECs are calculated from the model output from each run as follows. For each year of the simulation, PRZM/EXAMS calculates peak (or daily maximum) and time-averaged concentrations. The time-averaged concentrations are calculated by averaging the daily concentrations over five time periods (96-hour, 21-day, 60-day, 90-day, and 1 year). The 90<sup>th</sup> percentiles over each averaging period are reported as the EECs for that period.

The largest EECs of all selected runs of a given use pattern/regional scenario are reported in Tables XI.3-5, Appendix XI.

Table XI.1 Major Groundwater and Surface Water Model Inputs for Level 1 Assessment of Glyphosate and AMPA (Combined Residues)

<b>Type of Input</b>	Parameter	Value
	Crop(s) to be treated	Apple, potato, wheat, canola, corn, soybean, turf and sod, and other crops
	Maximum allowable application rate per year (g a.i./ha)	12600 for apple 10445 for corn 9542 for canola, wheat and soybean 4320 for potato and other crops
Application	Maximum rate each application (g a.i./ha)	4320 for all crops
Information	Maximum number of applications per year	3 for apple, canola, wheat and soybean 4 for corn 1 for potato and other crops
	Minimum interval between applications (days)	14 for apple and corn 10 for canola, wheat and soybean
	Method of application	Aerial and ground for drinking water modelling ground for ecological modelling
	Hydrolysis half-life at pH 7 (days)	Stable for the combined residue 1627 for parent glyphosate
	Photolysis half-life in water (days)	216
	Adsorption $K_{\rm OC}$ (mL/g)	30 (20 <sup>th</sup> percentile of 11 K <sub>d</sub> values for "AMPA") for drinking water modelling 48.8 (20 <sup>th</sup> percentile of 10 K <sub>d</sub> values for "glyphosate") for ecological modelling
Environmental Fate Characteristics	Aerobic soil biotransformation half-life (days)	135.3 (90 <sup>th</sup> percentile confidence bound on mean of 4 half-life values adjusted to 25°C for the combined residue for drinking water modelling) 32.6 (90 <sup>th</sup> percentile confidence bound on mean of 7 half-life values adjusted to 25°C for glyphosate for ecological modelling)
	Aerobic aquatic biotransformation half-life (days)	637 (80 <sup>th</sup> percentile of 3 half-life values for the combined residue for drinking water modelling) 413.6 (80 <sup>th</sup> percentile of 3 half-life values for glyphosate for ecological modelling)
	Anaerobic aquatic biotransformation half-life (days)	617 (the only half-life value available for the combined residue for drinking water modelling) 273 (the only half-life value available for glyphosate for ecological modelling)

Table XI.2 Crops, Rates Modelled at Level 1 Ecoscenario Modelling

Region	Crop	Rate in kg a.e./ha; Application Interval in Days	Scenario
British Columbia	Apple	$12.6 (2 \times 4.32 + 3.96; 14)$	Apple – BC
Diffisii Columbia	Canola	$9.542 (2 \times 4.32 + 0.902; 10)$	Barley – AB
	Canola, wheat,	$9.542 (2 \times 4.32 + 0.902; 10)$	Wheat – MB
Prairie	soybean		
France	Canola, wheat,	$9.542 (2 \times 4.32 + 0.902; 10)$	Wheat – SK
	soybean		
Ontario	Apple	$12.6 (2 \times 4.32 + 3.96; 14)$	Apple – ON
Ontario	Corn	$10.445 (2 \times 4.32 + 2x0.903; 14)$	Corn – ON
Québec	Apple	$12.6 (2 \times 4.32 + 3.96; 14)$	Apple – QC

Table XI.3 Level 1 Aquatic Ecoscenario Modelling EECs (µg a.e./L) in Water Column for Glyphosate in a Water Body 0.8 m Deep, Excluding Spray Drift

			EEC (μ	g a.i./L)		
Crop – Region	Peak	96-	21-	60-Day	90-Day	Yearly
		Hour	Day			
Apple – British Columbia	3.4	2.8	1.9	1.4	1.4	1.0
Canola – British Columbia	38	33	24	23	23	19
Canola, wheat, soybean – Manitoba	66	58	41	34	34	27
Canola, wheat, soybean –	57	47	30	26	24	19
Saskatchewan						
Apple – Ontario	51	42	27	23	22	18
Corn – Ontario	67	56	37	34	34	29
Apple – Québec	38	32	21	20	19	13
Corn – Québec	50	44	37	34	34	30
Potato, soybean and others –	96	91	78	73	70	58
Prince Edward Island						
Maximum	96	91	78	73	70	58

Table XI.4 Level 1 Aquatic Ecoscenario Modelling EECs (µg a.e./L) in Water Column for Glyphosate in a Water Body 0.15 m Deep, Excluding Spray Drift

			EEC	(μg a.i./	L)	
Crop – Region	Peak	96-	21-	60-	90-	Yearly
		Hour	Day	Day	Day	
Apple – British Columbia	15	5.9	2.4	1.7	1.7	1.3
Canola – British Columbia	160	68	31	28	28	23
Canola, wheat, soybean – Manitoba	234	105	54	42	41	33
Canola, wheat, soybean –	192	87	39	32	30	23
Saskatchewan						
Apple – Ontario	216	86	35	28	26	22
Corn – Ontario	234	101	50	42	41	34
Apple – Québec	170	65	27	24	23	16
Corn – Québec	160	78	49	42	41	36
Potato, soybean and others –	255	159	102	89	85	70
Prince Edward Island						
Maximum	255	159	102	89	85	70

Table XI.5 Level 1 Aquatic Ecoscenario Modelling EECs (μg a.e./L) in Pore Water for Glyphosate in a Water Body 0.8 m Deep, Excluding Spray Drift

			EEC	(μg a.i./	L)	
Crop – Region	Peak	96- Hour	21- Day	60- Day	90- Day	Yearly
Apple – British Columbia	1.3	1.3	1.3	1.2	1.2	1.0
Canola – British Columbia	21	21	21	20	20	19
Canola, wheat, soybean – Manitoba	34	34	34	34	34	25
Canola, wheat, soybean -	22	22	22	22	22	19
Saskatchewan						
Apple – Ontario	21	21	21	21	21	18
Corn – Ontario	32	32	32	32	32	28
Apple – Québec	17	17	17	17	16	13
Corn – Québec	33	33	33	33	32	29
Potato, soybean and others –	67	67	67	66	65	57
Prince Edward Island						
Maximum	67	67	67	66	65	57

# Estimated Concentrations in Drinking Water Sources: Level 1 and Level 2 Modelling

A Level 1 drinking water assessment was conducted using conservative assumptions with respect to environmental fate, application rate and timing, and geographic scenario. The Level 1 EEC estimate is expected to allow for future use expansion into other crops at this application rate. Table 1 lists the application information and main environmental fate characteristics used in the simulations.

A number of initial application dates between March and November were modelled. The model was run for 50 years for all scenarios. The largest EECs of all selected runs are reported in Table XI.6 below.

Table XI.6 Level 1 Estimated Environmental Concentrations of the Combined Residue (Glyphosate and AMPA) in Potential Drinking Water

Compound	Groundwa (μg a			Surface W (µg a		
			Rese	rvoir	Dug	gout
	Daily <sup>1</sup>	Yearly <sup>2</sup>	Daily <sup>3</sup>	Yearly <sup>4</sup>	Daily <sup>3</sup>	Yearly <sup>4</sup>
Glyphosate and AMPA	0	0	299	136	1647	1538

- 1 90<sup>th</sup> percentile of daily average concentrations.
- 2 90<sup>th</sup> percentile of yearly average concentrations.
- 3 90<sup>th</sup> percentile of yearly peak concentrations.
- 4 90<sup>th</sup> percentile of yearly average concentrations.

A Level 2 drinking water assessment was conducted using conservative assumptions with respect to environmental fate, but using crop specific application rate and timing, and geographic scenario. The Level 2 EEC estimates are therefore not expected to allow for future use expansion into other crops.

A number of initial application dates between March and November were modelled. The model was run for 50 years for all scenarios. The largest EECs of all selected runs are reported in Table 7 that follows.

Table XI.7 Level 2 Estimated Environmental Concentrations of the Combined Residue (Glyphosate and AMPA) in Potential Drinking Water

Crop	Groundw (μg a				ater EEC .i./L)	
			Rese	rvoir	Dug	gout
	Daily <sup>1</sup>	Yearly <sup>2</sup>	Daily <sup>3</sup>	Yearly <sup>4</sup>	Daily <sup>3</sup>	Yearly <sup>4</sup>
Apple	NM <sup>5</sup>	NM <sup>5</sup>	150	105	NM <sup>5</sup>	NM <sup>5</sup>
Corn	NM <sup>5</sup>	NM <sup>5</sup>	131	71	NM <sup>5</sup>	NM <sup>5</sup>
Wheat, canola and soybean	NM <sup>5</sup>	NM <sup>5</sup>	267	197	843	780
Potato and other crops	NM <sup>5</sup>	NM <sup>5</sup>	68	44	NM <sup>5</sup>	NM <sup>5</sup>

- 1 90<sup>th</sup> percentile of daily average concentrations.
- 2 90<sup>th</sup> percentile of yearly average concentrations.
- 3 90<sup>th</sup> percentile of yearly peak concentrations.
- 4 90<sup>th</sup> percentile of yearly average concentrations.
- 5 NM not modelled.

# **Water Monitoring Data**

Glyphosate is registered for use in agriculture, forestry and some domestic uses across Canada. The major environmental transformation product of glyphosate is AMPA (aminomethyl phosphonic acid). Polyoxyethyleneamine (POEA) is used as a surfactant in some end-use products containing glyphosate. POEA has been found to be toxic to aquatic organisms.

A search for water monitoring data on glyphosate, AMPA and POEA was conducted. Canadian water monitoring data on glyphosate and AMPA were available from various relevant regions in several provinces across the country. No Canadian monitoring data were available for the surfactant POEA.

United States databases were also searched for monitoring of glyphosate, AMPA and POEA in water. Data on residues present in water samples taken in the United States are important to consider in the Canadian water assessment given the extensive monitoring programs that exist in the United States. Local weather patterns, runoff events, circumstantial hydrogeology as well as testing and reporting methods are probably more important influences on residue data than Northern versus Southern climate. Regarding climate, if temperatures are cooler, residues may break down more slowly. Alternatively, if temperatures are warmer, growing seasons may be longer and pesticide inputs may be more numerous and frequent.

In the United States, monitoring data were available from the US Geological Survey National Water Quality Assessment program (NAWQA) database, the US Environmental Protection Agency's Storage and Retrieval (STORET) data warehouse, the California Department of Pesticide Regulation database, and some published literature. Neither glyphosate nor AMPA were part of the analyte lists in the US Department of Agriculture Pesticide Data Program (USDA, PDP) and the US Geological Survey National Stream Quality Accounting Network (NASQAN) program. No monitoring data were available for the surfactant POEA in any of the US sources searched.

For the purposes of the drinking water assessment, information was extracted from the available sources, tabulated and sorted into categories as follows:

- 1. Residues in known drinking water sources (both surface and groundwater).
- 2. Residues in ambient water that may serve as a drinking water source (both surface and groundwater).
- 3. Residues in ambient water that are unlikely to serve as a drinking water source.

### **Discussions and Conclusions**

Overall, available data indicate that glyphosate and AMPA are monitored routinely in groundwater and surface waters in many use areas of Canada and the United States.

Glyphosate and AMPA are seldom detected in groundwater. This is expected as both compounds have high Kd and Koc values, and low groundwater ubiquity score (GUS) scores indicating that they bind tightly to soils and do not have a strong propensity to leach into groundwater.

Glyphosate and AMPA are often detected in surface water. This is expected near areas where glyphosate is used as it can easily reach water bodies through drift, runoff (likely sorbed to soil particles), and irrigation canal discharges. Glyphosate is readily soluble in water and is stable to hydrolysis at environmentally relevant pHs. Glyphosate is also not subject to photochemical degradation. The duration of glyphosate and AMPA exposure in water can vary based on several factors, including the amount of organic carbon present in the water body.

The predicted daily and yearly exposure values from the models represent high-end exposure estimates for drinking water that should be considered in the human health dietary risk assessment for acute and chronic exposures, respectively. The highest concentrations detected in surface water samples from sources that may be used as drinking water sources (29  $\mu$ g/L of glyphosate, 3.8  $\mu$ g/L of AMPA, or 32.8  $\mu$ g/L combined) can also be considered in the acute assessment. For the chronic assessment for human health, the yearly concentrations estimated via modelling represent reasonable high-end exposure estimates for drinking water and should be considered in the human health dietary risk assessment. Monitoring data indicate that glyphosate and AMPA are often detected in surface water but at relatively low levels.

For the aquatic risk assessment, the highest detection of glyphosate in surface water (40.8  $\mu$ g/L) is higher than the peak concentrations predicted by modelling in some scenarios run in water bodies 80 cm and 15 cm deep. As such, this monitoring value (40.8  $\mu$ g/L) should be considered along with the modelling numbers in the acute assessment for aquatic organisms (both 15 cm and 80 cm depths). The value of 3100  $\mu$ g/L from the prospective monitoring study could also be considered in the amphibian risk assessment, as a conservative short-term exposure estimate. For

longer term exposures, the concentrations estimated via modelling represent reasonable high-end exposure estimates for aquatic habitats. Monitoring data indicate that glyphosate and AMPA are frequently detected in surface water but not at levels that meet or exceed the most sensitive  $HC_5$  from species sensitivity distributions (Amphibians,  $HC_5$  of NOEC from chronic studies: 1800  $\mu g/L$ ).

# Appendix XII Proposed Label Amendments for Products Containing Glyphosate

The label amendments presented below do not include all label requirements for individual products, such as first aid statements, disposal statements, precautionary statements and supplementary protective equipment. Information on labels of currently registered products should not be removed unless it contradicts the following label statements.

# A) Label Amendments for Glyphosate Technical Products

The following label amendments are required on the Glyphosate Technical labels:

1) Add to the primary panel of the Technical product labels:

The signal words "DANGER – EYE IRRITANT", and accompanying glyphs.

- 2) Before **STORAGE section**, **Add** the title "**ENVIRONMENTAL HAZARDS**" and the following statement:
  - **TOXIC** to non-target terrestrial plants
  - **TOXIC** to aquatic organisms
- 3) Remove the following statement under the "DISPOSAL AND DECONTAMINATION"

"Canadian formulators of this technical should dispose of unwanted active and containers in accordance with municipal or provincial regulations. For information on disposal of unused, unwanted product, contact the manufacturer or the provincial regulatory agency. Contact the manufacturer and the provincial regulatory agency in the case of a spill, and for clean-up of spills."

and replace it with the following statement:

"Canadian manufacturers should dispose of unwanted active ingredients and containers in accordance with municipal or provincial regulations. For additional details and clean up of spills, contact the manufacturer or the provincial regulatory agency."

# B) For Commercial and Agricultural Class Products Containing Glyphosate

1) Add to DIRECTIONS FOR USE:

### **Restricted Entry Intervals**

"The restricted entry interval is 12 hours after application for all agricultural uses."

## 2) Add to Use Precautions

"Apply only when the potential for drift to areas of human habitation or areas of human activity such as houses, cottages, schools and recreational areas is minimal. Take into consideration wind speed, wind direction, temperature inversions, application equipment and sprayer settings."

# 3) Add the following to ENVIRONMENTAL HAZARDS:

- **TOXIC** to non-target terrestrial plants. Observe buffer zones specified under DIRECTIONS FOR USE.
- **TOXIC** to aquatic organisms. Observe buffer zones specified under DIRECTIONS FOR USE.
- To reduce runoff from treated areas into aquatic habitats, avoid application to areas with a moderate to steep slope, compacted soil or clay.
- Avoid application when heavy rain is forecast.
- Contamination of aquatic areas as a result of runoff may be reduced by including a vegetative strip between the treated area and the edge of the water body.

# 4) Add to DIRECTIONS FOR USE

The following statement is required for all agricultural and commercial pesticide products:

- As this product is not registered for the control of pests in aquatic systems,
   DO NOT use to control aquatic pests
- DO NOT contaminate irrigation or drinking water supplies or aquatic habitats by cleaning of equipment or disposal of wastes.

# 5) Add to **DIRECTIONS FOR USE**

For **field applications using conventional boom sprayers** (agricultural or commercial products), the following statements are required:

**Field sprayer application**: **DO NOT** apply during periods of dead calm. Avoid application of this product when winds are gusty. **DO NOT** apply with spray droplets smaller than the American Society of Agricultural Engineers (ASAE) medium classification. Boom height must be 60 cm or less above the crop or ground.

For **airblast applications** (agricultural or commercial products), the following statements are required:

**Airblast application**: **DO NOT** apply during periods of dead calm. Avoid application of this product when winds are gusty. **DO NOT** direct spray above plants to be treated. Turn off outward pointing nozzles at row ends and outer rows. **DO NOT** apply when wind speed is greater than 16 km/h at the application site as measured outside of the treatment area on the upwind side.

For **aerial applications** (agricultural or commercial products) the following statements are required:

**Aerial application**: **DO NOT** apply during periods of dead calm. Avoid application of this product when winds are gusty. **DO NOT** apply when wind speed is greater than 16 km/h at flying height at the site of application. **DO NOT** apply with spray droplets smaller than the American Society of Agricultural Engineers (ASAE S572.1) coarse classification. To reduce drift caused by turbulent wingtip vortices, the nozzle distribution along the spray boom length **MUST NOT** exceed 65% of the wing | or rotorspan.

### **Buffer Zones**

Use of the following spray methods or equipment **DO NOT** require a buffer zone: hand-held or backpack sprayer and spot treatment.

The buffer zones specified in Tables 1 and 2 that follow are required between the point of direct application and the closest downwind edge of sensitive estuarine/marine habitats.

Table 1 Buffer Zones for the Protection of Aquatic Organisms and Terrestrial Plants from Spray Drift of Glyphosate Products Formulated with POEA

			Buffer Zones	(Metres) Requ	Buffer Zones (Metres) Required for the Protection of	otection of
Method of Application	Crop	Freshwat D	Freshwater Habitat of Depths	Estuarine/Marine Habitats of Depths	e/Marine of Depths	Terrestrial Habitat
		Less than 1 m	Greater than 1 m	Less than 1 m	Greater than 1 m	
Field Sprayer	Forest and Woodlands (for sites greater than 500 ha) and Woodland Management (for sites less than 500 ha): Conifer release for Douglas fir, fir, hemlock, pine, spruce.					
	Woodland management: Deciduous release (ground only) for (partial list) ash, walnut, linden or basswood, cherry, oak, elm, poplar.					
	Site preparation (ground only, including sites greater than 500 ha).					
	Forest roadside (ground only).  Ground Forest tree planting purseries (ground					
	ошу).					
	Established deciduous plantings of ash, caragana, cherry, elm, lilac, maple, mountain ash, poplar, Russian olive, and willow.	1	0	0	0	NR
	Prior to or in established conifer plantings of fir, juniper, pine, spruce, and yew.					
	Shelterbelts.					
	Nursery stock.					
	Woody ornamentals including forest tree nursery and Christmas tree plantations.					
	Deciduous (ash, caragana, cherry, elm, lilac, maple, mountain ash, poplar, Russian olive, willow) and coniferous (fir, juniper, pine, spruce and yew).					
	Forest (Short rotation intensive culture (SRIC) poplar).					

Canola (glyphosate tolerant) Corn (glyphosate tolerant) Forage grasses and legume including seed production Corn Sugar beet Strawberry, Lowbush blueberry, Walnut, Soybean (Glyphosate tolerant, Or Roundup Ready soybean varieties, or Roundup Ready 2 Yield soybean varieties), Turf grass (Prior to establishment or renovation) Wheat Barley Oats Soybean Corn — Sweet (Roundup Ready 2 Technology), Canola Peas Dry beans Flax (including low linoleic acid varieties) Lentils, Chickpea, Lupin (dried), Mustard (yellow/white, brown, oriental) Pearl millet Sorghum (grain) (not for use as a forage crop)	Highbush blueberry	Pasture Summer fallow Sugar beets (Roundup Ready only)	Filberts or Hazelnut, Cranberry	Ginseng – Established gardens	Rye, Ginseng – New gardens
5	4	3		2	1
w	2	1		1	1
-	1	1		1	1
_	1	<u> </u>		0	0
4	3	2		1	1

		Airblast or Mistblowers	
Pasture	Forest and Woodlands, Site preparation for sites > 500 ha	Forest, Woodlands and woodland management, Conifer release for Douglas fir, fir, hemlock, pine, spruce Deciduous release (ground only) for (partial list) ash, walnut, linden or basswood, cherry, oak, elm, poplar Ground for sites > 500 ha (forest use) Woodland management Site preparation (Ground only) Forest roadside (Ground only) Forest tree planting, nurseries (ground only) Established deciduous plantings of ash, caragana cherry, elm, lilac, maple, mountain ash, poplar, Russian olive and willow. Prior to or in established conifer plantings of fir, juniper, pine, spruce and yew.	Apple Apricot Cherry (sweet/sour) Peaches Pears Plums Grapes, Filberts or Hazelnut (pre-seeding)  Non-cropland and industrial uses: Industrial and rights of way areas*: railroad, pipelines, highway, telephone and power rights-of-way; petroleum tank farms, pumping installations, roadsides, storage areas; lumberyards; fence rows, and industrial plant sites.  Recreational and public areas such as parking areas, school yards, parks, golf courses, other public areas, aiports and similar industrial or non-crop areas.
40	4	ъ	10
30	0	0	4
5	0	0	1
2	0	0	1
35	NR	NR	5

				Aerial		
Woodland management	ha): Conifer release – Aerial strip thinning of conifers	Forest and Woodlands (for sites > 500	Lupin (dried) Fava bean (dried) Mustard (yellow/white, brown, oriental) Pearl millet Sorghum (grain) (not for use as a forage crop) Sugar beet	Rye Corn Corn – Sweet (Roundup Ready 2 Technology)	Turf grass (prior	Non-crop land at Industrial and ri pipelines, highw of-way; petroleu installations, roa lumberyards; fen Recreational and areas, school yar public areas, airr non-crop areas.
Fixed wing	Rotary wing	Fixed wing	Rotary wing	Fixed wing	Turf grass (prior to establishment or renovation)	Non-crop land and industrial uses: Industrial and rights of way areas*: railroad, pipelines, highway, telephone and power rights-of-way; petroleum tank farms, pumping installations, roadsides, storage areas; lumberyards; fence rows, industrial plant sites Recreational and public areas such as parking areas, school yards, parks, golf courses, other public areas, airports and similar industrial or non-crop areas.
25	20	30	15	15	45	45
0	0	0	10	10	35	35
0	0	0	0	0	10	01
0	0	0	0	0	4	3
NR	NR	NR	40	40	40	40

Soybean (Glyphosate	(glyphosate tolerant)	Canola	fallow	Summer	and legume including seed production	Forage grasses	Wheat Barley Oats Soybean Canola Peas Dry beans Flax (including low linoleic acid varieties) Lentils	Sugar beets (Roundup Ready only)	(for sites < 500 ha): Site preparation	Woodland	(for sites > 500 ha): Site preparation	Forest and Woodlands	(for sites < 500 ha): Conifer release for Douglas fir, fir, hemlock, pine, spruce
Fixed wing	Rotary wing	Fixed wing	Rotary wing	Fixed wing	Rotary wing	Fixed wing	Rotary wing	Fixed wing	Rotary wing	Fixed wing	Rotary wing	Fixed wing	Rotary wing
70	45	60	35	55	30	45	30	40	35	50	40	60	15
20	15	20	15	15	15	15	15	15	0	0	0	0	0
0	0	0	0	0	0	0	0	0	0	0	0	0	0
0	0	0	0	0	0	0	0	0	0	0	0	0	0
70	55	65	60	75	55	65	50	60	NR	NR	NR	NR	NR

of-way petrole farms, pumpin installa roadsic storage lumber fence r industr sites. Recrea and pu areas-i parking school parks, course public airport similar industr non-cr	No anc use anc way rail pip higg tele	Pas	(gt)	tolera Rounn Ready variet Rounn Ready soybe variet
of-way; petroleum tank farms, pumping installations, roadsides, storage areas; lumberyards; fence rows, industrial plant sites. Recreational and public areas- such as parking areas, school yards, parks, golf courses, other public areas, airports and similar industrial or non-crop areas	Non-cropland and industrial uses: Industrial and rights of way areas*: railroad, pipelines, highway, telephone and power rights-	Pasture	(glyphosate tolerant)	tolerant, or Roundup Ready soybean varieties, or Roundup Ready 2 Yield soybean varieties)
Rotary wing	Fixed wing	Fixed wing Rotary wing	Rotary wing	Rotary wing
150	350	60	45	45
80	200	40 25	15	15
20	30	0 0	0	0
4	15	0	0	0
150	300	125 85	65	98

utility easements, roads, and training grounds and firing ranges on military bases.

NR = Buffer zones for the protection of terrestrial habitats are not required for forestry uses. \* Buffer zones for the protection of terrestrial habitats are not required for use on rights-of-way including railroad ballast, rail and hydro rights-of-way,

Table 2. Buffer Zones for the Protection of Aquatic Organisms and Terrestrial Plants from Spray Drift of Glyphosate **Products without POEA** 

		Buffer Zones (Metres) Required	Required for the Protection of	
Method of	Crop	Freshwater	Freshwater Habitat of Depths	Terrestrial Habitat
Application		Less than 1 m	Greater than 1 m	
Field Sprayer	Ginseng – New garden	1	0	П
	Sugar beets (Roundup ready only)	1	1	
	Ginseng - Established garden			
	Filberts or Hazelnut – Established			
	Wheat, barley, oats	1	1	4
	Soybean			
	Corn-Sweet (Roundup-Ready 2 Technology)			
	Canola,			
	Canola (glyphosate tolerant)			
	Peas			
	Dry beans			
	Flax (including low linoleic acid varieties)			
	Lentils			
	Chickpea			
	Lupin (dried)			
	Fava bean (dried)			
	Mustard (yellow/white, brown, oriental)			
	Pearl millet			
	Sorghum (grain) (not for use as a forage crop)			
	Asparagus			

Method of Application  Application  Highbush blueberry  Cramberry  Pasture, Summer fallow  Apple  Apricot, Cherry (Sweet/Sour)  Peaches  Pears  Plums  Grapes  Filberts or Hazelnut – pre-seeding Soybean (Glyphosate tolerant, or Roundup-Ready soybean varieties, or Roundup-Ready 2 Yield soybean  Turf grass (Prior to establishment or renovation)  Corn (glyphosate tolerant)  Forage grasses and legumes including seed production  Corn  Sugar beet  Strawberry  Lowbush blueberry  Walnut  Non-cropland and industrial uses: Industrial and rights of way areas*; railroad, pipelines, highway, telephone and power rights-of-way, pertoleum tank farms, pumping installations, roadsides, storage areas; lumberyards; fence rows, industrial plant sites.  Recreational and public areas - such as parking areas, schol vards parks of courses other rubblic areas  schol vards parks of courses other rubblic areas	Buffer Zones (Metres) Required for the Protection of	of .
Highbush blueberry Cranberry Cranberry Cranberry Pasture, Summer fallow  Apple Apricot, Cherry (Sweet/Sour) Peaches Pears Plums Grapes Filberts or Hazelnut – pre-seeding Soybean (Glyphosate tolerant, or Roundup-Ready soybean varieties) Turf grass (Prior to establishment or renovation) Corn (glyphosate tolerant) Forage grasses and legumes including seed production Corn Sugar beet Strawberry Lowbush blueberry Walnut Non-cropland and industrial uses: Industrial and rights of way areas*: railroad, pipelines, highway, telephone and power rights-of-way; petroleum tank farms, pumping installations, roadsides, storage areas; lumberyards; fence rows, industrial plant sites.  Recreational and public areas- such as parking areas, school vards parks golf courses other public areas.	Freshwater Habitat of Depths	Terrestrial Habitat
Highbush blueberry Cranberry Cranberry Pasture, Summer fallow  Apple Apricot, Cherry (Sweet/Sour) Peaches Pears Plums Grapes Filberts or Hazelnut – pre-seeding Soybean (Glyphosate tolerant, or Roundup-Ready soybean varieties, or Roundup-Ready 2 Yield soybean varieties) Turf grass (Prior to establishment or renovation) Corn (glyphosate tolerant) Forage grasses and legumes including seed production Com Sugar beet Strawberry Lowbush blueberry Walnut Non-cropland and industrial uses; Industrial and rights of way areas*: railroad, pipelines, highway, telephone and power rights-of-way, petroleum tank farms, pumping installations, roadsides, storage areas, lumberyards; fence rows, industrial plant sites. Recreational and public areas-such as parking areas, school vards parks soff courses other public areas.	Less than 1 m Greater than 1 m	
Cranberry  Pasture, Summer fallow  Apple  Apricot, Cherry (Sweet/Sour)  Peaches  Pears  Plums  Grapes  Filberts or Hazelnut – pre-seeding  Soybean (Glyphosate tolerant, or Roundup-Ready soybean varieties, or Roundup-Ready 2 Yield soybean varieties)  Turf grass (Prior to establishment or renovation)  Corn (glyphosate tolerant)  Forage grasses and legumes including seed production  Corn  Sugar beet  Strawberry  Lowbush blueberry  Walnut  Non-cropland and industrial uses: Industrial and rights of way areas*: railroad, pipelines, highway, telephone and power rights-of-way; petroleum tank farms, pumping installations, roadsides, storage areas; lumberyards; fence rows, industrial plant sites.  Recreational and public areas- such as parking areas, school vards narks off courses other nublic areas		
Apple 1 Apricot, Cherry (Sweet/Sour) Peaches Pears Plums Grapes Filberts or Hazelnut – pre-seeding Soybean (Glyphosate tolerant, or Roundup-Ready soybean varieties) Turf grass (Prior to establishment or renovation) Corn (glyphosate tolerant) Forage grasses and legumes including seed production Corn Sugar beet Strawberry Lowbush blueberry Walnut Non-cropland and industrial uses: Industrial and rights of way areas*: railroad, pipelines, highway, telephone and power rights-of-way; petroleum tank farms, pumping installations, roadsides, storage areas; lumberyards; fence rows, industrial plant sites. Recreational and public areas such as parking areas, school vards narks only courses other nublic areas		
Apple 1 Apricot, Cherry (Sweet/Sour) Peaches Pears Plums Grapes Filberts or Hazelnut – pre-seeding Soybean (Glyphosate tolerant, or Roundup-Ready soybean varieties, or Roundup-Ready 2 Yield soybean varieties) Turf grass (Prior to establishment or renovation) Corn (glyphosate tolerant) Forage grasses and legumes including seed production Corn Sugar beet Strawberry Lowbush blueberry Walnut Non-cropland and industrial uses: Industrial and rights of way areas*: railroad, pipelines, highway, telephone and power rights-of-way; petroleum tank farms, pumping installations, roadsides, storage areas; lumberyards; fence rows, industrial plant sites. Recreational and public areas such as parking areas, school vards narks onlif courses other nublic areas		
Apricot, Cherry (Sweet/Sour)  Peaches  Pears  Plums  Grapes  Filberts or Hazelnut – pre-seeding  Soybean (Glyphosate tolerant, or Roundup-Ready soybean varieties, or Roundup-Ready 2 Yield soybean varieties)  Turf grass (Prior to establishment or renovation)  Corn (glyphosate tolerant)  Forage grasses and legumes including seed production  Corn  Sugar beet  Strawberry  Lowbush blueberry  Walnut  Non-cropland and industrial uses: Industrial and rights of way areas*: railroad, pipelines, highway, telephone and power rights-of-way; petroleum tank farms, pumping installations, roadsides, storage areas; lumberyards; fence rows, industrial plant sites.  Recreational and public areas- such as parking areas, school variet marks solf courses other mublic areas	1 1	5
Peaches Pears Plums Grapes Filberts or Hazelnut – pre-seeding Soybean (Glyphosate tolerant, or Roundup-Ready soybean varieties, or Roundup-Ready 2 Yield soybean varieties) Turf grass (Prior to establishment or renovation) Corn (glyphosate tolerant) Forage grasses and legumes including seed production Corn Sugar beet Strawberry Lowbush blueberry Walnut Non-cropland and industrial uses: Industrial and rights of way areas*: railroad, pipelines, highway, telephone and power rights-of-way, petroleum tank farms, pumping installations, roadsides, storage areas; lumberyards; fence rows, industrial plant sites. Recreational and public areas- such as parking areas, school vards parks off courses other public areas		
Pears  Plums  Grapes  Filberts or Hazelnut – pre-seeding  Soybean (Glyphosate tolerant, or Roundup-Ready soybean varieties, or Roundup-Ready 2 Yield soybean varieties)  Turf grass (Prior to establishment or renovation)  Corn (glyphosate tolerant)  Forage grasses and legumes including seed production  Corn  Sugar beet  Strawberry  Lowbush blueberry  Walnut  Non-cropland and industrial uses: Industrial and rights of way areas*: railroad, pipelines, highway, telephone and power rights-of-way, petroleum tank farms, pumping installations, roadsides, storage areas; lumberyards; fence rows, industrial plant sites.  Recreational and public areas- such as parking areas, school vards parks of courses other public areas		
Grapes Grapes Filberts or Hazelnut – pre-seeding Soybean (Glyphosate tolerant, or Roundup-Ready soybean varieties, or Roundup-Ready 2 Yield soybean varieties) Turf grass (Prior to establishment or renovation) Corn (glyphosate tolerant) Forage grasses and legumes including seed production Corn Sugar beet Strawberry Lowbush blueberry Walnut Non-cropland and industrial uses: Industrial and rights of way areas*: railroad, pipelines, highway, telephone and power rights-of-way; petroleum tank farms, pumping installations, roadsides, storage areas; lumberyards; fence rows, industrial plant sites. Recreational and public areas- such as parking areas, school vards parks off courses offer nublic areas.		
Grapes  Filberts or Hazelnut – pre-seeding  Soybean (Glyphosate tolerant, or Roundup-Ready soybean varieties, or Roundup-Ready 2 Yield soybean varieties)  Turf grass (Prior to establishment or renovation)  Corn (glyphosate tolerant)  Forage grasses and legumes including seed production  Corn  Sugar beet  Strawberry  Lowbush blueberry  Walnut  Non-cropland and industrial uses: Industrial and rights of way areas*: railroad, pipelines, highway, telephone and power rights-of-way; petroleum tank farms, pumping installations, roadsides, storage areas; lumberyards; fence rows, industrial plant sites.  Recreational and public areas- such as parking areas, school vards parks golf courses other nublic areas		
Filberts or Hazelnut – pre-seeding  Soybean (Glyphosate tolerant, or Roundup-Ready soybean varieties, or Roundup-Ready 2 Yield soybean varieties)  Turf grass (Prior to establishment or renovation)  Corn (glyphosate tolerant)  Forage grasses and legumes including seed production  Corn  Sugar beet  Strawberry  Lowbush blueberry  Walnut  Non-cropland and industrial uses: Industrial and rights of way areas*: railroad, pipelines, highway, telephone and power rights-of-way; petroleum tank farms, pumping installations, roadsides, storage areas; lumberyards; fence rows, industrial plant sites.  Recreational and public areas- such as parking areas, school vards parks golf courses other public areas.		
Soybean (Glyphosate tolerant, or Roundup-Ready soybean varieties, or Roundup-Ready 2 Yield soybean varieties)  Turf grass (Prior to establishment or renovation)  Corn (glyphosate tolerant)  Forage grasses and legumes including seed production  Corn  Sugar beet  Strawberry  Lowbush blueberry  Walnut  Non-cropland and industrial uses: Industrial and rights of way areas*: railroad, pipelines, highway, telephone and power rights-of-way; petroleum tank farms, pumping installations, roadsides, storage areas; lumberyards; fence rows, industrial plant sites.  Recreational and public areas- such as parking areas, school vards parks golf courses other public areas.		
Turf grass (Prior to establishment or renovation)  Corn (glyphosate tolerant)  Forage grasses and legumes including seed production  Corn  Sugar beet  Strawberry  Lowbush blueberry  Walnut  Non-cropland and industrial uses: Industrial and rights of way areas*: railroad, pipelines, highway, telephone and power rights-of-way; petroleum tank farms, pumping installations, roadsides, storage areas; lumberyards; fence rows, industrial plant sites.  Recreational and public areas- such as parking areas, school vards marks only courses other mublic areas.		
Corn (glyphosate tolerant)  Forage grasses and legumes including seed production  Corn  Sugar beet  Strawberry  Lowbush blueberry  Walnut  Non-cropland and industrial uses: Industrial and rights of way areas*: railroad, pipelines, highway, telephone and power rights-of-way; petroleum tank farms, pumping installations, roadsides, storage areas; lumberyards; fence rows, industrial plant sites.  Recreational and public areas- such as parking areas, school vards parks soft courses other nublic areas.		
Forage grasses and legumes including seed production  Corn  Sugar beet  Strawberry  Lowbush blueberry  Walnut  Non-cropland and industrial uses: Industrial and rights of way areas*: railroad, pipelines, highway, telephone and power rights-of-way; petroleum tank farms, pumping installations, roadsides, storage areas; lumberyards; fence rows, industrial plant sites.  Recreational and public areas- such as parking areas, school vards parks off courses other public areas.		
Sugar beet  Strawberry  Lowbush blueberry  Walnut  Non-cropland and industrial uses: Industrial and rights of way areas*: railroad, pipelines, highway, telephone and power rights-of-way, petroleum tank farms, pumping installations, roadsides, storage areas; lumberyards; fence rows, industrial plant sites.  Recreational and public areas- such as parking areas, school vards parks off courses other public areas.		
Sugar beet  Strawberry  Lowbush blueberry  Walnut  Non-cropland and industrial uses: Industrial and rights of way areas*: railroad, pipelines, highway, telephone and power rights-of-way; petroleum tank farms, pumping installations, roadsides, storage areas; lumberyards; fence rows, industrial plant sites.  Recreational and public areas- such as parking areas, school vards parks soff courses other public areas.		
Strawberry  Lowbush blueberry  Walnut  Non-cropland and industrial uses: Industrial and rights of way areas*: railroad, pipelines, highway, telephone and power rights-of-way; petroleum tank farms, pumping installations, roadsides, storage areas; lumberyards; fence rows, industrial plant sites.  Recreational and public areas- such as parking areas, school vards parks off courses other public areas.		
Walnut  Non-cropland and industrial uses: Industrial and rights of way areas*: railroad, pipelines, highway, telephone and power rights-of-way; petroleum tank farms, pumping installations, roadsides, storage areas; lumberyards; fence rows, industrial plant sites.  Recreational and public areas- such as parking areas, school vards parks off courses other public areas.		
Walnut  Non-cropland and industrial uses: Industrial and rights of way areas*: railroad, pipelines, highway, telephone and power rights-of-way; petroleum tank farms, pumping installations, roadsides, storage areas; lumberyards; fence rows, industrial plant sites.  Recreational and public areas- such as parking areas, school vards parks soft courses other public areas.		
Non-cropland and industrial uses: Industrial and rights of way areas*: railroad, pipelines, highway, telephone and power rights-of-way; petroleum tank farms, pumping installations, roadsides, storage areas; lumberyards; fence rows, industrial plant sites.  Recreational and public areas- such as parking areas, school vards parks off courses other public areas.		
rows, industrial plant sites.  Recreational and public areas- such as parking areas, school vards parks soff courses other public areas		
between Junes, Born company outer business in cure,	e of	

					Aerial		Mistblower	Airblast or	Method of Application	
including seed production	Canola (glyphosate-tolerant) Forage grasses and legume	Wheat, Barley, Oats, Soybean Canola Peas, Dry beans Flax (including low linoleic acid varieties) Lentils	Sugar beets (Roundup Ready only)	Chickpea, Lupin (dried), Fava bean (dried) Mustard (yellow/white, brown, oriental) Pearl millet, Sorghum (grain) (not for use as a forage crop) Sugar beet	Rye, Corn, Corn-Sweet (Roundup Ready 2 Technology),	Non-crop land and industrial uses: Industrial and rights of way areas*: railroad, pipelines, highway, telephone and power rights-of-way; petroleum tank farms, pumping installations, roadsides, storage areas; lumberyards; fence rows, industrial plant sites  Recreational and public areas such as parking areas, school yards, parks, golf courses, other public areas, airports and similar industrial or non-crop areas.	Turf grass (Prior to establishment or renovation)	Pasture	Crop	
Rotary wing	Fixed wing	Rotary wing	Fixed wing	Rotary wing	Fixed wing	Industrial and rights of shway, telephone and nk farms, pumping as; lumberyards; fence as parking areas, on-crop areas.	or renovation)			
0	0	0	0	0	0	15	15	10	Freshwater Habitat Less than 1 m	Buffer Zones (Metres) Required
0	0	0	0	0	0	5	5	3	Habitat of Depths  Greater than 1 m	
55	65	50	60	40	40	40	40	35	Terrestrial Habitat	

				<b>TO</b> (1)		Application	Method of	
lumberyards; tence rows, industrial plant sites Recreational and public areas such as parking areas, school yards, parks, golf courses, other public areas, airports and similar industrial or non-crop areas.	Non-crop land and industrial uses: Industrial and rights of way areas*: railroad, pipelines, highway, telephone and power rights-of-way; petroleum tank farms, pumping installations, roadsides, storage areas;		Pasture	varieties, or Roundup Ready 2 Yield soybean varieties) Summer fallow	Corn (glyphosate tolerant) Soybean (Glyphosate tolerant, Or Roundup Ready soybean		Crop	
Rotary wing	Fixed wing	Rotary wing	Fixed wing	Rotary wing	Fixed wing			
25	40	0	0	0	0	Less than 1 m	Freshwater	Buffer Zones (Metres) F
15	25	0	0	0	0	Greater than 1 m	Freshwater Habitat of Depths	Buffer Zones (Metres) Required for the Protection of
150	300	185	125	65	85		Terrestrial Habitat	

<sup>\*</sup> Buffer zones for the protection of terrestrial habitats are not required for use on rights-of-way including railroad ballast, rail and hydro rights-of-way, utility easements, roads, and training grounds and firing ranges on military bases.

For tank mixes, consult the labels of the tank-mix partners and observe the largest (most restrictive) buffer zone of the products involved in the tank mixture and apply using the coarsest spray (ASAE) category indicated on the labels for those tank mix partners.

# References

## A. Studies Considered for the Chemistry Assessment

#### LIST OF STUDIES/INFORMATION SUBMITTED BY REGISTRANT

PMRA Document Number	Reference
699968	2002, Detailed Analysis of Technical Materials Representative of Established Large Scale Production, DACO: 2.13.3 CBI
1135215	RD314C: Product Chemistry Data to Support the Addition of [CBI Removed] to Glyphosate Technical Grade and Amendment of Upper Limits of Impurity Levels. DACO 2.11.2- Description of Starting Materials, DACO: 2.11.2 CBI
1115425	2000, Glyphosate Acid Product Identity and Composition; Description of Material used to Produce the Product; Description of Manufacturing Process; and Discussion of Formation of Impurities, DACO: 2.11.4 CBI
1115430	1999, DETERMINATION OF ACTIVE INGREDIENT IN 5 LOTS OF GLYPHOSATE ACID, TGAI, DACO: 2.13.3 CBI
1115476	2004, Five Batch Chemical Characterization of Chemical Product Technologies, Technical Grade Glyphosate for the [CBI Removed]. Analytical Raw Data Package. Residue Analysis Worksheets, Extract Preparation Sheets, Calibration Curves, Chromatogaphy, Sample Continuity, Sample Preparation Sheets, Standard Preparation Forms
1135214	RD314C: Product Chemistry Data to Support the Addition of [CBI Removed] to Glyphosate Technical Grade and Amendment of Upper Limits of Impurity Levels. DACO 2.11.1 Manufacturing Summary, DACO: 2.11.1 CBI
1135224	2003, Analytical Profile of Glyphosate Technical (Wetcake)/[CBI Removed], DACO: 2.13.3 CBI
1135225	2003, Analytical Profile of Glyphosate Technical (Wetcake)/[CBI Removed], DACO: 2.13.3 CBI
1135226	2003, Analytical Profile of Glyphosate Technical (Wetcake)/[CBI Removed], DACO: 2.13.3
1135227	2004, Analytical Profile of Glyphosate Technical (Wetcake)/[CBI Removed], DACO: 2.13.3 CBI
1135228	2004, Analytical Profile of Glyphosate Technical (Wetcake)/[CBI Removed], DACO: 2.13.3
1161987	Glyphosate Chemistry Requirements, DACO: 2.1,2.11,2.12.1,2.13,2.14,2.15,2.2,2.3,2.4,2.5,2.6,2.7,2.8,2.9 CBI

1161988	2001, Studies on the impurity profile of glyphosate technical (five batch analysis), DACO: 2.13 CBI
1216694	1996, Glyphosate Acid: Product Identity, Description of Beginning Materials and Manufacturing Process and Discussion of the Formation of Impurities, DACO: 2.11.1,2.11.2,2.11.3,2.11.4 CBI
1216698	1996, Glyphosate Acid: Detailed Analysis of Technical Materials Representative of Large Scale Production, DACO: 2.13.1,2.13.2,2.13.3,2.13.4 CBI
1309463	2006, Glyphosate Technical Acid, [CBI Removed] Product Identity and Process, DACO: 2.11,2.11.1,2.11.2,2.11.3,2.11.4 CBI
1309466	2006, Glyphosate Technical Acid, [CBI Removed] Product Identity and Process, DACO: 2.11,2.11.1,2.11.2,2.11.3,2.11.4 CBI
1309467	2006, Glyphosate Technical Acid, [CBI Removed] Product Identity and Process, DACO: 2.11,2.11.1,2.11.2,2.11.3,2.11.4 CBI
1309468	2006, Glyphosate Technical Acid, [CBI Removed] Product Identity and Process, DACO: 2.11,2.11.1,2.11.2,2.11.3,2.11.4 CBI
1309470	2005, Glyphosate Technical Five-Batch Analysis [CBI Removed], DACO: 2.13,2.13.1,2.13.2,2.13.3,2.13.4 CBI
1309471	2006, Glyphosate Technical Acid, [CBI Removed] Preliminary Analysis, DACO: 2.13,2.13.1,2.13.2,2.13.3,2.13.4 CBI
1309472	2006, Glyphosate Technical Acid, [CBI Removed] Preliminary Analysis II, DACO: 2.13,2.13.1,2.13.2,2.13.3,2.13.4 CBI
1309473	2006, Glyphosate Technical Acid, [CBI Removed] Preliminary Analysis, DACO: 2.13,2.13.1,2.13.2,2.13.3,2.13.4 CBI
1309475	2006, Glyphosate Technical Acid, [CBI Removed] Preliminary Analysis II, DACO: 2.13,2.13.1,2.13.2,2.13.3,2.13.4 CBI
1309476	2006, Glyphosate Technical Acid, [CBI removed] Preliminary Analysis, DACO: 2.13,2.13.1,2.13.2,2.13.3,2.13.4 CBI
1309477	2006, Glyphosate Technical Acid, [CBI Removed] Preliminary Analysis II, DACO: 2.13,2.13.1,2.13.2,2.13.3,2.13.4 CBI
1357237	2007, Batch data for manufacturing sites converted to dry weight, DACO: 2.13.3 CBI
1357239	2007, Excel table of batch data converted to dry weight, DACO: 2.13.3 CBI
1362712	2006, Description of Materials Used to Produce the Product, Description of Manufacturing Process, and Discussion of Formation of Impurities for Glyphosate Technical (GF-1548), DACO: 2.11.1,2.11.2,2.11.3,2.11.4 CBI
1362713	2006, Group A: Product Identity and Composition, Description of Manufacturing Process, Discussion of Formation of Impurities, Preliminary Analysis, Certified Limits and Enforcement Analytical Methods for Glyphosate Technical (GF-1548), DACO: 2.11.1,2.11.

1362713	2006, Group A: Product Identity and Composition, Description of Manufacturing Process, Discussion of Formation of Impurities, Preliminary Analysis, Certified Limits and Enforcement Analytical Methods for Glyphosate Technical (GF-1548), DACO: 2.11.1,2.11.
1416246	2007, Technical Touchdown Herbicide - Description of Starting Materials, DACO: 2.11.2 CBI
1416247	2007, Technical Touchdown Herbicide - Detailed Production Process Description, DACO: 2.11.3 CBI
1416259	2006, GLYPHOSATE - DETAILED ANALYSIS OF TECHNICAL MATERIALS REPRESENTATIVE OF LARGE SCALE PRODUCTION [CBI Removed], DACO: 2.13.3 CBI
1451988	2007, Manufacturing Summary for Glyphosate Technical 97% [CBI Removed], DACO: 2.11.1 CBI
1451989	2007, Description of Materials Used to Produce the Product, DACO: 0.9.1,2.11.2 CBI
1451990	2007, Manufacturing Process for Glyphosate Tech. 97% [CBI Removed], DACO: 2.11.3 CBI
1451996	2007, Group A-Product Chemistry Analysis of Glyphosate, DACO: 2.13.3,2.13.4 CBI
1486635	2007, ANALYSIS WITH RESPECT TO [CBI Removed] OF FIVE REPRESENTATIVE BATCHES OF GLYPHOSATE TECHNICAL (ASF71) PRODUCED BY [CBI Removed], DACO: 2.11.4 CBI
1486884	2007, Glyphosate Technical - Preliminary Analysis, DACO: 2.13,2.13.1,2.13.2, 2.13.3,2.13.4 CBI
1486921	2007, Executive summary (DACOs All Parts) 101 amd 103, DACO: 2.1,2.10,2.11,2.11.1,2.11.2,2.11.3,2.11.4,2.12,2.12.1,2.12.2,2.13,2.13.1,2.13.2,2.13.3, 2.13.4,2.14,2.14.1,2.14.10,2.14.11,2.14.12,2.14.13,2.14.14, 2.14.2,2.14.3,2.14.4,2.14.5, 2.14.6,2.14.7,2.14.8
1524674	2007, Glyphosate, DACO: 2.11.2,2.11.3,2.11.4 CBI
1524675	2007, Manufacturing Summary, DACO: 2.11.1 CBI
1524676	2007, Studies on the Chemical Composition of five batches of Glyphosate technical, DACO: 2.12.1,2.13.1,2.13.2,2.13.3,2.13.4 CBI
1528863	2007, Chemistry requirements for the registration of technical grade of active ingredient (TGA) or integrated system products, DACO: 2.0,2.1,2.11,2.11.1,2.11.2,2.11.3,2.11.4,2.12, 2.12.1,2.12.2,2.13,2.13.1,2.13.2,2.13.3 CBI
1528863	2007, Chemistry requirements for the registration of technical grade of active ingredient (TGA) or intergrated system products, DACO: 2.0,2.1,2.11,2.11.1,2.11.2,2.11.3,2.11.4, 2.12,2.12.1,2.12.2,2.13,2.13.1,2.13.2,2.13.3 CBI
1545002	Manufacturing Method for the TGAI, DACO: 2.11.1

1545004	Detailed Production Process Description, DACO: 2.11.3
1545048	Manufacturing Summary, DACO: 2.11.1
1545050	Detailed Production Process Description, DACO: 2.11.3
1552037	Technical Chemistry file GPS-CNV-1. Cheminova Agro Glyphosate. Lab No. 92335 and 93107, DACO: 0.8,2.0
1585825	Methods, Specifications, Quality Control Methods, Analytical Method, [CBI Removed], Chemical and Physical Properties. Include
1614745	2008, NAFST-08-054 GF-1547 Group A Report, DACO: 2.11,2.12,2.13.1,2.13.2 CBI
1614745	2008, NAFST-08-054 GF-1547 Group A Report, DACO: 2.11,2.12,2.13.1,2.13.2 CBI
1620962	2008, Group A: Product Identity and Composition, Description of Materials Used to Produce the Product, Description of Manufacturing Process, Discussion of Formation of Impurities, Preliminary Analysis, Certified Limits and Enforcement Analytical Methods
1620962	2008, Group A: Product Identity and Composition, Description of Materials Used to Produce the Product, Description of Manufacturing Process, Discussion of Formation of Impurities, Preliminary Analysis, Certified Limits and Enforcement Analytical Methods for Glyphosate Technical (GF-1548-JG)
1622151	2008, 28857 5-Batch Analysis [CBI Removed], DACO: 2.13.3 CBI
1622152 1622155	2008, 28857 5-Batch Analysis [CBI Removed], DACO: 2.13.3 CBI 2008, NUP 07163 Product Identity and Composition [CBI Removed], DACO: 2.11.1,2.11.2,2.11.4,2.12.1,3.4.1 CBI
1622156	2008, NUP 07169 Product Identity and Composition [CBI Removed], DACO: 2.11.1,2.11.2,2.11.4,2.12.1,3.4.1 CBI
1623665	Chemistry Requirements for the Registration of Technical Grade Active Ingredient (TGAI) or Integrated System Products: Product Identification, DACO: 2.1,2.11.1,2.11.2,2.11.3,2.11.4, 2.12.1,2.13.2,2.2,2.3,2.3.1,2.4,2.5,2.6,2.7,2.8,2.9 CBI
1623694	Identification and Determination of Active Ingredient Glyphosate (CAS No. 1071-83-6) and Impurities in Five Samples of Glyphosate Technical, Batch Nos.: 200707001, 200707030, 200707038, 200707069 and 200708032, DACO: 2.13.3 CBI
1629264	2008, 2006 Production data from the [CBI Removed], DACO: 2.13.3 CBI
1629265	2008, Additional Production data from the [CBI Removed], DACO: 2.13.3 CBI
1639244	2008, Description of the Manufacturing Process of [CBI Removed] Glyphosate Tech, DACO: 2.11.1,2.11.3,2.2 CBI
1639245	2008, Raw Material of [CBI Removed] Glyphosate Tech, DACO: 2.11.2 CBI
1639249	2008, Purity Profile for 5 batches of Glyphosate Technical, DACO: 2.12.1,2.13.2,2.13.3 CBI
1651365	2008, 28857 5-Batch Analysis, DACO: 2.13.3 CBI

1651367	2008, NUP 07164 Product Identity and Composition [CBI Removed], DACO: 2.11.1,2.11.2,2.11.4,2.12.1,3.4.1 CBI
1652570	2008, Identification and Determination of the [CBI Removed] in Five Batches of Glyphosate Technical, DACO: 2.13.1,2.13.2,2.13.3,2.13.4 CBI
1674967	2008, Glyphosate, DACO: 2.11.2,2.11.3,2.11.4 CBI
1674968	2008, Determination of Active Content and Impurity Profile of Glyphosate, DACO: 2.12.1,2.13.1,2.13.2,2.13.3,2.13.4 CBI
1687773	2008, TOUCHDOWN Technical Herbicide- TGAI Starting Materials, DACO: 2.11.2 CBI
1687774	2008, TOUCHDOWN Technical Herbicide- Detailed Production Process Description, DACO: 2.11.3 CBI
1687781	2007, TOUCHDOWN Technical Herbicide- Detailed Analysis of Technical Materials Representative of Large Scale Production [CBI Removed] Final Report, DACO: 2.13.3,2.13.4 CBI
1687782	2007, TOUCHDOWN Technical Herbicide- Glyphosate- Analysis of 5 Samples of Technical Glyphosate, representative of Large-Scale Production [CBI Removed] Final Report, DACO: 2.13.3,2.13.4 CBI
1738926	Identification and determination of the relevant impurities [CBI Removed] in five batches of Glyphosate Technical, Batch Nos. RFYP1089, RFYP1090, RFYP1091, RFYP1092 AND RFYP1093, DACO: 2.
1741346	Second Amendment to Report: Glyphosate: Batch Analysis Validation of Analytical Method for the Determination of Various Contents of Impurities in Glyphosate, DACO: 2.13.3 CBI
1760388	Glyphosate Technical Manufacturing Process and Synthesis Pathway, DACO: 2.11.3,2.11.4 CBI
1784115	2009, MEY Glyphosate [CBI Removed] Technical Chemistry Process Description for PMRA, DACO:
	2.1,2.11.1,2.11.2,2.11.3,2.11.4,2.12,2.12.1,2.13.1,2.13.2,2.13.4,2.14.1,2.14.10, 2.14.11,2.14.12,2.14.13,2.14.14,2.14.2,2.14.3,2.14.4,2.14.5,2.14.6,2.14.7,2.14.8,2.14.9,2
1784120	Batch Data, DACO: 2.13.3 CBI
1793612	2009, TOUCHDOWN Technical- 2008-5897 clarifax - Response to Clarifax from Aug 21 2009 (Lin to Wall), DACO: 2.11.3,2.12.2,2.13.4 CBI
1793613	2007, TOUCHDOWN Technical- 2008-5897 clarifax – [CBI Removed] Fact Sheet, DACO: 2.11.3 CBI
1793615	2008, TOUCHDOWN Technical- 2008-5897 clarifax - MSDS [CBI Removed], DACO: 2.11.3 CBI
1793616	2007, TOUCHDOWN Technical- 2008-5897 clarifax -Analysis of Samples of Tehcnica Glyphosate, Representative of Large-scale Production [CBI Removed], DACO: 2.13.4 CBI

1804171	2008, Glyphosate Acid Product Identity and Composition; Description of Material Used to Produce the Product; Description of [CBI Removed] Manufacturing Process; and Discussion of Formation of Impurities, DACO: 2.11.1,2.11.2,2.11.3,2.11.4,2.12.1 CBI
1804172	2008, Description of Starting Material of [CBI Removed] Glyphosate Tech, DACO: 2.11.2 CBI
1835045	2009, Glyphosate Acid Product Identity and Composition; Description of Material Used to Produce the Product; Description of Manufacturing Process; and Discussion of Formation of Impurities, DACO: 2.11.1,2.11.2,2.11.3,2.11.4 CBI
1852368	2008, Production Process for Glyphosate Technical, DACO: 2.11.2 CBI
1874188	2009, Glyphosate Technical Herbicide - Product Identity, Composition, and Analysis (Group A), DACO: 2.11.1,2.11.2,2.11.3,2.11.4,2.12.1,2.13.2,2.2,2.3,2.4,2.5,2.6,2.7,2.8,2.9 CBI
1874190	2008, Glyphosate Technical Grade Active Ingredient (TGAI) to Determine % Glyphosate and to Quantify its Associated Impurities, DACO: 2.13.3 CBI
1885532	2008, Purity Profile for 5 Batches of Glyphosate Technical [CBI Removed], DACO: 2.12.1,2.13.1,2.13.3 CBI
1885538	2009, Amendment to Purity Profile for 5 Batches of Glyphosate Technical [CBI Removed], DACO: 2.12.1,2.13.1,2.13.3
1935666	2008, Determination of [CBI removed] Content in 5 Representative Production Batches of Glyphosate Technical, DACO: 2.13.3 CBI
1977501 1977502	2010, Summary of Chemistry, DACO: 2.0,2.1,2.14,2.2,2.3,2.4,2.5,2.6,2.7,2.8,2.9 CBI 2010, Summary of Manufacturing Process and Request to Waive data package, DACO: 2.11,2.11.1 CBI
1977503	2008, Quantification and Identification of the Active Ingredient and impurities in five batches by validated methods, DACO: 2.13,2.13.1,2.13.2,2.13.3,2.13.4 CBI
1977506	2008, Glyphosate Technical: Determination of the [CBI Removed] Content in Five Batch Samples, DACO: 2.13.4 CBI
1977509	2009, Preliminary Analysis of Five Representative Batches of Glyphosate Acid Technical Grade Active Ingredient (TGAI) to Determine % Glyphosate and to Quantify its Associated Impurities, DACO: 2.13,2.13.1,2.13.2,2.13.3,2.13.4 CBI
1977512	2009, Determination of [CBI Removed] Content in Five Representative Production Batches of Glyphosate Acid Technical, DACO: 2.13,2.13.3,2.13.4 CBI
1977515	2010, Summary of Source of Starting Materials, DACO: 2.11.2 CBI
1984238	Manufacturing Process, DACO: 2.11.1,2.11.2,2.11.3,2.11.4 CBI
1984240	2008, Determination of Active Content and Impurity Profile of Glyphosate, DACO: 2.13.1,2.13.2,2.13.3 CBI
2004622	2009, Study Report Five Batch Analysis of Glyphosate, DACO: 2.13.3,2.13.4 CBI
2004622	2009, Study Report Five Batch Analysis of Glyphosate, DACO: 2.13.3,2.13.4 CBI
2037535	Amended Final Report, DACO: 2.13.1 CBI
2072231	2011 Manufacturing Method DACO: 2.11 CBI

## 2072232 2011, Manufacturing Method, DACO: 2.11 CBI

## B. Studies Considered for the Toxicological Hazard Assessment

#### LIST OF STUDIES/INFORMATION SUBMITTED BY REGISTRANT

PMRA	Reference
Document Number	
1126881	1991, One month feeding study of AMPA administered by capsule to beagle dogs,
	DACO: 4.7
1126892	1991, 90 Day oral toxicity study of AMPA in dogs, DACO: 4.7
1126903	1993, A developmental toxicity study of AMPA in rats, DACO: 4.5.2
1126905	1991, An evaluation of the potential of AMPA to induce unscheduled DNA
	synthesis in the in vitro hepatocyte DNA repair assay using the male F-344 rat, DACO: 4.5.4
1149395	1993, Correspondence: re- 90 day dog study with AMPA, DACO: 4.7
1149396	1991, 90-day oral (capsule) toxicity study in dogs with AMPA. Missing pages requested as per letter dated October 4,1993, DACO: 4.7
1149397	1991, Results of the stability analyses of AMPA (aminomethyl phosphonic acid) test material used in a 90 day dog study at Wil laboratories, DACO: 4.7
1156204	1994, A mouse micronucleus study of AMPA, DACO: 4.5.4
1161752	1991, Assessment of acute oral toxicity of (n-methyl-n-phosphonomethyl)glycine
	to rats (glyphosate), DACO: 4.2.1
1161753	1993, AMPA: acute oral toxicity (limit) test in rats, DACO: 4.2.1
1161755	1993, AMPA: acute dermal toxicity (limit) test in rats, DACO: 4.2.2
1161756	1989, Glyphosate technical: acute dermal toxicity (limit) test in rats, DACO: 4.2.2
1161758	1989, Glyphosate technical acute inhalation toxicity study in rats (limit test), DACO: 4.2.3
1161760	1989, Glyphosate technical: primary eye irritation test in rabbits, DACO: 4.2.4
1161761	1989, Compound No.3607: primary eye irritation test in rabbits (glyphosate), DACO: 4.2.4
1161763	1989, Glyphosate technical: primary skin irritation test in rabbits, DACO: 4.2.5
1161765	1989, Glyphosate technical: Magnusson-Kligman maximisation test in guinea
	pigs, DACO: 4.2.6
1161766	1992, AMPA: Magnusson-Kligman maximisation test in guinea pigs, DACO: 4.2.6
1161768	1989, Glyphosate 4 week dietary toxicity study in rats, DACO: 4.3.1
1161769	1993, AMPA 13 week toxicity study in rats with administration by gavage,
	DACO: 4.3.1
1161775	1991, Assessment of acute oral toxicity of "glyphosate technical" to mice, DACO: 4.2.1
1161777	1989, Glyphosate 13 week dietary toxicity study in rats, DACO: 4.3.1
1161778	1991, The effect of glyphosate on pregnancy of the rat (incorporates preliminary investigation), DACO: 4.5.2

1161779	1991, The effect of glyphosate on pregnancy of the rabbit (incorporates preliminary investigation), DACO: 4.5.2
1161780	1993, Mutagenicity test: in vitro mammalian cell gene mutation test performed with mouse lymphoma cells (L5178Y) test compound: AMPA, DACO: 4.5.4
1161781	1991, Mutagenicity test: in vitro mammalian cell gene mutation test with glyphosate, DACO: 4.5.4
1161782	1993, Mutagenicity test: Ames salmonella test with AMPA, DACO: 4.5.4
1161783	1993, Mutagenicity test: micronucleus test with AMPA, DACO: 4.5.4
1161784	1991, Mutagenicity test: micronucleus test with glyphosate, DACO: 4.5.4
1161785	1991, Mutagenicity test: Ames salmonella assay with glyphosate, DACO: 4.5.4
1161786	1993, Glyphosate 104 week dietary carcinogenicity study in mice, DACO: 4.4.1,4.4.2
1161787	1989, Glyphosate 13 week dietary toxicity study in mice, DACO: 4.3.1
1161788	1990, Glyphosate 52 week oral toxicity study in dogs, DACO: 4.3.1
1161790	1993, Glyphosate 3 week toxicity study in rats with dermal administration, DACO: 4.3.4
1161791	1993, AMPA 4 week dose range finding study in rats with administration by gavage, DACO: 4.3.8
1161793	1992, The effect of dietary administration of glyphosate on reproductive function of two generations in the rat. Volumes I and II, DACO: 4.5.1
1161794	1992, AMPA teratogenicity study in rats, DACO: 4.5.2
1161795	1993, Glyphosate 104 week dietary carcinogenicity study in mice. DACO: 4.4.1,4.4.2
1161796	1993, Glyphosate 104 week combined chronic feeding/oncogenicity study in rats with 52 week interim kill.(results after 104 weeks), DACO: 4.4.1, 4.4.2
1161797	1993, Glyphosate 104 week combined chronic feeding/oncogenicity study in rats with 52 week interim kill.(results after 104 weeks), DACO: 4.4.1, 4.4.2
1161798	1993, Glyphosate 104 week combined chronic feeding/oncogenicity study in rats with 52 week interim kill. (Results after 52 weeks) + addendum individual body weight (g) and food consumption per cage of rats: males and females, DACO: 4.4.1, 4.4.2
1182530	1973, The dynamics of accumulation and depletion of orally ingested n-phosphonomethylglycine- <sup>14</sup> C, DACO: 4.5.9
1184695	1972, Acute oral toxicity study with CP67573 in albino rabbits, DACO: 4.2.1
1184722	1979, Ninety-day subacute toxicity test with aminomethylphosphonic acid CP50435 in rats, DACO: 4.3.1
1184726	1980, Technical glyphosate: teratology study in rats, DACO: 4.5.2
1184727	1980, Technical glyphosate: teratology study in rabbits, DACO: 4.5.3
1184728	1980, Technical glyphosate: dominant lethal study in mice, DACO: 4.5.4
1184795	1972, Ninety-day subacute oral toxicity study with CP67573 in beagle dogs, DACO: 4.7
1184837	1981, A lifetime feeding study of glyphosate (roundup technical) in rats, DACO: 4.4.1, 4.4.2
1184838	1981, A lifetime feeding study of glyphosate (roundup technical) in rats, DACO: 4.4.1, 4.4.2

11	184839	1981, A lifetime feeding study of glyphosate (roundup technical) in rats, DACO: 4.4.1, 4.4.2
11	184851	1978, Acute oral toxicity study in rats. Compound: glyphosate technical, DACO: 4.2.1
11	184852	1979, Acute dermal toxicity study LD <sub>50</sub> in rabbits. Compound: glyphosate technical, DACO: 4.2.2
11	184853	1979, Rabbit eye irritation study. Compound: glyphosate technical, DACO: 4.2.4
	184879	1982, A chronic feeding study of glyphosate (roundup technical) in mice, DACO: 4.4.1, 4.4.2
11	184946	1973, Final report on CP67573 residue and metabolism, part 13: the dynamics of accumulation and depletion of orally ingested n-phosphonomethylglycine- <sup>14</sup> C, DACO: 4.5.9
11	184958	1973, Final report on CP67573 residue and metabolism, part 8: the gross metabolism of n-phosphonomethylglycine- <sup>14</sup> C (cp67573- <sup>14</sup> C) in the laboratory rat following a single dose, DACO: 4.5.9
11	184959	1973, Final report on CP67573 residue and metabolism, part 9: the gross distribution of n-phosphonomethylglycine- <sup>14</sup> C (cp67573- <sup>14</sup> C) in the rabbit, DACO: 4.5.9
11	184960	1973, Final report on CP67573 residue and metabolism, part 11: the metabolism of aminomethylphosphonic acid- <sup>14</sup> C (CP50435- <sup>14</sup> C) in the laboratory rat, DACO: 4.5.9
11	184961	1973, Final report on CP67573 residue and metabolism, part 12: the isolation and identification of the metabolites of CP67573- <sup>14</sup> C excreted by the laboratory rat, DACO: 4.5.9
12	202148	1985, Twelve month study of glyphosate administered by gelatin capsule to beagle dogs. DACO: 4.4.1
12	211998	1996, Glyphosate acid: acute oral toxicity study in rats, DACO: 4.2.1
12	211999	1996, Glyphosate acid: acute dermal toxicity study in the rat, DACO: 4.2.2
	212000	1996, Glyphosate acid: 4-hour acute inhalation toxicity study in rats, DACO: 4.2.3
	212001	1997, Glyphosate acid: eye irritation to the rabbit, DACO: 4.2.4
12	212002	1996, Glyphosate acid: skin irritation to the rabbit, DACO: 4.2.5
12	212003	1996, Glyphosate acid: skin sensitisation to the guinea pig, DACO: 4.2.6
12	212004	1996, First revision to glyphosate acid: 90 day feeding study in rats, DACO: 4.3.1
12	212005	1996, First revision to glyphosate acid: 90 day oral toxicity study in dogs, DACO: 4.3.2
12	212006	1996, Glyphosate acid: 1 year dietary toxicity study in dogs, DACO: 4.3.2

1212014 2000, Glyphosate acid: multigeneration reproduction toxicity study in rats. [Part 1 of 2], DACO: 4.5.1

[Part 1 of 3], DACO: 4.4.4

[part 2 of 3], DACO: 4.4.4

[part 3 of 3], DACO: 4.4.4

1996, Glyphosate acid: 21 day dermal toxicity study in rats, DACO: 4.3.5

2001, Glyphosate acid: two year dietary toxicity and oncogenicity study in rats.

2001, Glyphosate acid: two year dietary toxicity and oncogenicity study in rats.

2001, Glyphosate acid: two year dietary toxicity and oncogenicity study in rats.

1212007

1212011

1212012

1212013

1212015	2000, Glyphosate Acid: multigeneration reproduction toxicity study in Rats. [Part 2 of 2], DACO: 4.5.1
1212016	1996, Glyphosate acid: developmental toxicity study in the rat, DACO: 4.5.2
1212017	1996, Glyphosate acid: developmental toxicity study in the rabbit, DACO: 4.5.3
1212018	1988, Aminomethyl phosphonic acid - an evaluation of mutagenic potential using <i>S. typhimurium</i> and <i>E. coli</i> , DACO: 4.5.4
1212019	1988, Glyphosate acid: mutagenicity evaluation in <i>Salmonella typhimurium</i> , DACO: 4.5.4
1212020	1982, Mutagenicity evaluation in mouse lymphoma multiple endpoint test: a forward mutation assay, DACO: 4.5.6
1212021	1998, Glyphosate acid: in vitro cytogenetic assay in human lymphocyte, DACO: 4.5.6
1212022	1996, Glyphosate acid: an evaluation of mutagenic potential using <i>S. typhimurium</i> and <i>E. coli</i> , DACO: 4.5.6
1212023	1996, Glyphosate acid: L5178Y TK+/- mouse lymphoma gene mutation assay, DACO: 4.5.6
1212024	1996, Glyphosate acid: mouse bone marrow micronucleus test, DACO: 4.5.7
1212025	1984, Mutagenicity evaluation in Chinese hamster ovary cytogenetic assay, DACO: 4.5.8
1212026	1996, Glyphosate acid: whole body autoradiography in the rat (10mg/kg), DACO: 4.5.9
1212027	1996, Glyphosate acid: excretion and tissue retention of a single oral dose (10mg/kg) in the rat, DACO: 4.5.9
1212028	1996, Glyphosate acid: excretion and tissue retention of a single oral dose (10mg/kg) in the rat following repeat dosing, DACO: 4.5.9
1212029	1996, Glyphosate acid: biotransformation in the rat, DACO: 4.5.9
1212031	2000, Glyphosate acid: excretion of a single oral dose (10 mg/kg) in the fasted and non-fasted rat, DACO: 4.5.9
1212032	1996, Glyphosate acid: excretion and tissue retention of a single intravenous dose (10mg/kg) in the rat, DACO: 4.5.9
1212033	1996, glyphosate acid: excretion and tissue retention of a single oral dose (1000mg/kg) in the rat, DACO: 4.5.9
1212034	1996, Glyphosate acid: acute neurotoxicity study in rats, DACO: 4.5.12
1212035	1988, Aminomethyl phosphonic acid: acute oral toxicity to the rat, DACO: 4.5.12
1212037	1996, Glyphosate acid: subchronic neurotoxicity study in rats, DACO: 4.5.13
1212038	1996, Glyphosate acid: comparison of salivary gland effects in three strains of rat, DACO: 4.8
1212041	2002, Glyphosate acid: 28 day feeding study in rats, DACO: 4.8
1213949	1987, Residue determination of glyphosate and AMPA in laying hen tissues & eggs following a 28-day feeding study, DACO: 4.3.1,7.5
1235214	1990, Chronic study of glyphosate administered in feed to albino rats, DACO: 4.4.1, 4.4.2
1235215	1990, Chronic study of glyphosate administered in feed to albino rats, DACO: 4.4.1, 4.4.2
1235339	1990, Two generation reproductive feeding study with glyphosate in Sprague-

	Dawley rats, DACO: 4.5.1
1410983	2007, Glyphosate acid technical response to clarifax, DACO: 4.3.1
1411000	2007, Glyphosate acid technical response to clarifax, DACO: 4.5.3
1874174	2008, Acute oral toxicity study of glyphosate technical in rats, DACO: 4.2.1
1874176	2009, Acute dermal toxicity study of glyphosate technical in rats, DACO: 4.2.2
1874177	2009, Acute inhalation toxicity study of glyphosate technical in rats, DACO: 4.2.3
1874178	2009, Acute eye irritation study of glyphosate technical in rabbits, DACO: 4.2.4
1874186	2009, Acute dermal irritation study of glyphosate technical in rabbits, DACO 4.2.5
1874187	2009, Skin sensitization study of glyphosate technical in guinea pigs (guinea pig
	maximization test), DACO: 4.2.6
2223081	2012, Glyphosate - a 28-day oral (dietary) immunotoxicity study in female
	B6C3F <sub>1</sub> mice, DACO: 4.8

#### ADDITIONAL PUBLISHED INFORMATION

Note: Only published studies that are cited in the PRVD are listed below; a full list of published information considered in the re-evaluation is available upon request.

PMRA Dogument	Reference
Document Number	
2391577	2009, Toxicokinetics of glyphosate and its metabolite aminomethyl phosphonic acid in rats, DACO: 4.8
2391578	1987, An evaluation of the genotoxic potential of glyphosate, DACO 4.8
2391579	1992, NTP technical report on toxicity studies of glyphosate administered in dosed feed to F344/N rats and B6C3F1 mice, DACO 4.8
2391580	2004, Pesticide residues in food – 2004 – joint FAO/WHO meeting on pesticide residues – part II, DACO: 12.5.4
2391581	2009, Reasoned opinion – modification of the residue definition of glyphosate in genetically modified maize grain and soybeans, and in products of animal origin – summary, DACO: 12.5.4
2391582	2012, Evaluation of developmental toxicity studies of glyphosate with attention to cardiovascular development, DACO: 12.5.4
2391583	2005, Cancer incidence among glyphosate-exposed pesticide applicators in the agricultural health study, DACO: 12.5.4

### C. Studies Considered for the Occupational Risk Assessment

#### STUDIES/INFORMATION SUBMITTED BY REGISTRANT

<b>PMRA</b>	Reference
<b>Document</b>	
Number	
1212030	2001, Glyphosate: <i>In vivo</i> Dermal Penetration Study in the Rat. Central
	Toxicology Laboratory, Alderley Park, Cheshire, UK #UR0644. Unpublished.

### OTHER UNPUBLISHED INFORMATION

PMRA Document Number	Reference
1414011	1995, Chlorothalonil Worker Exposure during Application of Daconil 2787 Flowable Funigicide in Greenhouses: Lab Project Number: 5968-94-0104-CR-001: 94-0104: SDS-2787. Unpublished study prepared by Ricerca, Inc. AH605. EPA MRID # 43623202 (U.S. EPA Residential SOPs: Sections 3 & 4)
1560575	1997, Carbaryl Mixer/Loader/Applicator Exposure Study during Application of RP-2 Liquid (21%), Sevin Ready to Use Insect Spray or Sevin 10 Dust to Home Garden Vegetables. ORETF OMA006. EPA MRID # 44459801 (U.S. EPA Residential SOP: Sections 3 & 4)
1563670	1999, Integrated Report on Evaluation of Potential Exposure to Homeowners and Professional Lawn Care Operators Mixing, Loading, and Applying Granular and Liquid Pesticides to Residential Lawns. Sponsor/Submitter: Outdoor Residential Exposure Task Force. OMA004/003. EPA MRID # 44972201 (U.S. EPA Residential SOPs; Sections 3 & 4)
1619682	2004, Determination of Potential Dermal Exposure to Adults and Children Reentering a Pesticide-Treated Turf Area Study Number: ORFO3O. Unpublished study prepared by Outdoor Residential Exposure Task Force, LLC. 56 p. (MRID 47292001). (U.S. EPA Residential SOPs: Section 3)
1945969	1998, Carbaryl Mixer/Loader/Applicator Exposure Study during Application of RP-2 Liquid (21%) to Fruit Trees and Ornamental Plants: Lab Project Number: 1518. Unpublished study prepared by Agrisearch Inc., Rhone-Poulenc Ag Co., and Morse Laboratories, Inc. 320 p. OMA005. EPA MRID # 44518501 (U.S. EPA Residential SOPs: Sections 3 & 4)
2115788	Agricultural Reentry Task Force (ARTF). 2008. Data Submitted by the ARTF to Support Revision of Agricultural Transfer Coefficients. Submission# 2006-0257.
2476396 2476401	1999, Evaluation of Transferable Turf Residue Techniques: Evaluation Study of Transferable Residue Techniques (OMD001) and Transferable Residue Technique Modification Study: An Evaluation of Three Turf Sampling Techniques (OMD002). October 7, 1999. Outdoor Residential Exposure Task Force. EPA MRID 44972203.

### ADDITIONAL PUBLISHED INFORMATION

<b>PMRA</b>	Reference
<b>Document</b>	
Number	
2409268	U.S. EPA. 2012. Standard Operating Procedures for Residential Pesticide
	Exposure Assessment. EPA, Washington, DC. February, 2012. Sections 3
	(Lawns/Turf) and 4 (Gardens and Trees).

## D. Studies Considered for the Dietary Risk Assessment

### LIST OF STUDIES/INFORMATION SUBMITTED BY REGISTRANT

658706	2000, Metabolism of Glyphosate in Roundup Ready Wheat: Introduction and Summary, Report# MSL-16028.
658708	2000, Metabolism of Glyphosate in Roundup Ready Wheat, Report# MSL-16028, 234 pages.
658710	2000, Summary: Level of glyphosate and AMPA residues in Roundup Ready wheat raw agricultural and processed commodities following applications of Roundup Ultra Herbicide, Report# MSL-15863, 10 pages.
658710	2000, Summary: Level of glyphosate and AMPA residues in Roundup Ready wheat raw agricultural and processed commodities following applications of Roundup Ultra Herbicide, Report# MSL-15863, 10 pages.
658711	1998, Analytical Method for Glyphosate and AMPA in Raw Agricultural Commodities and their Processed Commodities, Report# RES-008-90, included as Appendix 7 to Report# MSL-15865.
658713	2000, Magnitude of Glyphosate Residues in Roundup Ready Wheat Raw Agricultural Commodities and Processed Commodities, Report# MSL-15865.
658713	2000, Magnitude of Glyphosate Residues in Roundup Ready Wheat Raw Agricultural Commodities and Processed Commodities, Report# MSL-15865.
658714	2001, Magnitude of Glyphosate Residues Following Topical Applications in Roundup Ready Wheat Raw Agricultural Commodities, Report# MSL-16594.
658715	2001, Waiver Request: Part 7 - Food, Feed and Tobacco Studies – EP Roundup Transorb Herbicide.
727964	1988, Residue determination of glyphosate and AMPA in laying hen tissues and eggs following a 28-day feeding study, Report# MSL-6676; Previously submitted March 4, 1988 (not found on file).
727965	1988, Residue Determination of Glyphosate and AMPA in Swine Tissues Following a 28-Day Feeding Study, Report# MSL-66276; Previously submitted March 4, 1988 (not found on file).
727972	1996, Magnitude of Glyphosate Residues in Corn Processed Commodities Following Preharvest Applications of Roundup Herbicide, Report# MSL-13655; Previously submitted July 11, 1996 (not found on file).
727973	1996, Magnitude of Glyphosate Residues in Glyphosate-Tolerant Corn Raw Agricultural Commodities Following Preharvest Applications of Roundup Herbicide, Report# MSL-13654; Previously submitted July 11, 1996 (not found on file).

788478 2002, TOUCHDOWN IO (Glyphosate - Diammonium) Modification of Product Label to Permit Feeding of Treated Forages, Report# 7.4.1-1. 788479 2002, GLYPHOSATE: Residue Levels on Oats (Grain and Straw) from Trials Conducted with TOUCHDOWN IO and TOUCHDOWN XP in Canada during 2001, Report# 7.4.1-2, CER 01307/01. 788480 2001, GLYPHOSATE and GLYPHOSATE-TRIMESIUM: Residue Levels in Wheat from Trials Conducted in Canada during 2000, Report# 7.4.1-3, RJ 3147B. 788481 1999, GLYPHOSATE-TRIMESIUM: Residue Levels in Wheat from Trials Conducted in the USA (WRC-99-074) (WINO 24770), Report# 7.4.1-4, RR 99-029B. 1992, ICIA0224 ANION: Residues in Corn (Grain and Forage) from a Trial in 788482 Canada during 1989, Report# 7.4.1-5, S38990 92-8. 1999, GLYPHOSATE-TRIMESIUM: Residue Levels in Sweet Corn from 788483 Trials Conducted in the USA (WRC-98-038) (WINO 21779), Report# 7.4.1-6, RR 98-017B. 788484 2001, GLYPHOSATE and GLYPHOSATE-TRIMESIUM: Residue Levels in Dry Peas from Trials Conducted in Canada during 2000, Report# 7.4.1-7, RJ 3143B. 788485 1994, TOUCHDOWN: Processing Study for Residues of Glyphosate-Trimesium on Soybeans and Magnitude of the Residue in Soybean Aspirated Grain Fractions (WRC-93-209) (WINO 8811), Report# 7.4.1-8, RR 93-112B. 788486 1998, GLYPHOSATE-TRIMESIUM: Residue Levels in Alfalfa and Red Clover from Trials Carried out in Canada During 1995, Report# 7.4.1-9, RJ 2145B. 788487 2001, GLYPHOSATE and GLYPHOSATE-TRIMESIUM: Residue Levels in Forage (Alfalfa and Red Clover) from Trials Conducted in Canada during 2000, Report# 7.4.1-10, RJ 3124B. 788488 1999, GLYPHOSATE-TRIMESIUM: Magnitude of the Residue Study on Alfalfa from Trials Conducted in the United States (WRC-97-083) (WINO 16853), Report# 7.4.1-11, RR 97-039B. 788489 1999, GLYPHOSATE-TRIMESIUM: Residue Levels in Clover from Trials Conducted in the USA (WRC-97-084) (WINO 16854), Report# 7.4.1-12, RR 97-040B. 1999, GLYPHOSATE-TRIMESIUM Residue Levels in Grasses from Trials 788490 Conducted in the USA (WRC-99-085) (WINO 16855), Report# 7.4.1-13, RR 97 041B. 788491 GLYPHOSATE: Residue Levels on Flax (Seed) from Trials Conducted with TOUCHDOWN IQ and TOUCHDOWN XP in Canada during 2001, Hampton, M., Report# 7.4.1-14, CER 01305/01, 01-OCT-02.

788492	2002, GLYPHOSATE: Residue Levels on Canola (Seed) from Trials Conducted with TOUCHDOWN IQ and TOUCHDOWN XP in Canada during 2001, Report# 7.4.1-15, CER 01403/01.
788493	2002, GLYPHOSATE: Residue Levels on Glyphosate-Tolerant Canola (Seed) from Trials Conducted with TOUCHDOWN IQ in Canada during 2001, Report# 7.4.1-16, CER 01402/01.
788494	2001, Residue Levels in Glyphosate-Tolerant Canola from Trials Conducted in Canada during 2000, Report# 7.4.1-17, RJ 3153B.
1051483	1997, Touchdown: Determination of Glyphosate N-(phosphonomethyl)glycine and Aminomethylphosphonic Acid in Animal Products by Gas Chromatography and Mass Selective Detection (A Revised Method), WRC-97-019, Zeneca Report# RR93-104B RES, 78 pages.
1051484	1996, Touchdown: Determination of Residues of the Trimethylsulfonium Cation in Milk, Eggs, and Animal Tissues by Gas Chromatography, Zeneca Report# RR93-100B RES.
1051486	1993, Confirmation of the Tolerance Enforcement Method RR 92-0428 Entitled "Touchdown: Determination of Glyphosate and Aminomethylphosphonic Acid in Corn Grain, Corn Forage and Corn Fodder by Gas Chromatography and Mass Selective Detection", Zeneca Report# RJ 1570B.
1051487	1994, Touchdown: Independent Laboratory Confirmation of the Method RR 93-105B for Residues of the Trimethylsulfonium Cation in Agricultural Crops (WRC-94-029), Zeneca Report# RR 94-019B.
1051488	1994, Touchdown: Independent Laboratory Confirmation of the Method RR 93-104B for Residues of Glyphosate and Aminomethylphosphonic Acid in Milk, Eggs, and Animal Tissues (WRC-94-028), Zeneca Report# RR 94-018B.
1051489	1994, Touchdown: Independent Laboratory Confirmation of the Method RR 93-100B for Residues of the Trimethylsulfonium Cation in Milk, Eggs, and Animal Tissues (WRC-94-026), Zeneca Report# RR 94-017B.
1051492	1993, [14C-Anion]Glyphosate-trimesium: Confined Accumulation Studies on Rotational Crops (WRC-92-143), Zeneca Report# RR 92-096B, 227 pages.
1051493	1993, [14C-TMS]Glyphosate-trimesium: Confined Accumulation Studies on Rotational Crops, Zeneca Report# RR 93-045B, 117 pages.
1051497	1987, Magnitude of SC-0224 Residues In Meat and Milk, Stauffer Chemical Report# RRC 87-44, 277 pages.
1051499	1999, Glyphosate-Trimesium: Magnitude of the Residue Study on Soybeans from Trials Conducted in the United States (WRC-98-015), Zeneca Report# RR 97-010B FIN.
1051500	1999, Glyphosate-Trimesium: Residue Levels in Soybeans from Trials Conducted in the USA (WRC-99-076), Zeneca Report# RR 99-030B.
1051501	1987, Magnitude of SC-0224 Residues in Eggs and Poultry, Stauffer Chemical Report# RRC 87-43, 205 pages.

1051502	2000, Relevance of Selected Data to Several Touchdown (Glyphosate) Formulations, Zeneca Agro, Calgary, Alberta, Canada September 19, 2000, 4 pages.
1051510	2001, Touchdown (Glyphosate Trimethylsulfonium): Response to Registration Letter Glyphosate Tolerant Soybeans, 20 pages.
1051510	2001, Touchdown (Glyphosate Trimethylsulfonium): Response to Registration Letter Glyphosate Tolerant Soybeans, 20 pages.
1051512	2000, Letter from Monsanto to PMRA allowing use of Monsanto's glyphosate data to support registration on use in glyphosate tolerant canola and soybeans.
1051513	2001, Glyphosate: Residue Levels in Glyphosate Tolerant Soybean from Trials Conducted in Canada during 2000, Syngenta Report# RJ 3155B.
1051514	2001, Glyphosate and Glyphosate-trimesium: Residue Levels in Glyphosate Tolerant Soybean from Trials Conducted in Canada during 2000, Syngenta Report# RJ 3152B.
1051515	2001, Glyphosate: Residue Levels in Glyphosate Tolerant Soybean from Trials Conducted in Canada during 2000, Syngenta Report# RJ 3176B.
1051516	1999, Glyphosate-trimesium: Residue Levels in Alfalfa and Clover from Trials Conducted in Canada (WRC-99-125). Report Series RR 99-055B. Unpublished study prepared by Zeneca, 56 pages.
1051520	2000, Glyphosate-Trimesium: Summary of Metabolism Studies in Livestock in Support of a Registration Amendment to Include Use in Glyphosate-Tolerant Soybeans, Zeneca Inc., Report# MERAUG3100A.
1051521	2000, Summary: Glyphosate-Trimesium: Summary of Glyphosate-Tolerant Soybean Metabolism Studies in Support of a Registration Amendment to Include Use in Glyphosate-Tolerant Soybeans, Zeneca Inc., Report# MERAUG3100B.
1051526	1994, The Nature of Residues of Orally Administered [Phosphonomethylene-14C] Glyphosate-Trimesium in Goat Tissues and Milk; Report Series RR 93-062B.
1051528	1994, Glyphosate Trimesium: Metabolism in Laying Hens following Dosing at 20 mg/kg in the Diet; Report# RJ 1606B.
1051529	1994, Glyphosate-Trimesium: Metabolism in Lactating Goats Following Dosing at 25 mg/kg in the Diet; Report# RJ 1608B.
1051530	1997, [14C-Trimethylsulfonium]Glyphosate-Trimesium: Nature of the Residue in Glyphosate-Tolerant Soybeans (WC-97-062), Zeneca Report# RR 97-029B INT, Volume 1 of 2.

1051531 1997, [14C-Trimethylsulfonium]Glyphosate-Trimesium: Nature of the Residue in Glyphosate-Tolerant Soybeans (WRC-97-061), Zeneca Report# RR 97-028B INT, Volume 2 of 2. 1051532 2000, Summary: Glyphosate-Trimesium: Summary of Relevant Food and Feed Residue Studies (Except Supervised Residue Trials) in Support of a Registration Amendment to Include Use in Glyphosate-Tolerant Soybeans. Summary of DACOs 7.2.1, 7.2.3, 7.3, 7.4.3, 7.4.6, and 7.5., Zeneca Report# MERAUG3100C. 1051532 2000, Summary: Glyphosate-Trimesium: Summary of Relevant Food and Feed Residue Studies (Except Supervised Residue Trials) in Support of a Registration Amendment to Include Use in Glyphosate-Tolerant Soybeans. Summary of DACOs 7.2.1, 7.2.3, 7.3, 7.4.3, 7.4.6, and 7.5., Zeneca Report# MERAUG3100C. 1051532 2000, Summary: Glyphosate-Trimesium: Summary of Relevant Food and Feed Residue Studies (Except Supervised Residue Trials) in Support of a Registration Amendment to Include Use in Glyphosate-Tolerant Soybeans. Summary of DACOs 7.2.1, 7.2.3, 7.3, 7.4.3, 7.4.6, and 7.5., Zeneca Report# MERAUG3100C. 1051532 2000, Summary: Glyphosate-Trimesium: Summary of Relevant Food and Feed Residue Studies (Except Supervised Residue Trials) in Support of a Registration Amendment to Include Use in Glyphosate-Tolerant Soybeans. Summary of DACOs 7.2.1, 7.2.3, 7.3, 7.4.3, 7.4.6, and 7.5., Zeneca Report# MERAUG3100C. 1051532 2000, Summary: Glyphosate-Trimesium: Summary of Relevant Food and Feed Residue Studies (Except Supervised Residue Trials) in Support of a Registration Amendment to Include Use in Glyphosate-Tolerant Soybeans. Summary of DACOs 7.2.1, 7.2.3, 7.3, 7.4.3, 7.4.6, and 7.5., Zeneca Report# MERAUG3100C. 1051533 2000, Summary: Glyphosate-Trimesium: Glyphosate-Trimesium: Review of Supervised Residue Trial Studies in Glyphosate-Tolerant Soybeans and a Rationale to Support a Waiver of Further Study, Zeneca Report# MERAUG3100D. 1071981 2002, Glyphosate - Residue Levels on Soybeans (Seed) from a Trial Conducted with Touchdown XP in Canada during 2001, Report# CER 1311/01, 288 pages. 2000, Summary: Metabolism of Glyphosate in Roundup Ready Sugar Beet, 1086622 Monsanto Company, Report# MSL-16247, 3 pages. 2001, Livestock Metabolism - Waiver Request: Roundup Ultra Herbicide on 1086623 Roundup Ready sugar beet. 1086624 2000, Metabolism of Glyphosate in Roundup Ready Sugar Beet, Report# MSL-16247, 209 pages. 2001, Summary: Magnitude of Glyphosate residues in Glyphosate-Tolerant 1093237

	Sugar Beet Raw Agricultural commodities, Report# MSL-14542.
1093239	1994, Analytical Method for Glyphosate and AMPA in Raw Agricultural Commodities, and their Processed Fractions, Report# NSL-14542, version 4; Protocol #: 96-63-R-1, Doc #: RES-008-90, 24 pages.
1093240 1093241	2001, Waiver Request: Food, Feed and Tobacco Residues Studies. USEPA Review: Glyphosate, Isopropylamine Salt and Mono-ammonium Salt on Glyphosate-Tolerant Sugar Beets; Evaluation of Residue Data and Analytical Methodology; MRID#s 443316-01 to 443316-03; DP# D238398.
1093243	1996, Residues of Glyphosate and AMPA in Beet Containing the Roundup Ready Gene, following Multiple Applications with MON 52276 Herbicide. Danish field Trial, 1995, Report# MLL-30454, R.D. No: 1384, 247 pages.
1095679	2001, Glyphosate-trimesium: Residue Levels in Lentils from a Trial Conducted in Canada in 2000 (WRC-00-099), Zeneca Report# RR 00-074B, 274 pages.
1095680	2001, Glyphosate-trimesium: Final Report Glyphosate-trimesium: Residue Levels in Tame Oats from Trials Conducted in Canada in 2000 (WRC-00-097), Report# RR 00-072B, 447 pages.
1095681	2001, Touchdown (Glyphosate Trimethylsulfonium) Response to Registration Letter Re: Registration on – Soybeans.
1095682	2001, Glyphosate-trimesium: Residue Levels in Non-Glyphosate Tolerant Soybean from Trials Conducted in Canada during 2000, Report# RJ 3154B, 40 pages.
1095683	Touchdown Herbicides: Clarification Response, 2002-04-04, 7 pages.
1095684	2001, Touchdown (Glyphosate-Trimethylsulfonium) Response to Registration Letter Re: Registration on - Oats, Flax and Lentils, 8 pages.
1095685	2001, Glyphosate-trimesium: Residue Levels in Flax/solin from Trials Conducted in Canada During 1998, Report# RJ 3089B.
1095686	2001, Glyphosate-trimesium: Residue Levels in Tame Oats from Trials Conducted in Canada during 1998, Report# RJ3088B.
1095687	2001, Glyphosate-trimesium: Residue Levels in Flax From a Trial Conducted in Canada in 2000 (WRC-00-098), Report# RR 00-073B, 280 pages.
1136362	1993, Glyphosate Residues in Alfalfa Hay Following Preharvest Treatments with Roundup Herbicide in Canada During the 1992 Growing Season, Report# MSL 12617.
1136714	1988, Germination Studies Following Preharvest Roundup Applications in Wheat, Corn and Soybeans: Viability and Vigor Study Preharvest Wheat, Monsanto Study # H83-13-58, 61, 77.
1136725	1979, Germination Study of Seed from Corn Desiccated with Roundup, Study # H78-13-48; 54.
1136736	1978, Germination Study of Soybeans Desiccated with Roundup, Monsanto Study # H78-13-45.

1136747	1990, Glyphosate Residues in Canadian Wheat Grain and Straw Following Preharvest Application of Roundup Herbicide – Final Report; Report# MSL-9979.
1142081	1986, Experiments on treated and untreated barley with glyphosate – Beer brewing tests of four malt samples, Report# A 86. 330/250722; Analysis # B85-0722.
1145559	1989, The nature of the residues of orally administered [phosphonomethyl-14C]ICIA0224 in tissues and milk of lactating goats (WRC-89-202), ICI Americas Co., Study# PMS-136, Report Series RR 89-005B.
1145560	1989, The nature of the residues of orally administered [phosphonomethyl-14C]ICIA0224 in tissues and milk of lactating goats (WRC-89-201), ICI Americas, Inc. Study# PMS-135, Report Series RR 89-004B.
1145561	1989, ICIA 0224: Metabolism on Wheat Following a Pre-harvest Foliar Spray, Report# RJ 0778B.
1145563 1145565	1990, ICIA 0224: Uptake and Metabolism in Grape-Vines, Report# RJ0815B. 1985, The Nature of the Residues of SC-0224 in Citrus, Report# PMS-158R; MRC-86-08.
1145566	1989, The nature of the residues of orally administered [phosphono-methyl-14C]ICIA0224 in tissues and eggs of laying hens (WRC-89-204), ICI Americas Inc., Study# PMS-141, Report Series RR 89-007B.
1145567	1989, The nature of the residues of orally administered [trimethyl-sulfonium-14C]ICIA0224 in tissues and eggs of laying hens (WRC-89-203), Stauffer Chemical Company, Study# PMS-139, Report Series RR 89-006B.
1146703 1148158	1985, Residue Analytical Method: Determination of SC-0224 cation residues in crops, water, and soil by gas chromatography, Report# RRC 85-33. Fate of Isopropylamine Following Preharvest Treatment with Roundup Herbicide; Residue levels in canola, flax, barley, wheat, soybean grain, field peas and lentil seeds, Monsanto Company.
1148769	1993, Détermination des résidus de glyphosate et de son métabolite I'AMPA dans des échantillons de pailles et de grains de céréales traitées avec Glistar en France en 1992, Rapport d'Étude Analytique No. RF2052.
1149017	1994, Nature of Glyphosate Residues in Roundup Herbicide Tolerant Canola, Report# MSL-13318, Final Report, Volume 3 of 3, 319 pages.
1149029	1994, Glyphosate Residues in Roundup Tolerant Canola Raw Agricultural Commodities (1993), Report# MSL13265, Final Report, Volume 2 of 3, 158 pages.
1149040	1994, Glyphosate Residues in Canadian Canola Raw Agricultural Commodities and Processed Canola Fractions, Final Report, Report# MS-12781, Volume 1 of 3, 237 pages.

1149866	1990, The Analysis of Glyphosate and AMPA in Dry Beans Using Column Switching-HPLC and Post Column Derivatization Techniques, Report# D338.REP, 10-89- D338.
1156309 1156527	1988, Glyphosate – Magnitude of Residue on Cranberry, IR-4 Project# 3505. 1994, Addendum to MSL-13265; Glyphosate Residues in Roundup Tolerant Canola Raw Agricultural Commodities (1993), Report# MSL-13800, 70 pages.
1156602	1994, Addendum to MSL-12781: Glyphosate Residues in Canadian Canola Raw Agricultural Commodities and Processed Canola Fractions (1992), Report# MSL-13799, 89 pages.
1158478	Residue Summaries: Additional Residue Data to Support the Registration of Preharvest Applications of Roundup Herbicide in Oats (Canadian Trials).
1158489	1995, Additional Residue Data to Support the Registration of Preharvest Applications of Roundup Herbicide in Oats, R.D.# 143 C (Canadian Trial Results).
1159941	Residue Data to Support the Registration of Preharvest Applications of Roundup Herbicide in Oats, R.D.# 137 C, Submission Date: July 22, 1994, 134 pages.
1160357	1988, Petition Amending the Tolerance for Glyphosate in Asparagus, Project# 4, Volume 1 of 2. 1988, Glyphosate - Magnitude of Residue on Asparagus; Report# IR-4 PR
	3212, Volume 2 of 2 (submitted in support of Minor Use Submission# 93-514, Roundup).
1160358	1986, Performance and Residue Data to Support a Label Amendment for Roundup Herbicide; Project # IR-4 PR 1768; Glyphosate/Asparagus (Spot Treatment/PR 1768/WA Only (submitted in support of Minor Use Submission# 93-514).
1161804	1994, (14C)-Glyphosate: Absorption, Distribution, Metabolism And Excretion Following Repeated Oral Administration to the Dairy Goat. Final Report, Report# 676/9-1011.
1161806	1994, (14C)-Glyphosate: Distribution, Metabolism And Excretion Following Repeated Oral Administration to the Laying Hen. Final Report, Report# 676/8-1011.
1161823	Glyphosate Plant Metabolism: A Review of Literature, 1995.
1161824	Glyphosate Plant Metabolism: Bibliography prepared for Cheminova Agro A/S, April 12, 1995.
1162496	1994, Touchdown: Processing Study for Residues of Glyphosate-Trimesium on Wheat and Magnitude of the Residue in Wheat Aspirated Grain Fractions (WRC-94-066); Report# RR94-041B.
1162497	1994, Touchdown: Magnitude of the Residue of Glyphosate-Trimesium on Wheat from Trials Conducted in The USA during 1992, 1993, and 1994 (WRC-94-109), Report# RR 94-066B.

1166097	1995, Touchdown: Determination of Residues of the Trimethylsufonium Cation in Agricultural Crops by Gas Chromatography Report# RR 93-105B.
1166098	1995, Touchdown: Determination of Glyphosate [N-(phosphonomethyl)glycine] in Crops by Gas Chromatography and Mass-Selective Detection, Report# RR 92-042B.
1166099	Glyphosate-Trimesium: Residue Levels in Spring Wheat from Trials Carried Out in Canada during 1995, Report# RJ 2087B.
1166412	1996, Residue Data in Support of Registration of Roundup Herbicide for Weed Control in Roundup Ready Soybeans, R.D.# 158 C.
1169316	Glyfos vs. Roundup: Bridging Document – Level of Residues of Glyphosate Following a Preharvest Application, May 1996.
1169318	Glyfos Pre-harvest Use in Canada (May 1996): Statistical Analysis: Side by Side Cereal Trials in Germany and Pre-harvest Cereal Trials in UK.
1169319	Glyfos Pre-harvest Use in Canada (May 1996): Comparison of Canadian Climate and Actual Climate at Trial Sites in Germany and UK.
1169321	Glyfos Pre-harvest Use in Canada (May 1996): Summary of Field Trials - UK and German Cereals.
1169322	Glyfos Pre-harvest Use in Canada (May 1996): Summary of Field Trials – Other Crops.
1169323	Glyfos Pre-harvest Use in Canada (May 1996): Summary of Analytical Methods (Residues Overview of Glyfos: Method of Analysis; Residue Trials Conducted in Great Britain and Portugal; Residue Trials Conducted in Germany).
1169324	Glyfos Preharvest Use in Canada (May 1996) - Bridging Residue Data for Glyfos Preharvest: List of References for CHA Reports 1- 67.
1169325	Glyfos Preharvest Use in Canada (May 1996) - Bridging Residue Data for Glyfos Preharvest: Schultz H. (1992) Determination of the Residues of Glyphosate and AMPA in Cereals (SAG 539 00), Study Project# RCC Project 27S837.
1169326	Glyfos Preharvest Use in Canada (May 1996) - Bridging Residue Data for Glyfos Preharvest: Schultz H. (1992) Determination of the Residues of Glyphosate and AMPA in Cereals, Study# IF-94/01239-01.
1169327	Glyfos Preharvest Use in Canada (May 1996) - Bridging Residue Data for Glyfos Preharvest: Schultz H. (1992) Determination of the Residues of Glyphosate and AMPA in Cereals, Study# IF-93/13831-01.
1171477	EU Review: 91/414/EEC: Review of Glyphosate-trimesium under regulation 3600/92. Document M-II, Section 4: Residues in or on treated products, food or feed. 12/12/94.

1172581	Glyfos Preharvest Use in Canada: Crop Residue Data: 1996, Glyphosate Residues in Wheat following Pre-Harvest Application of Roundup and Glyfos in Canada 1996 (Field Part), Cheminova Agro A/S. Project No.: CAN.R.01. 1997, Glyphosate Residues in Barley following Pre-Harvest Application of Roundup and Glyfos in Canada 1996 (Field Part), Cheminova Agro A/S, Project No.: CAN.R.02. 1997, Glyphosate Residues in Barley and Wheat following Pre-Harvest Application of Roundup and Glyfos in Canada 1996 (Analytical Part), Institut Fresenius, Project No.: IF-96/23606-00.
1175735	MON77175: Temporal Residue Trial Study – Request for Waiver, January 29, 1998.
1175739	1998, Additional Residue Data to Support the Registration of MON77175 in Wheat and Peas; Report# RD 197 C.
1175748	1997, Residue Data to Support the Registration of MON77175 on Wheat and Peas; Report# RD 175 C.
1176466	1998, LX1146-02 (Glyphosate Technical) Confined Rotational Crop Study on Lettuce, Radish, and Wheat in California, LANDIS Protocol# 1651-91-146-01-09B-17; PHARMACO Project# 91233/9028, 175 pages. Refer to PMRA Memo under PMRA# 1608831.
1179872	1998, The Metabolism of Glyphosate in Non-Tolerant And Tolerant Plants, Report# RD 203 C, 44 pages.
1181122	1998, Petition Amending the Tolerance for Glyphosate in Asparagus, Volume 1 of 2, IR-4.
1181123	1998, Petition Amending the Tolerance for Glyphosate in Asparagus, Volume 2 of 2, IR-4.
1181124	1978, Glyphosate Residues in <i>Asparagus officinalis</i> Samples Following Roundup Application. Residue Report# A26.
1181126	Information to Support Label Amendment Request for Use of Roundup in Asparagus and Application for Tolerance for Glyphosate in or on Asparagus, August 13, 1998; Includes Special Report# MSL-0241.
1181444	1997, Magnitude of Glyphosate Residues in Glyphosate-Tolerant Sugar Beet Raw Agricultural Commodities, Report# MSL-14542, RD 1384, 404 pages.
1181555	1976, The Metabolism of CP 67573 in Sugar Beets, Final Report, Report# 394, 24 pages.
1182504	1974, The Metabolism of CP67573 in Soybeans, Cotton, Wheat and Corn, Special Report# 334.
1182510 1182519	1974, Determination of Residues in Meat, Milk and Eggs; Special Report# 334. 1973, Milk and Tissue Residue Study with N-(phosphonomethyl)glycine (CP67573) in the Cow; Special Report# 334.

1182537	1974, Information to support the establishment of permanent tolerances and label registration for the use of Roundup as a preplant herbicide on corn (all types), soybeans, wheat and other small grains. Section E: Residue Removal + Section F: Proposed tolerances + Section G: Summary and conclusions (reasonable grounds in support of the petition for residue tolerance); Special Report# 334.
1183275	Summary (1997): Glyphosate-trimesium: Residue Studies: Residue levels in soybeans from trials carried out in Canada during 1995; Magnitude of residues on soybeans in the U.S.; Summary of residue table, Residues in common dry beans Canada 1995; Residue in dried shelled peas and beans U.S.; processing soybeans Mississippi, and table of contents.
1183277	1997, Glyphosate-trimesium: Residue Levels in Soybeans from Trials carried out in Canada during 1995, Report# RJ2359B.
1183278	1997, Glyphosate-Trimesium: Magnitude of the Residue on Soybeans from Trials Conducted in the United States (WRC-97-027), Report# RR 97-009B INT.
1183279	1997, Glyphosate-trimesium: Residue Levels in Common Drybeans from Trials carried out in Canada during 1995, Report# RJ 2343B.
1183280	1997, Glyphosate-trimesium: Magnitude of the Residue Study on Dried Shelled Peas and Beans from Trials Conducted in the United States, Report# RR 97-015B.
1183282	1997, Glyphosate-trimesium: Processing Study on Soybeans from a Trial Conducted in Mississippi (WRC-97-023), Report# RR 97-009B.
1183402	Summary (1995): Glyphosate-trimesium: Residue levels in screened barley grain, malt and beer samples generated by BRF International (Technical Letter); Residue levels in processed canola fractions, field peas, spring canola, spring barley, 10/6/95. Report #s 94JH286/02; TMJ 3826B; RJ 2170B; RJ 2315B; RJ 2183B; RJ 2325B; RJ 2119B; RJ2311B.
1183403	1997, Glyphosate-Trimesium: Residue Levels in Field Peas from Trials carried out in Canada during 1995, Report# RJ 2170B.
1183404	1997, Residue Levels in Field Peas from Trials carried out in Canada during 1996, Report# RJ 2315B.
1183405	1996, Glyphosate-Trimesium: Residue Levels in Spring Canola from Trials carried out in Canada during 1995, Report# RJ 2183B.
1183406	1997, Residue Levels in Spring Canola from Trials carried out in Canada during 1995, Report# RJ 2325B.
1183707	1996, Glyphosate-Trimesium: Residue Levels in Spring Barley from Trials carried out in Canada during 1995, Report# RJ 2119B.
1183708	1997, Glyphosate-Trimesium Storage Stability of Residues of N-(phosphonomethyl) glycine and Trimethylsulphonium Cation in Coffee Stored Frozen at < -18C, Report# RJ 2256B.
1183710	1992, Touchdown: Magnitude-of-the-Residue Study on Grapefruits, Lemons and Oranges (WRC-91-199), Report# RR 91-099B.

1183711	1992, Touchdown: Magnitude-of-the-Residue Study on Grapes (WRC-92-019), Report# RR 92-015B.
1183718	1997, Glyphosate-Trimesium: Residue Levels in Spring Barley from Trials carried out in Canada during 1996, Report# RJ 2311B.
1183740	1997, Glyphosate-Trimesium: Residue Levels in Processed Canola Fractions, Report# TMJ 3826B.
1183752	Summaries (1998): Letter addressing data deficiencies: freezer storage stability tests and supervised residue studies in field peas and spring barley and storage stability of residues in crop matrices (barley, oats, lentils, canola, peas, soybean, dry bean, forages and flax), 4/21/98 and 4/30/98.
1183752	Summary (1998): Letter addressing data deficiencies: freezer storage stability tests and supervised residue studies in field peas and spring barley and storage stability of residues in crop matrices (barley, oats, lentils, canola, peas, soybean, dry bean, forages and flax), 4/21/98 and 4/30/98.
1183763	1989, ICIA 0224 - Storage Stability Study: Crops Storage Stability Validation for ICIA 0224 in Raw Agricultural Commodities, Study # WRC 89-22.
1183766	1996, Glyphosate-trimesium: Storage Stability of Residues of N-(phosphonomethyl)glycine and Trimethylsulphonium Cation in Banana, Report# RJ 2161B.
1183767	1995, Glyphosate-trimesium: Storage Stability Study of Residues of N-(phosphonomethyl)glycine (PMG) and Trimethylsulphonium Cation (TMS) (both derided from Glyphosate-trimesium) in Processed Fractions of Winter Wheat and Common Oats, Report# RJ 2030B.
1183768	1995, Glyphosate-trimesium: Storage Stability Study of Residues of N-(phosphonomethyl)glycine (PMG) and Trimethylsulphonium Cation (TMS+) (both derived from Glyphosate-trimesium) in Winter Wheat Grain and Grass, Report# RJ 1914B.
1184003	1998, Glyphosate-trimesium: Residue Levels in Flax/Solin from Trials carried out in Canada during 1997, Report# RJ 2477B.
1184005	1998, Glyphosate-trimesium: Residue Levels in Flax from Trials carried out in Canada during 1995, Report# RJ 2430B.
1184007	1997, Glyphosate-trimesium: Residue Levels in Lentils from Trials carried out in Canada during 1995, Report# RJ 2146B.
1184008	1998, Glyphosate-trimesium: Residue Levels in Lentils from Trials carried out in Canada during 1997, Report# RJ 2476B.
1184009	1997, Glyphosate-trimesium: Residue Levels in Tame Oats from Trials carried out in Canada during 1996, Report# RJ 2398B.
1184010	1998, Glyphosate-trimesium: Residue Levels in Tame Oats from Trials carried out in Canada during 1997, Report# RJ 2475B.

1184018	Summary of previously submitted data to address data requirements for DACO 7.1, 7.2.1, 7.4.1, and 7.4.2 – Crop Residues; includes a Table - "Summary of Soybean Residue Data for Trials including a late Post-emergent Treatment".
1184024	Summary of previously submitted data to address data requirements for DACO 7.1, 7.2.1, 7.4.1, 7.4.2 – Crop Residues.
1184296	1998, Summary: Magnitude of Glyphosate Residues in Roundup Ready Corn Raw Agricultural Commodities in Canada, Report# MSL-14691.
1184297	1998, Magnitude of Glyphosate Residues in Roundup Ready Corn Raw Agricultural Commodities in Canada, Report# MSL-14691, Supervised Residue Trial Analytical Methodology, 104 pages.
1184298	1998, Appendix 3 of Report# MSL-14691: Magnitude of Glyphosate Residues in Glyphosate-Tolerant Corn Raw Agricultural Commodities in Canada; incl. Study# 96-63-R-2 (1996), 179 pages.
1184299	Temporal Residue Trial Data: Residues of Glyphosate and AMPA in Treatment 4 GA21 Corn Forage and Corn Grain Decline Samples - 1997 Trials, March 6, 1998.
1184300	1998, Tables from Report# MSL-14691: Magnitude of Glyphosate Residues in Roundup Ready Corn Raw Agricultural Commodities in Canada, 4 pages.
1184301	1998, Tables from Report# MSL-14990: Magnitude of Glyphosate Residues in Roundup Ready Corn Raw Agricultural Commodities in the U.S. following Topical Application of Roundup Ultra Herbicide, 7 pages.
1184302	1996, Tables from Report# MSL-13882: Magnitude of Glyphosate Residues in Glyphosate-Tolerant Corn Raw Agricultural Commodities, 10 pages.
1184306	1998, Magnitude of Glyphosate Residues in Roundup Ready Corn Raw Agricultural Commodities in the U.S. following Topical Application of Roundup Ultra Herbicide, Final Report, Report# MSL-14990, Volume 2 of 2, 661 pages.
1184338	1999, Magnitude of Glyphosate Residues in Roundup Ready Wheat Raw Agricultural Commodities and Processed Commodities Following Topical Applications of Roundup Ultra Herbicide, DRAFT, Report# 99-63-R-2, 34 pages.
1184338	1999, Magnitude of Glyphosate Residues in Roundup Ready Wheat Raw Agricultural Commodities and Processed Commodities Following Topical Applications of Roundup Ultra Herbicide, DRAFT, Report# 99-63-R-2, 34 pages.
1184698	1974, Residue Study with 75% CP67573 XHB-87 AND 25% CP50435 XHD-115 in White Leghorn Chickens, Monsanto Company.
1184714	1973, Meat Residue Study with CP67573 and CP50435 in Crossbred Swine, Monsanto Company.
1184725	1973, Milk and Meat Residue Study with CP67573 and CP50435 in Dairy Cattle, Monsanto Company.

1184736	1973, Milk and Tissue Residue Study with N-(phosphonomethyl)glycine (CP67573) in the Cow, Monsanto Company.
1184822	1977, Residue Studies of N-(phosphonomethyl)glycine: N-nitrosoglyphosate; Interim Report: Toxicology, Crop Residue and Metabolism Studies of N-(phosphonomethyl)-glycine: N-nitrosoglyphosate; Special Report# 478.
1184823	1976, Crop Metabolism Studies of N-(phosphonomethyl)glycine: N-nitrosoglyphosate. Interim Report, Report# 477: Toxicology, Crop Residue and Metabolism Studies of N-(phosphonomethyl)glycine: N-nitrosoglyphosate, Special Report# 478.
1184857	1979, Glyphosate Residues in Potatoes Following Pre-emergent Treatment with Roundup Herbicide; Final Report, Report# MSL-0677; Information to support the use of Roundup (13644 PCP Act) as a preplant treatment on potatoes and sugar beets.
1184858	1979, Glyphosate Residues in Sugar Beets Following Pre-emergent Treatment with Roundup Herbicide; Final Report, Report# MSL-0690; Information to support the use of Roundup (13644 PCP Act) as a preplant treatment on potatoes and sugar beets.
1184868	1974, Final Report on CP67563: Residue and Metabolism, Part 21: Determination of CP67573 and CP50435 Residues in Grapes; Agricultural Research Report# 337; Information to support the establishment of permanent tolerances and label registration of Roundup for weed control in grapes.
1184869	1974, Final Report on CP67573, Residue and Metabolism, Part 20: The Metabolism of CP67573 in Grape Plants. Agricultural research Report# 335; Information to support the establishment of permanent tolerances and label registration of Roundup for weed control in grapes; Special Report# 340.
1184871	Section F: Proposed Tolerance for CP67573, N-(phosphonomethyl)glycine (Roundup). Information to support the establishment of permanent tolerances and label registration of Roundup for weed control in grapes; Special Report# 340.
1184876	Residues of Roundup (CP67573) and Roundup metabolite (CP50435) in barley forage, straw, barley grain, oat forage, straw, and oat grain using a single preemergent application.
1184887	1974, Final Report on CP67573, Residue and Metabolism Part 17: Determination of crop residues in corn, wheat, soybeans, small grains, soil and water; Agricultural Research Report No. 325; Special Report# 334.
1184888	1974, Final Report on CP67573, Residue and Metabolism, Part 10: The Metabolism of CP67573 in Soybeans, Cotton, Wheat and Corn; Information to support the establishment of permanent tolerances and label registration for the use of Roundup as a preplant herbicide on corn (all types), soybeans, wheat and other small grains; Agricultural Research Report# 304; Special Report# 334.

1184915	1974, Summary of CP67573 (Roundup) Residue Studies in Crops, Animals, Soil, Water; Information to support the establishment of permanent tolerances and label registration for the use of Roundup as a preplant herbicide on corn (all types), soybeans, wheat and other small grains; Special Report# 334.
1184920	1979, A Short Residue Method for Glyphosate Active Ingredient in Roundup Herbicide; the short method for glyphosate has been evaluated in the following crops: oranges, lemons + soybean (grain) + soybean (hay) + rice (grain) + pecans + grapes + tomatoes + lettuce + asparagus + avocados and in environmental water: Sphagnum Bog water + Day Lake water.
1184921	Glyphosate Residue in Pome Fruits, November 15, 1977.
1184924	1974, Final Report on CP67573, Residue and Metabolism, Part 18: Determination of residues in meat, milk and eggs; Agricultural Research Report# 326; Information to support the establishment of permanent tolerances and label registration for the use of Roundup as a preplant herbicide on corn (all types), soybeans, wheat and other small grains, Conkin R. et al.; Special Report# 334.
1184926	1974, Proposed Tolerances for CP67573, N-(phosphonomethyl)glycine (Roundup). Information to support the establishment of permanent tolerances and label registration for the use of Roundup as a preplant herbicide on corn (all types), soybeans, wheat and other small grains, Conkin R. et al.; Special Report# 334.
1184935	1973, Milk and Tissue Residue Study with N-(phosphonomethyl)glycine (CP67573) in the Cow. Information to support the establishment of permanent tolerances and label registration for the use of Roundup as a preplant herbicide on corn (all types), soybeans, wheat and other small grains, Conkin R. et al.; Special Report# 334.
1184956	1974, Summary of CP67573 Metabolism Studies in Plants and Animals: Information to support the establishment of permanent tolerances and label registration for the use of Roundup as a preplant herbicide on corn (all types), soybeans, wheat and other small grains; Special Report# 334.
1184956	1974, Summary of CP67573 Metabolism Studies in Plants and Animals: Information to support the establishment of permanent tolerances and label registration for the use of Roundup as a preplant herbicide on corn (all types), soybeans, wheat and other small grains; Special Report# 334.
1188502	1997, Residue Analytical Method for the Determination of the Trimethylsulfonium Cation of Glyphosate-trimesium in Crops, Zeneca Agrochemicals, Report# SOP RAM 299/01.
1194109	Waiver Request - No data were provided for residue review since the surfactant is an alkyl amine ethoxylate, substantially similar to those currently used in glyphosate registered products; no significant difference in the fate or magnitude of the residues of glyphosate resulting from the application of MON 77569 are expected, and all resulting residues are expected to be within currently established limits.

1195776	1996, Residues of Glyphosate and AMPA in Beet Containing the Roundup Ready Gene, following Multiple Applications with MON 52276 Herbicide, UK Field Trials, 1995, Report# MLL-30453; RD 1384, 295 pages.
1199094	Summary: Glyphosate residues in cranberries.
1199095	Crop residue data: Cranberry fruit, 1978.
1199096	Crop residue data: Cranberry fruit, 1980.
1199097	Crop residue data: Cranberry fruit, 1979.
1199098	Residue Analysis: Cranberry fruit, 1981.
1213191	2002, Comprehensive Data Summaries: Tier II Summary: Metabolism Data, DACO Part 6, Glyphosate Acid, 18 pages.
1213191	2002, Comprehensive Data Summaries: Tier II Summary: Metabolism Data, DACO Part 6, Glyphosate Acid, 18 pages.
1213192	1994, [14C-PMG] Glyphosate-Trimesium: Nature of the Residue in Tissues and Eggs of Laying Hens (WRC-93-089); Report Series RR 93-064B.
1213194	1994, The Nature of Residues of Orally Administered [Phosphonomethylene-14C] Glyphosate-Trimesium in Goat Tissues and Milk (WRC-93-088); Report Series RR 93-062B.
1213195	1999, Touchdown: Determination of Glyphosate N-(phosphonomethyl)glycine and Aminomethylphosphonic Acid in Animal Products by Gas Chromatography and Mass-Selective Detection (a Revised Method), Report# RR 93-104B RES ADD1, 94 pages.
1213196	1992, [14C-Anion] ICIA0224 - Nature of the Residue: Soybeans (WRC-91-189), Unpublished study prepared by ICI Western Research Center, Report# 6.3-1; RR 91-092B, PMS 304, 82 pages.
1213197	1991, Glyphosate-Trimesium: Uptake and Metabolism in USA Grape Vines, Unpublished study prepared by ICI Jealott's Hill Research Center, Report# 6.3-2, RJ 1002B, 105 pages.
1213198	1990, ICIA0224: Uptake and Metabolism in Grape Vines, Report# 6.3-3, RJ 0815B.
1213199	1989, ICIA0224: Metabolism on Wheat Following a Pre-Harvest Foliar Spray, Report# 6.3-4, RJ 0778B.
1224458	1985, Glyphosate Residues in Canadian Wheat and Barley following preharvest application with Roundup Herbicide, Report# MSL-5103.
1224459	1984, Glyphosate Residues in Wheat and Wheat grain milling/fractionation products following preharvest application with Roundup Herbicide, Report# MSL-3677.
1224459	1984, Glyphosate Residues in Wheat and Wheat grain milling/fractionation products following preharvest application with Roundup Herbicide, Report# MSL-3677.

1224460	1984, Residual Aminomethylphosphonic Acid (AMPA) in Preharvest Roundup Herbicide Treated Crops, Ref. # R 10293.
1224461	1983, Residue Analysis for Glyphosate and AMPA in Brassica Seed Crops and Processed Fractions following preharvest Roundup Herbicide treatments, Report# MLL 30.104.
1224461	1983, Residue Analysis for Glyphosate and AMPA in Brassica Seed Crops and Processed Fractions following preharvest Roundup Herbicide treatments, Report# MLL 30.104.
1224462	1986, Glyphosate residues in Roundup herbicide preharvest treated cereals, rapeseed, beans, peas, grass, hay and silage, Report# MLL 30.155 (Volume 1 of 2).
1224463	1986, Glyphosate residues in Roundup herbicide preharvest treated cereals, rapeseed, beans, peas, grass, hay and silage, report# MLL 30.155 (Volume 2 of 2).
1224464	1983, Glyphosate residues in beans following Roundup herbicide preharvest application, Report# MLL 30.109.
1224466	1988, Glyphosate Residues in Canadian Soybeans, Report# MSL-8120.
1224467	1987, Glyphosate residues in processed fractions obtained from preharvest
1224407	Roundup herbicide treated wheat, barley and oat, Report# MLL 30.179.
1224469	1981, Residual glyphosate in processed wheat grains following a preharvest application of Roundup herbicide in the United Kingdom, Report# MLL 30 069.
1224470	1981, Residual glyphosate in processed barley grains following a preharvest application of Roundup herbicide in the United Kingdom, Report# MLL 30 070.
1224471	1988, Uptake and persistence of the herbicide glyphosate (Roundup) in fruit of wild blueberry and red raspberry, Canadian Forestry Service Program of Research by the Universities in Forestry, DSS Contract # 01K38-5-0023.
1224472	Glyphosate Residues in Forage Legumes and Grasses Following Pre-emergent Treatment with Roundup Herbicide; Monsanto Company.
1224473	1976, Glyphosate Residues in Green and dry Alfalfa following pre-emergent treatment with Roundup herbicide, Report# 428.
1224474	1976, Glyphosate Residues in sugar beets following pre-emergent treatment with Roundup herbicide, Report# 430.
1224476	1976, Glyphosate residues in nuts following post directed treatments with Roundup herbicide, Report# 442.
1224477	1977, Glyphosate residues in seed, pod, leafy and root crop vegetables following pre-emergent treatment with Roundup herbicide, Report# 470.
1224478	1986, Information to support the use of Roundup herbicide applied preharvest to soybeans with glyphosate residue in soybeans and soybean fractions, Report# MSL-4671 (Part 1).

1224478	1986, Information to support the use of Roundup herbicide applied preharvest to soybeans with glyphosate residue in soybeans and soybean fractions, Report# MSL-4671 (Part 1).
1224712	1986, Information to support the use of Roundup herbicide applied preharvest to soybeans with glyphosate residue in soybeans and soybean fractions, Report# MSL-4671 (Part 2).
1224712	1986, Information to support the use of Roundup herbicide applied preharvest to soybeans with glyphosate residue in soybeans and soybean fractions, Report# MSL-4671 (Part 2).
1229171	1989, Glyphosate and AMPA Residues in Canadian Canola and Flax following preharvest applications of Roundup herbicide, Report# MSL-9049.
1229281	1989, Glyphosate Residues in Wheat grain and Straw after Preharvest Treatment with Roundup Herbicide (Addendum), Report# MSL-8959.
1230385	1989, Glyphosate Residues in Canadian barley grain and straw following preharvest application of Roundup herbicide, Report# MSL-9458.
1230386	1989, Glyphosate and AMPA residues in Canadian field peas and lentils following preharvest applications of Roundup herbicide, Report# MSL-9398.
1237190	1989, Metabolism of [14C-Cation] ICIA 0224 in Corn (WRC-89-143), Report# RR 89-011B.
1237192	1989, Metabolism of [14C-Anion] ICIA 0224 in Corn (WRC-89-142), Report# RR 89-010B.
1237193	1986, SC-0224 [14C-TMS] – Nature of the Residue: Soybeans, Lab# PMS-221, Project# MRC-86-14.
1237194	1986, SC-0224 [14C]CAP (Anion), Nature of the Residue: Soybeans, Lab# PMS-222, Project# MRC-86-16.
1241185	1997, Determination of Residues of YRC 2894 480 SC Following Spray Application on Apple (Fruit, Juice, Pomace, Sauce, Fruit washed, Fruit dried) in Italy, Report# PF-E/MR; RA-3063/95.
1241232	1997, Determination of Residues of YRC 2894 480 SC Following Spray Application on Apple (Fruit, Juice, Pomace, Sauce, Fruit, washed, Fruit, dried) in the Federal Republic of Germany, Report# PF-E/MR; RA-3062/95.
1249914	1984, Glyphosate Residues in Tomato Fruit from Canada following Pre-Plant Treatment with Roundup, Report# MSL-4425.
1249915	HPLC-Fluorometric Method for the Analysis of Glyphosate and Aminomethylphosphonic Acid in Tomatoes, Monsanto Company, 22 pages.
1255946	USEPA Review: Residue data submitted in support of minor use of Roundup/Roundup Dry/Roundup Transorb to control weeds on sugar beets; USEPA Memo, 8/26/97.

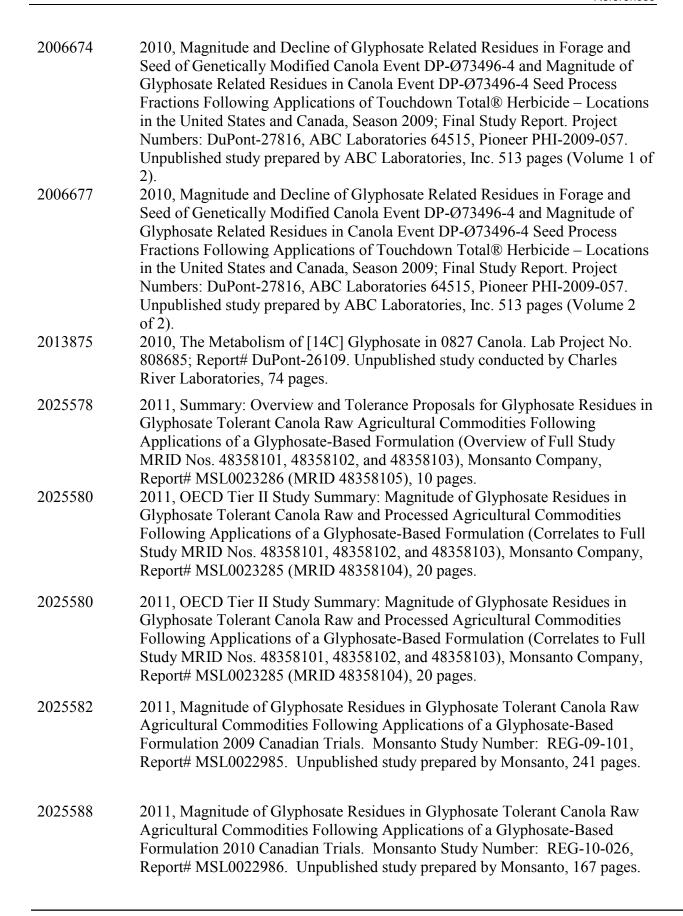
1325636	2005, Magnitude of Glyphosate Residues in Roundup Ready Sugar Beet Raw Agricultural Commodities Following Applications of a Glyphosate-Based Formulation, Canada Trials, Report# MSL-19260.
1367768	Request for FREAS Comment on Glyphosate Residues in Roundup Ready® Alfalfa, Monsanto Canada Inc., 3 pages.
1367769	Summary: Glyphosate residue in/on alfalfa hay as a result of the pre-harvest application of Roundup herbicide, Monsanto Canada Inc., Report# MSL-12617, 2 pages.
1380219	2006, Tier II Summary: Environmental Chemistry and Fate Data. Includes Appendix 1-4: Glyphosate Acid Technical Herbicide – Physical and Chemical Properties of Pure Material, Syngenta Crop Protection Canada, Inc., 2/28/06, 125 pages, unpublished.
1407428	Summary: Food, feed and tobacco residue studies to support use of Roundup WeatherMax With Transorb 2 Technology Liquid Herbicide in Roundup Ready2 Yield soybeans for control of alfalfa and bromegrass and suppression of field horsetail, Sub# 2007-3205, 06-Apr-2007.
1443091	2007, Magnitude of Glyphosate Residues in Roundup Ready® Soybean Raw Agricultural Commodities Following Sequential Applications of a Glyphosate-Based Formulation at the V3 and R1-R2 Growth Stages, Monsanto Company, Report# MSL-0020883, 660 pages.
1552809	2007, Analytical Method for the Determination of N-acetylglyphosate and Other Analytes in Various Animal Matrices Using LC/MS/MS. Project Identification No. DuPont-20009. Unpublished study prepared by DuPont, 96 pages.
1552811	2007, Independent Laboratory Validation of DuPont-15444, "Analytical Method for the Determination of Glyphosate and Relevant Metabolite Residues in Various Crop Matrices Using LC/MS/MS"; Report# DuPont-21313. Unpublished study prepared by DuPont, 101 pages.
1552814	2007, Independent Laboratory Validation of DuPont-20009, "Analytical Method for the Determination of N-Acetylglyphosate and other Analytes in Various Animal Matrices Using LC/MS/MS." Report# DuPont-21372. Unpublished study prepared by DuPont, 172 pages.
1552816	2007, Method Assessment and Validation of PAM Multi-Residue Method for the Determination of N-acetylglyphosate. Report# DuPont-21373. Unpublished study prepared by DuPont, 84 pages.
1552818	2007, The Metabolism of [14C]Glyphosate in gat/gm-hra (DP-356Ø43-5, PHP20163a) Soybeans. Study No. DuPont-19530. Unpublished study prepared by E.I. du Pont de Nemours and Company, 86 pages.

1552819 2007, Metabolism of [14C]-N-Acetylglyphosate (IN-MCX20) in Laying Hen. Study No. DuPont-19795. Unpublished study prepared by E.I. du Pont de Nemours and Company, 73 pages. 1552821 2007, Metabolism of [14C]-N-Acetylglyphosate (IN-MCX20) in the Lactating Goat. Study No. DuPont-19796. Unpublished study prepared by E.I. du Pont de Nemours and Company, 82 pages. 2007, Magnitude of Residues of N-Acetylglyphosate and Degradates in Laying 1552822 Hen Tissues and Eggs. Unpublished study prepared by E.I. DuPont de Nemours and Company. Study Number: DuPont-20088, 227 pages. 1552825 2007, Magnitude of Residues of N-Acetylglyphosate and Degradates in Dairy Cow Tissues and Milk. Unpublished study prepared by E.I. du Pont de Nemours and Company; Report# DuPont-20087, 221 pages. 2007, Magnitude of the Residues of Glyphosate and Metabolites in Aspirated 1552833 Grain Fractions (AGF) and Processed Fractions (Refined Oil, Meal, and Hulls) of a Soybean Line Containing Event DP-356Ø43-5 Following Applications of Glyphosate Containing Herbicides - United States Locations, Season 2006. DuPont Study No: DuPont-19835. Unpublished study prepared by DuPont, 151 pages. 1552834 2007, Aminomethylphosphonic acid (AMPA) in/on soybean processed fractions (meal, hulls and refined oil) of a soybean line containing event DP-356Ø43-5 following applications of a commercial glyphosate formulation – Chile location, E. I. du Pont de Nemours and Company, DuPont Report Number: DuPont-20093, 53 pages. 2006, Stability of Glyphosate, N-Acetylglyphosate and Aminomethyl 1552835 Phosphonic Acid in GAT Soybean Forage, Seed and Hay Stored Frozen: Interim Report. DuPont Study No: DuPont-17573. Unpublished study prepared by DuPont, 81 pages. 1552841 2007, Toxicological assessment of N-acetyl aminomethylphosphonic acid (IN-EY252) – Rationale for non-inclusion in glyphosate tolerance expression, E. I. du Pont de Nemours and Company, Report# DuPont-22309, Revision No. 1, 18 pages. 1584178 2007, Analytical Method for the Determination of Glyphosate and Degradate Residues in Various Crop Matrices Using LC/MS/MS. Project Identification No. DuPont-15444, Revision No.1. Unpublished study prepared by DuPont, 126 pages. 1594057 2008, Touchdown Total on Glyphosate Tolerant Corn: Rationale For Use of Waiver of Additional Residue Studies to Support a Registration. DACO Part 7.4.1: Food, Feed and Tobacco Residue Studies (EP) USC #14, Syngenta Crop Protection Canada, Inc., 5 pages. 2007, The Metabolism of [14C] Glyphosate in Optimum GAT (Event DP-1608202 Ø9814Ø-6) Field Corn. Study No. DuPont-19529. Unpublished study prepared by E.I. du Pont de Nemours and Company, 70 pages.

1608205 2007, Analytical Method for the Determination of N-Acetylglyphosate and Other Analytes in Various Animal Matrices using LC/MS/MS, Report# DuPont-20009. 1608207 2007, Magnitude of Residues of Glyphosate and its Degradates in/on Field Corn forage, Grain, and Stover of Hybrid Corn Line 49712 containing the GAT Gene from Event DP-049712-7 Following Applications of Glyphosate Herbicides at Maximum Label Rates - United States Locations, Season 2005, Report# DuPont-16701, Revision No.1. 1608224 2007, Magnitude of Residues of Glyphosate and Degradates in Aspirated Grain and Processed Fractions (Starch, Grits, Flour, Refined Oil (Wet Milling) Refined Oil (Dry milling) and Meal (Dry Milling) of a Field Corn Line Containing Event DP-098140-6 Following Application of Glyphosate Containing Herbicides - United States and Canadian Locations, Season 2006, Report# DuPont-19836 1735244 2008, Magnitude and Decline of Residues of Glyphosate and Its Degradates in/on Forage, Hay and Seed of a Soybean Line Containing Event DP-356Ø43-5 Containing the GAT and GM-HRA Genes Following a Variety of Tank Mix Applications of Glyphosate Herbicides and Sulfonylurea Herbicides (Rimsulfuron, Tribenuron Methyl, Chlorimuron Ethyl, and Metsulfuron Methyl) at Maximum Label Rates - United States and Canadian Locations, Season 2006 [Final Report]. DuPont Study No: DuPont-20123 Volume 1 of 3. Unpublished study prepared by DuPont, 347 pages. 2008, Magnitude and Decline of Residues of Glyphosate and Its Degradates 1735245 in/on Forage, Hay and Seed of a Soybean Line Containing Event DP-356Ø43-5 Containing the GAT and GM-HRA Genes Following a Variety of Tank Mix Applications of Glyphosate Herbicides and Sulfonylurea Herbicides (Rimsulfuron, Tribenuron Methyl, Chlorimuron Ethyl, and Metsulfuron Methyl) at Maximum Label Rates - United States and Canadian Locations, Season 2006 [Final Report]. DuPont Study No: DuPont-20123 Volume 2 of 3. Unpublished study prepared by DuPont, 346 pages. 1735248 2008, Magnitude and Decline of Residues of Glyphosate and Its Degradates in/on Forage, Hay and Seed of a Soybean Line Containing Event DP-356Ø43-5 Containing the GAT and GM-HRA Genes Following a Variety of Tank Mix Applications of Glyphosate Herbicides and Sulfonylurea Herbicides (Rimsulfuron, Tribenuron Methyl, Chlorimuron Ethyl, and Metsulfuron Methyl) at Maximum Label Rates - United States and Canadian Locations, Season 2006 [Final Report]. DuPont Study No: DuPont-20123 Volume 3 of 3. Unpublished study prepared by DuPont, 124 pages. 1739972 2007, Magnitude and Decline of Glyphosate and Its Degradates in/on Green Plant, Forage, Stover and Grain of a Corn Line Containing Event DP-098140-6 GAT and ZM-HRA Genes Following a Variety of Tank Mix Applications of Two Gyphosate and Rimsulfuron, Tribenuron Methyl, Chlorimuron Ethyl, and Metsulfuron Methyl Containing Herbicides at Maximum Label Rates – United

1739973	States and Canadian Locations, Season 2006. DuPont Study No. DuPont-20122 Volume 1 of 3. Unpublished study prepared by E.I. Dupont, 345 pages. 2007, Magnitude and Decline of Glyphosate and Its Degradates in/on Green Plant, Forage, Stover and Grain of a Corn Line Containing Event DP-098140-6 GAT and ZM-HRA Genes Following a Variety of Tank Mix Applications of Two Gyphosate and Rimsulfuron, Tribenuron Methyl, Chlorimuron Ethyl, and
1739974 1739976	Metsulfuron Methyl Containing Herbicides at Maximum Label Rates – United States and Canadian Locations, Season 2006. DuPont Study No. DuPont-20122 Volume 2 of 3. Unpublished study prepared by E.I. Dupont, 368 pages. 2007, Magnitude and Decline of Glyphosate and Its Degradates in/on Green Plant, Forage, Stover and Grain of a Corn Line Containing Event DP-098140-6 GAT and ZM-HRA Genes Following a Variety of Tank Mix Applications of Two Gyphosate and Rimsulfuron, Tribenuron Methyl, Chlorimuron Ethyl, and Metsulfuron Methyl Containing Herbicides at Maximum Label Rates – United States and Canadian Locations, Season 2006. DuPont Study No. DuPont-20122 Volume 3 of 3. Unpublished study prepared by E.I. DuPont, 368 pages. Response to Deficiency Letter Issued March 25, 2009 for Submission Numbers
1754236	2008-2269 and 2008-2270 – DACO 7.3 "Freezer Storage Stability", 3 pages. 2009, Stability of Glyphosate, N-Acetylglyphosate, Aminomethyl Phosphonic Acid and N-Acetyl AMPA in GAT Soybean Forage, Seed, and Hay Stored Frozen. DuPont Study No. DuPont-17573. Unpublished study prepared by DuPont, 119 pages.
1767015	1993, Magnitude of Glyphosate Residues Following Preharvest Use in Milo Raw Agricultural Commodities, Monsanto Company, Report# MSL-13037, RD 1192 Volume 2 of 3, 353 pages.
1767016	1994, Magnitude of Glyphosate Residues in Milo Processed Commodities Following Preharvest Use of Roundup Herbicide, Monsanto Company, Report# MSL-13038, RD 1192 Volume 3 of 3, 295 pages.
1767017	1998, Magnitude of Glyphosate Residues in Grain Sorghum Raw Agricultural Commodities Following Preharvest Application of Roundup UltraTM Herbicide, Monsanto Company, Report# MSL-14918, 269 pages.
1799876	2009, Stability of Glyphosate and Metabolites in Corn Green Plant, Forage, Grain, and Stover Containing the GAT and ZM-HRA Genes During Frozen Storage; Report# DuPont-20094, 160 pages.
1808247	2009, Magnitude of Glyphosate Residues in Sweet Corn Raw Agricultural Commodities Obtained from Roundup Ready Corn 2 ® Technology Following Applications of a Glyphosate-Based Formulation, U.S. and Canada 2008 Trials. Monsanto Company, Environmental Sciences Technology Center, Report# MSL0021170, 428 pages.
1808249	2009, Summary:Magnitude of Glyphosate Residues in Sweet Corn Raw Agricultural Commodities Obtained from Roundup Ready Corn 2 ® Technology Following Applications of a Glyphosate-Based Formulation, U.S. and Canada 2008 Trials. Monsanto Company, Environmental Sciences

1833850	Technology Center, Report# MSL0021170, 3 pages. 2009, Summary: Magnitude of Glyphosate Residues in Corn Raw Agricultural Commodities Following Applications of a Glyphosate-Based Formulation to Roundup Hybridization System (RHS) Seed Corn. U.S. 2008 Trials, Monsanto
1878829	Company, Report# MSL0022293, 3 pages. 1993, Summary: Glyphosate Residues in Alfalfa Hay Following Pre-harvest Treatments with Roundup Herbicide in Canada during the 1992 Growing Season, Monsanto Company, Report# MSL-12617, 3 pages.
1878830	2002, Summary: Magnitude of Glyphosate Residues in Roundup Ready Alfalfa Raw Agricultural Commodities Following Topical Application of Roundup Ultra Herbicide, Monsanto Company, Report# MSL-16761, 16 pages.
1879045 1879046	2010, Residue Data Waiver Rationale - Glyphosate on Mustard, 3/17/10. PMRA Response to PMRA# 1879045.
1924479	2009, Summary: Magnitude of Glyphosate Residues in corn Raw Agricultural Commodities Following Topical Application of a Glyphosate Based Formulation to Roundup Hybridization System (RHS) Seed Corn. US 2008 Trials, Monsanto Company, Report# MSL0022293, 4 pages, submitted by Neyedley B, 12/10/09.
1924480	2009, Magnitude of Glyphosate Residues in Corn Raw Agricultural Commodities Following Applications of a Glyphosate-Based Formulation to Roundup Hybridization System (RHS) Seed Corn. U.S. 2008 Trials, Monsanto Company, Report# MSL0022293, 353 pages.
1924502	Summary: Magnitude of Glyphosate Residues in Roundup Ready Alfalfa Raw Agricultural Commodities Following Topical Application of a Glyphosate-Based Formulation. Canada 2008 Trials, Monsanto Company, Report# MSL0021171, 3 pages.
1924503	2010, Magnitude of Glyphosate Residues in Roundup Ready® Alfalfa Raw Agricultural Commodities Following Topical Application of a Glyphosate-Based Formulation. Canada 2008 Trials, Monsanto Company, Report# MSL0021171, 268 pages.
1924504	Summary: Magnitude of Glyphosate Residues in Roundup Ready Alfalfa Raw Agricultural Commodities Following Topical Application of a Glyphosate-Based Formulation. United States Studies, Monsanto Company, Report# MSL-16761, 4 pages.
1924505	2002, Magnitude of Glyphosate Residues in Roundup Ready® Alfalfa Raw Agricultural Commodities Following Topical Application of Roundup Ultra® Herbicide, Monsanto Company, Report# MSL-16761, 512 pages.
2006672	2009, Analytical Method for the Determination of Glyphosate and Degradate Residues in Various Crop Matrices Using LC/MS/MS. Project Identification No. DuPont-15444, Revision No.3. Unpublished study prepared by DuPont, 132 pages.



2025590	2011, Magnitude of Glyphosate Residues in Glyphosate Tolerant Canola Raw Agricultural Commodities Following Applications of a Glyphosate-Based Formulation. Monsanto Study Number: REG-09-091, Report# MSL0022984. Unpublished study prepared by Monsanto, 278 pages.
1924480	2009, Magnitude of Glyphosate Residues in corn Raw Agricultural Commodities Following Topical Application of a Glyphosate Based Formulation to Roundup Hybridization System (RHS) Seed Corn. US 2008 Trials, (MRID# 47982201) DACO: 7.2,7.4.1,7.4.2,7.4.6
2025590	2011, MSL 22984 Magnitude of Glyphosate Residues Following Topical Application of a Glyphosate Based Formulation, (MRID# 48358101 ) DACO: 7.2,7.4.1
2025582	2011, MSL 22985 Magnitude of Glyphosate Residues Following Topical Application of a Glyphosate Based Formulation, (MRID# 48358102 ) DACO: 7.2,7.4.1
2025588	2011, MSL 22986 Magnitude of Glyphosate Residues Following Topical Application of a Glyphosate Based Formulation, (MRID# 48358103) DACO: 7.2,7.4.1
2013875	2010, THE METABOLISM OF [14C]GLYPHOSATE IN 0827 CANOLA, (MRID# 48398601) DACO: 6.3
2006674 &	2010, Magnitude and Decline of Glyphosate Related REsidues in Forage and
2006677	Seed Genetically Modified Canola Event DP-073496-4 and Magnitude of Glyphosate Related Residues in Canola Event DP-073496-4 Seed Process Fractions Following Applications of Touchdown (MRID# 48398602).
2256167	USEPA Memo: Data waivers and cross references for Livestock Metabolism, Enforcement Analytical Methodology and Multi-Residue Methodology Evaluation, 11/26/12.
2256173	2008, DER for Glyphosate Summary of Analytical Chemistry and Residue Data, DACO: 12.5.3,12.5.7
2256174	1997, Nature of Glyphosate Residues in Cotton Plants (Genotype Line #1445) Tolerant to Roundup Herbicide, Report# MSL-14113.
2256184	1995, Validation of a New Residue Method for Analysis of Glyphosate and Aminomethylphosphonic Acid (AMPA) - A Round-Robin Study, Report# MSL-4268.
2256185	1991, Storage Stability of Glyphosate Residues in Crop Commodities, Report# MSL-10843, 193 pages.
2256186	1995, Magnitude of Glyphosate Residues In Glyphosate-Tolerant Cotton Raw Agricultural and Processed Commodities, , Report# MSL-13884.
2256186	1995, Magnitude of Glyphosate Residues In Glyphosate-Tolerant Cotton Raw Agricultural and Processed Commodities, , Report# MSL-13884.
2256188	2003, Magnitude of Glyphosate Residues in Roundup Ready Flex Cotton Raw Agricultural Commodities Following Topical Applications of a Glyphosate-Based Formulation, Report# MSL-17635.
2256189	1974, Final Report on CP 67573, Residue and Metabolism Part 18:

2295151	Determination of Residues in Meat, Milk and Eggs, Report# 326. Glyphosate in or on Cotton: Evaluation of Residue Data and Analytical Methods, MRID# 435718, Barcodes D214931 & D214929. CBTS#s 15546 & 15547 7/31/95.
2295155	USEPA Memo: Dietary Exposure Analysis for Glyphosate in/on Sorghum, 3/10/03.
2295157	USEPA Memo: Glyphosate on Potatoes, Corn, Sorghum, Grapes, Plums/Prunes, Sugar Beets, and Peanuts; Impact of Craven Analytical Data on Registrations, 10/21/91.
2295162	USEPA Memo: Glyphosate: Residue Data on Plums, Grapes and sugar Beets; Replacement of Craven-Data by Monsanto Submission containing Reanalyses of Stored Samples, 11/17/94.
2295163	USEPA Memo: Glyphosate in or on Cotton, 8/31/95.
2332518	2012, Metabolism of Glyphosate in GlyTol <sup>TM</sup> Canola Containing the 2mEPSPS Expressing Gene, Bayer CropScience AG, Report # MEF-12/1056.
2443651	USEPA Memo, D200041, 5/12/94.
2391577	2009, Toxicokinetics of glyphosate and its metabolite aminomethyl phosphonic acid in rats, DACO: 4.8
2391578	1987, An evaluation of the genotoxic potential of glyphosate, DACO 4.8
2391579	1992, NTP technical report on toxicity studies of glyphosate administered in dosed feed to F344/N rats and B6C3F1 mice, DACO 4.8
2391580	2004, Pesticide residues in food – 2004 – joint FAO/WHO meeting on pesticide residues – part II, DACO: 12.5.4
2391581	2009, Reasoned opinion – modification of the residue definition of glyphosate in genetically modified maize grain and soybeans, and in products of animal origin – summary, DACO: 12.5.4
2391582	2012, Evaluation of developmental toxicity studies of glyphosate with attention to cardiovascular development, DACO: 12.5.4
2391583	2005, Cancer incidence among glyphosate-exposed pesticide applicators in the agricultural health study, DACO: 12.5.4
2443648	USEPA Memo, Glyphosate Registration Review Scoping Document, DP# D362745, 6/3/09.
2443653	USEPA Memo, DP# 321992, 9/29/06.

## ADDITIONAL PUBLISHED INFORMATION

<b>PMRA</b>	Reference
<b>Document</b>	
Number	
2443642	AIR2 Project: Renewal of the Inclusion of Active Substances in Annex I to Council Directive 91/414/EEC, Regulatory Update 14/2011 Issued 07 April 2011.
2443643	European Commission, Health & Consumer Protection Directorate: Glyphosate, 6511/VI/99-final, 1/21/02.

2443644	European Food Safety Authority (EFSA); Modification of the residue definition of glyphosate in genetically modified maize grain and soybeans, and in products of animal origin, EFSA Journal 2009; 7(9):1310.
2443646	US Federal Register, Vol. 72, No. 22, February 2, 2007.
2443647	US Federal Register, Vol. 78, No. 84, May 1, 2013.
2443650	USEPA Glyphosate Registration Review Summary Document.
2443645	Shaner, D. L. (2000) The impact of glyphosate-tolerant crops on the use of other herbicides and on resistance management, <i>Pest Manag. Sci.</i> 56, 320-326.

### E. Studies Considered for the Environmental Risk Assessment

## LIST OF STUDIES/INFORMATION SUBMITTED BY REGISTRANT

PMRA Document Number	Reference
1126906	Determination of the sorption & desorption properties of AMPA (MSL-12703; 206300; 252.0192.6135.710; 92-8-4390; 92-63-m8) final report (glyphosate), DACO: 8.2.4.1
1142749	Soil dissipation of alachlor, glyphosate, paraquat, simazine, cyanazine, atrazine and metribuzin following tank-mix applications under laboratory conditions (RD597;4612; MSL2073;7124), DACO: 8.2.4.1
1142750	Soil dissipation of alachlor, glyphosate, paraquat, linuron, maloran and diuron following tank-mix applications under laboratory conditions (RD597; 4612; MSL2118;7124), DACO: 8.2.4.1
1142751	Soil dissipation of alachlor, glyphosate and dynap following tank-mix applications under laboratory conditions (RD597; 4612; MSL2126; 7124), DACO: 8.2.4.1
1142752	Dissipation of glyphosate in field soils following minimum till application of roundup alone or in tank mix combinations with lasso me, atrazine, dyanap or metribuzin (RD597;4612;MSL-2422;7124), DACO: 8.2.4.1
1142753	Aerobic metabolism of [14C] glyphosate in sandy loam and silt loam soils with biometer flask (rd1031; PTRL1301; 368), DACO: 8.2.3.1
1142754	Aerobic aquatic metabolism of [14C] glyphosate (RD1030;MSL-10576; PTRL366), DACO: 8.2.3.1
1142755	Anaerobic aquatic metabolism of [14C] glyphosate (RD1029; PTRL367), DACO: 8.2.3.1
1142756	Persistence and dissipation of glyphosate in foliage and soils of a Canadian coastal watershed. J. Feng and D. Thompson. Proceedings of the carnation creek herbicide workshop. March,1989.(frda063; issn08350752; pages# 65-81), DACO: 8.3.2.3
1142757	Fate of glyphosate and its influence on nitrogen-cycling in two Finnish agriculture soils. M. Muller et.al. Bull. Environm. Contam. toxicol. (pages# 724-730) + Persistence, movement and degradation of glyphosate in selected Canadian boreal

1142758	forest soils. D. Roy et.al. J. Agric. Food Chem. (pages# 437-440), DACO: 8.3.2.3 Dissipation of glyphosate in U.S. field soils following direct application of roundup herbicide (RD696; MSL-5901; MSL-3210; 7163), DACO: 8.3.2.3
1142761	Dissipation of glyphosate in U.S. field soils following multiple applications of roundup herbicide (RD697;MSL-5902;MSL-3352;7163), DACO: 8.3.2.3
1142762	Roundup herbicide (RD697;MSL-3302;MSL-3332,7103), DACO: 8.3.2.3 Roundup herbicide dissipation in cool climate forest soil and leaf litter (RD697;MSL-5902;MSL-2950;7163), DACO: 8.3.2.3
1142763	Dissipation of glyphosate and aminomethylphosphonic acid in forestry sites (RD993;MSL-9940), DACO: 8.3.2.3
1142764	Rapid dissipation of glyphosate in small forest ponds, DACO: 8.3.3.3
1142765	Behaviour of glyphosate in the aquatic environment. J. Bronstad and H. Friestad. Agricultural university of Norway, as-NLH, Norway. Chapter 13. (pages#200-205), DACO: 8.3.3.3
1142766	Aquatic dissipation of glyphosate and Ampa in water and soil sediment following application of glyphosate in irrigated crop and forestry uses (RD898;MSL-8332;066300)(cont'd on roll#1014), DACO: 8.3.3.3
1142767	Photodegradation and anaerobic aquatic metabolism of glyphosate, N-phosphonomethylglycine final report (RD924;MSL-0598;7863), DACO: 8.2.1,8.2.3.1
1142768	Addendum to MSL-3210-Dissipation of glyphosate in U.S. field soils following direct application of roundup herbicide final report (RD924; MSL-8081;066335), DACO: 8.3.2.3
1142769	Solubility, volatility, adsorption and partition coefficients, leaching and aquatic metabolism of MON 0573 and MON 0101 final report (RD181; MSL-0207;7863), DACO: 8.2.1,8.2.3.1,8.2.4.1
1142770	Photodegradation of 14C glyphosate in buffered aqueous solution at pH 5,7 and 9 by natural sunlight (RD 1020; MSL-10575; PTRL 233W-1), DACO: 8.2.1
1142771	Photodegradation of 14C glyphosate in/on soil by natural sunlight (RD972; MSL-9271;PTRL-153W), DACO: 8.2.1
1142773	Soil dissipation of Roundup, Lasso and Simazine herbicides (RD597; 4612; MSL-0064;7163), DACO: 8.2.4.1
1155370	Persistence, movement and degradation of glyphosate in selected Canadian boreal forest soils (RESID008; 437-440) Roy, Prasad et.al. (Roundup), DACO: 8.3.2.3
1155371	Fate of glyphosate in an Oregon forest ecosystem (ENVIR004; c1144-1151) Newton, Dubelman et.al. Journal of Agr. and Food Chemistry (Roundup), DACO: 8.3.2.3
1155372	Rapid dissipation of glyphosate in small forest ponds (AQUAT005;537-544) Goldsborough/Beck, Arch. Environ. Contam. toxicol. (roundup), DACO: 8.3.3.3
1155375	Fate of glyphosate in a Canadian forest watershed.2. Persistence in foliage and soils (RESID009;1118-1125) Feng/Thompson (Roundup), DACO: 8.3.2.3
1155377	Measurement of the environmental effects associated with forestry use of Roundup. Environment Canada Conservation and Protection environmental protection. Ernst/Hennigar et.al. (Ep-5-Ar-87-8;ENVIR006), DACO: 8.3.2.3

1161810	(14C)-glyphosate: adsorption/desorption in soil. Final report.(676/3;7180)., DACO: 8.2.4.2
1161812	Leaching characteristics of formulated 14C-glyphosate in three soils. (281430). DACO: 8.2.4.4
1161813	Degradation and metabolism of 14C-glyphosate in soil incubated under aerobic conditions.(246486)., DACO: 8.2.3.4.2
1161822	Determination of the degradability and persistence of 14C-glyphosate in the water/sediment-system.(ET01SE01)., DACO: 8.2.3.5.2,8.3.3.3
1161827	Hydrolysis determination of 14C-glyphosate (pmg) at different pH values. + First amendment to Report.(238500)., DACO: 8.2.3.2
1161828	Photodegradation study of 14C -glyphosate on soil. + protocol.(315764)., DACO: 8.2.3.3.1
1161829	Photodegradation study of 14C -glyphosate in water at pH 5, 7 and 9.(250751)., DACO: 8.2.3.3.2
1182629	1981, Roundup herbicide forest ecosystem study; part I: residues of glyphosate, amino-methylphosphonic acid and N-nitrosoglyphosate in forest soil and water following aerial application of Roundup herbicide. Final report. Date: March, 1981. Monsanto Canada inc. (MSL-1578; 7163). (PCP#13644 Environmental Chemistry volume 1 of 1), DACO: 8.3.2.2
1184806	MON-0573, residue and metabolism. Part 2: the photolysis, run-off, and leaching of MON-0573 on or in soil. DACO: 8.2.3.3.1,8.2.4.3.1
1184843	1982, Additional information to support the registration of roundup herbicide-forest ecosystem study; part II. DACO: 8.3.4
1184953	Final report on MON-0573, RESIDue and metabolism, part 2: the photolysis, run-off, and leaching of Mon-0573 on or in soil. DACO: 8.2.4.3.1
1202044	G-3780A Surfactant: biodegradation in natural waters, DACO: 8.3.3.3
1202045	G-3780A Surfactant: biodegradation, plant uptake & 14C-dist'n, DACO: 8.3.4
1202047	Environmental fate of the polyethoxylated tallow amine surfactant with 20 ethylene oxide units, DACO: 8.3.4
1213211	1996, [P-Methylene-14C] Glyphosate Acid: Aqueous Hydrolysis at pH 5, 7, and 9 and 25oC (WRC-96-003) (WINO 17973), DACO: 8.2.3.2
1213212	1996, [P-Methylene-14C] Glyphosate Acid: Photodegradation in/on Soil by Natural Sunlight, DACO: 8.2.3.3.1
1213213	1996, [P-Methylene-14C] Glyphosate Acid: Photodegradation in a Buffered Aqueous Solution at pH 5 and 7 by Natural Sunlight, DACO: 8.2.3.3.2
1213214	1996, [P-Methylene-14C] Glyphosate Acid: Aerobic Soil Metabolism, DACO: 8.2.3.4.2
1213217	2005, Note to the Reviewer: Glyphosate Phototransformation in Air, DACO: 8.2.3.3.3
1213218	1996, Glyphosate Acid: Adsorption and Desorption Properties in 5 Soils, DACO: 8.2.4.2
1213219	1996, Glyphosate Acid: Adsorption and Desorption Properties of the Major Metabolite, AMPA, in Soil, DACO: 8.2.4.2

1224531	2005, Glyphosate Acid: residue Levels in Soil After Application to Turf and to Bare Soil for Trials Conducted in California during 1995-1996 (WRC-98-112) (WINO 17976), DACO: 8.3.2
1226906 1311111	Leaching characteristics of aged CGA-12223 (1254), DACO: 8.2.4.1 2005, Environment Canada, unpublished pesticide science fund annual report 2004-2005. (water, air, plants, mammals and amphibians; and fish and birds.) DACO: 8.6
1311112	2004, Environment Canada, unpublished national water monitoring data. pesticide science fund (2004)., DACO: 8.6
1311129	2004, Manitoba water stewardship, unpublished water monitoring data from Manitoba (1991 - 2001), DACO: 8.6
1311130	2002, Manitoba conservation, Manitoba conservation (2002) unpublished water monitoring data collected in Manitoba (1990 - 2001), DACO: 8.6
1311131	2004, Manitoba water stewardship, unpublished water monitoring data from Manitoba (2001 - 2003), DACO: 8.6
1401896	2001, Urban Pesticide Monitoring Data - 2001. [Containing data on pesticide concentrations in eight Canadian tributaries of Lake Ontario.], DACO: 8.6
1401897	2001, Urban Pesticide Monitoring Data - 2000.[Containing data on pesticide concentrations in eight Canadian tributaries of Lake Ontario.], DACO: 8.6
1403269	2006, Environment Canada, pesticide science fund annual report 2005-2006., DACO: 8.6
1726638	Pesticide Science Fund Annual Report 2006-2007 DACO: 8.6, 9.9, DACO: 8.6,9.9
1726642	Pesticide Science Fund Annual Report 2007-2008 DACO 8.6, 9.9, DACO: 8.6,9.9
1971119	2010, Raw Unpublished Pesticide Science Fund Water Monitoring from Mill Creek British Columbia, DACO: 8.6
2032017	2011, A Summary of Relevant Existing Information on the Aquatic Toxicity of Glyphosate Acid, Glyphosate Salts, Glyphosate-based Formulations and Formulation Components to Amphibians and Fish, DACO: 9.9
2035772	Pesticides dans l'eau de surface d'une zone maraîchère Ruisseau Gibeault-Delisle dans les « terres noires » du bassin versant de la rivière Châteauguay de 2005 à 2007 Juin 2010, DACO: 8.6
2104739	2011, Evaluation of the Potential for Chronic Exposure to and Chronic Effects from Glyphosate Formulations, DACO: 9.9
2170903	PEI Department of Environment, Energy and forestry. (2010). Summary of Statistics from the PEI Groundwater Monitoring Program (2004 à 2009), notes from 2008 and the analyte list from 2009., DACO: 8.6
2171036	Ontario Ministry of the Environment. (2010). Unpublished groundwater monitoring data from Ontario's Provincial Groundwater Monitoring Network. Received September 2011., DACO: 8.6
2469837	2013, Comparative toxicity of Glyphosate-Based Herbicides: Aqueous and Sediment Porewater Exposures - Report prepared for: National Contaminants Advisory Group, Ecosystem Science, Fisheries and Oceans Canada, DACO: 8.6,9.9

2469838	2013, Report 3: Preliminary Results and interpretations - Report prepared for: National Contaminants Advisory Group, Ecosystem Science, Fisheries and Oceans Canada, DACO: 8.2.3.5.4
790009	2002, MON 2139: Lemna minor growth inhibition test, DACO: 9.8.6
790011 790012	2002, MON 78087 21 day toxicity test with the sedge, Carex comosa, DACO: 9.8.6 2002, MON 78087 21 day toxicity test with the pickerel weed, Pontederia cordata, DACO: 9.8.6
790013	2002, MON 78087 21 day toxicity test with the pond lily, Nymphea odorata, DACO: 9.8.6
1126861	1991, Acute toxicity study of AMPA in rainbow trout. Final report (AB-90-402; 38987;MSL-10855;ML-90-403/EHL90187; Final raw data report# 38987R). (Glyphosate), DACO: 9.5.2.1
1142775	The toxicity of glyphosate technical to Selenastrum capricornutum (1092-02-1100-1;AABT-SEL-06;RD779), DACO: 9.8.2
1142776	The toxicity of glyphosate technical to Navicula pelliculosa (1092-02-1100-2;AABT-NAP-02;RD780), DACO: 9.8.2
1142777	The toxicity of glyphosate technical to Skeletonema costatum (1092-02-1100-3;AABT-SKL-04;RD781), DACO: 9.8.3
1142778	The toxicity of glyphosate technical to Anabaena flos-aquae (1092-02-1100-4; AABT-ANA-04; RD782), DACO: 9.8.2
1142779	The toxicity of glyphosate technical to Lemna gibba (1092-02-1100-5;PLSA-LEM-5;RD783), DACO: 9.8.2
1142807	1991, Acute toxicity of AMPA to Daphia magna. Final report, DACO: 9.3.1
1145595	An investigation of the toxicity of the technical material and soluble concentrate formulation 4LC-E (YF7712) to adult female Daphnia magna (RJ0679B;88JH299)(GLYPHOSATE), DACO: 9.3.1
1161830	Glyphosate technical: acute oral toxicity (ld50) to the bobwhite quail. (CHV48/91266; 58113), DACO: 9.6.2.1
1161834 1161835	Acute toxicity (LC50) study of glyphosate to earthworms. (250784), DACO: 9.2.3.1 Acute toxicity (LC50) study of glyphosate 360 to earthworms. (271664). (*note-no page#13 was included in this study), DACO: 9.2.3.1
1161839	48-Hour acute toxicity of glyphosate technical to Daphnia magna (OECD-immobilization test). (272968)., DACO: 9.3.1
1161840	48-Hour acute toxicity of glyphosate 360 to Daphnia magna (OECD-immobilization test).(272970)., DACO: 9.3.1
1161841	Glyphosate technical acute oral toxicity (ld50) to mallard duck (Anas platyrhynchos).(CHV49/91843)., DACO: 9.6.2.1
1161842	Influence of glyphosate 360 on the reproduction of Daphnia magna. (271697), DACO: 9.3.1
1161843	Influence of glyphosate on the reproduction of Daphnia magna. (250795)., DACO: 9.3.1
1161844	Acute Toxicity of Glyphosate 360 to <i>Scenedesmus Subspicatus</i> (OECD- Algae Growth Inhibition Test).(271675)., DACO: 9.8.2

1161845	Acute toxicity of glyphosate to Scenedesmus subspicatus (OECD- Algae growth inhibition test).(250773)., DACO: 9.8.2
1161847	LX1146-02 (Glyphosate technical) tier II non-target plant hazard evaluation-terrestrial vegetative vigor.(14625B018;1231-92-146-02-25B-16)., DACO: 9.8.4
1161848	Glyphosate technical tier II non-target plant hazard evaluation-terrestrial seed germination and seedling emergence.(14625B017;1231-92-146-02-25B-15)., DACO: 9.8.4
1161854	Glyphosate technical: 96-hour acute toxicity study (LC50) in the bluegill sunfish.(271642)., DACO: 9.5.2.1
1161866	Glyphosate 360: 96-hour acute toxicity study (LC50) in the bluegill sunfish. (271710)., DACO: 9.5.2.1
1161867	Glyphosate 360: 96-hour acute toxicity study (LC50) in the rainbow trout.(271708)., DACO: 9.5.2.1
1161868	Glyphosate technical: 96-hour acute toxicity study (LC50) in the rainbow trout.(271631)., DACO: 9.5.2.1
1161869	Glyphosate technical: 21-day prolonged toxicity study in the rainbow trout under flow-through conditions.(271620)., DACO: 9.5.3.1
1161870	Glyphosate 360: 21-day prolonged toxicity study in the rainbow trout under flow-through conditions.(271686)., DACO: 9.5.3.1
1164974	Toxicity of Glyphosate Technical to Aquatic Plant Organisms (Algae & Lemna). October,1987. Sub. Date: 96.02.16.(Selenastrum Capricornutum, Navicula Pelliculosa, Skeletonema Costatum, Anabaena Flos-Aquae, Lemna Gibba) (RD779-783;1092-02-1100-1;1092-02-1100-2;1092-02-1100-3; 1092-02-1100-4;1092-02-1100-5)., DACO: 9.8.2,9.8.3,9.8.5
1164975	An evaluation of the preemergence herbicidal activity of CP-70139. March, 1987. Submission date: February 16, 1996. (RD767;MSL-6574; 056337). (Roundup), DACO: 9.8.4
1164982	Tier 2 vegetative vigour non-target plant phytotoxicity study using glyphosate. (RD1219; 93235; MSL-13320). (Roundup), DACO: 9.8.4
1182523	Four-day static fish toxicity studies with CP67573 in rainbow trout and bluegills. DACO: 9.5.2.1,9.5.2.2
1182525	Four-Day Static Fish Toxicity Studies With MON2139 Formulation in Rainbow Trout and Bluegills. DACO: 9.5.2.1,9.5.2.2
1182526	Four-day static fish toxicity study with CP67573 in carp. DACO: 9.5.2.2
1182527	Exposure of fish to 14C-Roundup: accumulation, distribution, and elimination of 14C-residues. DACO: 9.5.6
1182528	Eight-day dietary LC50-bobwhite quail. Technical CP67573. DACO: 9.6.2.4
1182532	The acute contact and oral toxicities OF CP67573 and MON2139 to worker honey bees. DACO: 9.2.4.1,9.2.4.2
1182533	The acute toxicity of MON2139 to Daphnia, DACO: 9.3.2

1182534	Acute toxicity of roundup (technical) to atlantic oyster (Crassostrea virginica). DACO: 9.4.2
1182535	Acute toxicity of roundup (technical) to grass shrimp (Palaemonetes vulgaris) and fiddler crab (Uca pagilator). DACO: 9.4.2
1182536	Acute toxicity of roundup to bluegill (Lepomis Macrochirus). DACO: 9.5.2.2
1182538	1978, One-generation reproduction study-mallard duck. Glyphosate technical. Final report. (139-143). [Glyphosate;r.d.#211; special report# MSL-0577; 235924], DACO: 9.6.3.2
1182539	1978, One-generation reproduction study-bobwhite quail. Glyphosate technical. Final report [Glyphosate; submitted: November 13,1978; R.D.#211; special report# MSL-0577;235924], DACO: 9.6.3.1
1182542	1980, Acute toxicity of roundup to the water flea (Daphnia magna) [glyphosate; R.D.#350; special report# MSL-1548], DACO: 9.3.2
1182543	1980, Acute toxicity of roundup to channel catfish (Ictalurus punctatus) [glyphosate; R.D.#350; special report# MSL-1548], DACO: 9.5.2.2
1182544	1980, Acute Toxicity of Roundup to Rainbow Trout (Salmo Gairdneri). [Glyphosate; R.D.# 350; Special Report# MSL-1548], DACO: 9.5.2.1
1182545	1980, Acute toxicity of roundup to fathead minnow (Pimephales promelas). [glyphosate; R.D.#350; special report# MSL-1548], DACO: 9.5.2.1
1182546	1980, Acute toxicity of roundup to bluegill (Lepomis macrochirus) [glyphosate, r.d.#350;special report#MSL-1548], DACO: 9.5.2.2
1182547	Information to support the use of roundup (EPA 524-308) for weed control on or around aquatic sites and data in support of tolerance requests for glyphosate in potable water, fish and shellfish. DACO: 9.4.2,9.5.2.1
1182548	Combined data submission: application for an experimental use permit for Roundup (EPA reg.no.524-308) and petition for temporary tolerances for glyphosate in aquatic weed control. DACO: 9.5.5
1182549	Dynamic 96-hour acute toxicity of roundup to bluegill sunfish (Lepomis macrochirus). DACO: 9.5.2.2
1182550	Dynamic 96-hour acute toxicity of roundup to rainbow trout (Salmo gairdneri). DACO 9.5.2.1
1182559	Dynamic 48-Hour Acute toxicity of Roundup to Grammarus Pseudolimnaeus. DACO: 9.3.2
1182570	Chronic toxicity of Glyphosate to Daphnia Magna Under Flow-Through Test Conditions. DACO: 9.3.3
1184692	Four-Day Static Fish Toxicity Studies With Mon2139 Formulation in Rainbow Trout and Bluegills. DACO: 9.5.2.1,9.5.2.2

1184694	Four-Day Static Fish Toxicity Studies With CP67573 in Rainbow Trout and Bluegills. DACO: 9.5.2.1, 9.5.2.2
1184697	Four-Day Static Fish Toxicity Study With CP67573 in Carp. DACO: 9.5.2.2
1184732	Dynamic 96-Hour Acute Toxicity of Roundup to Bluegill Sunfish ( <i>Lepomis Macrochirus</i> ). DACO: 9.5.2.2
1184732	Dynamic 96-Hour Acute Toxicity of Roundup to Bluegill Sunfish ( <i>Lepomis Macrochirus</i> ). DACO: 9.5.2.2
1184733	Dynamic 96-Hour Acute toxicity of Roundup to Rainbow Trout (Salmo Gairdneri). DACO: 9.5.2.1
1184734	Dynamic 48-Hour Acute Toxicity of Roundup To <i>Gammarus Pseudolimnaeus</i> . DACO 9.3.2
1184735	Chronic Toxicity of Glyphosate to <i>Daphnia magna</i> Under Flow-Through Test Conditions. DACO: 9.3.3
1184737	Four-Day Static Fish Toxicity Study With Roundup in Carp. DACO: 9.5.2.2
1184740	Four-Day Static Fish toxicity Study with MON2139 in Channel Catfish. DACO: 9.5.2.2
1184764	The Acute toxicity of Glyphosate to Harlequin Fish (Rasbora Heteromorpha). DACO: 9.5.2.3
1184765	Four-Day Static Aquatic toxicity Study With MON2139 in Crayfish. DACO: 9.4.2
1184768	One-Generation Reproduction Study-Mallard Duck. Glyphosate. DACO: 9.6.3.2
1184798	The Acute Contact and Oral toxicities of CP67573 and MON2139 to Worker Honey Bees. DACO: 9.2.4.1,9.2.4.2
1184830	Four-Day Static Fish toxicity Studies With CP67573 in Rainbow Trout and Bluegills. DACO: 9.5.2.1,9.5.2.2
1184831	Four-Day Static Fish toxicity Studies With MON2139 formulation in Rainbow Trout and Bluegills. DACO: 9.5.2.1,9.5.2.2
1184937	Four-Day Static Fish Toxicity Studies With CP67573 in Rainbow Trout and Bluegills. DACO: 9.5.2.1,9.5.2.2
1184939	Four-Day Static Fish Toxicity Studies With MON2139 Formulation in Rainbow Trout and Bluegills. DACO: 9.5.2.1,9.5.2.2
1184940	Four-Day Static Fish Toxicity Study With CP67573 in Carp. DACO: 9.5.2.2
1184941	Exposure of Fish to 14C-Roundup: Accumulation, Distribution, and Elimination of 14C-Residues. DACO: 9.5.4
1184942	Eight-Day Dietary LC50-Bobwhite Quail. Technical CP67573. DACO: 9.6.2.4

1184947	The Acute Toxicity of MON2139 to Daphnia. DACO: 9.3.2
1184948	Acute Toxicity of Roundup (Technical) to Atlantic Oyster ( <i>Crassostrea virginica</i> ). DACO: 9.4.2
1184949	Acute Toxicity of Roundup (Technical) to Grass Shrimp ( <i>Palaemonetes vulgaris</i> ) and Fiddler Crab ( <i>Uca pagilator</i> ). DACO: 9.4.2
1184950	Acute Toxicity of Roundup to Bluegill ( <i>Lepomis macrochirus</i> ). DACO: 9.5.2.2
1193116	Summary And Final Report, MON 58121: A 48-Hour Flow-Through Acute toxicity Test With The Cladoceran (Daphnia Magna), DACO: 9.3.1,9.3.2
1193128	Summary and Final Report, MON 58121: A 96-Hour Flow-Through Acute toxicity Test With the Rainbow Trout (Oncorhynchus Mykiss). DACO: 9.5.1,9.5.2.1
1193139	Summary and Report, Mon 58121: an Acute Oral toxicity Study with the Northern Bobwhite, DACO: 9.6.1,9.6.2.1
1193140	Summary and Report, MON 58121: A Dietary LC50 Study With the Northern Bobwhite. DACO: 9.6.1,9.6.2.4
1205293	1986, Acute toxicity of roundup herbicide to chinook salmon, DACO: 9.5.2.1
1205294	1986, Acute Toxicity of Roundup Herbicide to Coho Salmon, DACO: 9.5.2.1
1205295	1986, Acute toxicity of roundup herbicide to rainbow trout, DACO: 9.5.2.1
1213224	1999, Glyphosate-potassium: toxicity of an SL formulation to the Earthworm Eisenia fetida in an Artificial Soil Test, DACO: 9.2.3.1
1213225	2000, Glyphosate Acid: A Laboratory investigation of the Effects of Glyphosate and its Breakdown Product AMPA on Reproduction in the Earthworm Eisenia fetida, DACO: 9.2.3.1
1213226	2000, AMPA: Acute toxicity of AMPA Technical Material to the Earthworm Eisenia andrei in an Artificial Soil Test, DACO: 9.2.3.1
1213227	1998, Glyphosate Acid: Acute Contact and Oral toxicity to Honey Bees (Apis mellifera), DACO: 9.2.4.1
1213228	1999, Amended report - Glyphosate Acid: Acute Contact and Oral toxicity to Honey Bees (Apis mellifera) of an SL formulation, DACO: 9.2.4.1
1213229	2000, Glyphosate: A Tier I Laboratory Study to Evaluate the Effects of an SL formulation on the Predatory Mite, Typhlodromus pyri (Acarina, Phytoseiidae), DACO: 9.2.5

1213230	2000, Glyphosate: A Tier II Extended Laboratory Study to Evaluate the Effects of an SL formulation on the Predatory Mite, Typhlodromus pyri (Acarina, Phytoseiidae), DACO: 9.2.5
1213231	2000, Glyphosate: A Tier I Laboratory Study to Evaluate the Effects of a SL formulation on the Carabid Beetle Poecilus cupreus (Coleoptera: Carabidae), DACO: 9.2.5
1213232	2001, Glyphosate: A Tier II Laboratory Study to Evaluate the Effect of a SL formulation on the Staphylinid Beetle, Aleochara bilineata Gyll. (Coleoptera, Staphylinidae), DACO: 9.2.5
1213233	2000, Glyphosate: A Tier I Laboratory Study to Evaluate the Effects of an SL formulation on the Green Lacewing, Chrysoperla carnea (Neuroptera, Chrysopidae), DACO: 9.2.5
1213234	2000, Glyphosate: A Tier I Laboratory Study to Evaluate the Effects of an SL formulation on the Parasitic Wasp, Aphidius rhopalosiphi (Hymenoptera, Braconidae) DACO: 9.2.6
1213235	2000, Glyphosate: A Tier II Extended Laboratory Study to Evaluate the Effects of an SL formulation on the Parastic Wasp, Aphidius rhopalosiphi (Hymenoptera, Braconidae), DACO: 9.2.6
1213236	2001, Glyphosate: A Tier II Laboratory Study to Evaluate the Effect of a SL formulation on the Hoverfly Episyrphus balteatus (Diptera: syrphidae), DACO: 9.2.6
1213237	1995, Glyphosate Acid: Acute toxicity to Daphnia magna, DACO: 9.3.2
1213238	1993, AMPA- Acute toxicity to Daphnia magna, DACO: 9.3.2
1213239	1998, Glyphosate Acid: Chronic toxicity to Daphnia magna, DACO: 9.3.3
1213240	1996, Glyphosate Acid: Acute toxicity to Mysid Shrimp (Mysidopsis bahia), DACO: 9.4.2
1213241	1996, Glyphosate Acid: Acute toxicity to Larvae of the Pacific Oyster (Crassostrea gigas), DACO: 9.4.3
1213242	1995, Glyphosate Acid: Acute toxicity to Rainbow Trout (Oncorhynchus mykiss), DACO: 9.5.2.1
1213243	1993, AMPA- Acute toxicity to Rainbow Trout, DACO: 9.5.2.1
1213244	1995, Glyphosate Acid: Acute toxicity to Bluegill Sunfish (Lepomis macrochirus), DACO: 9.5.2.2
1213245	2001, Glyphosate: Acute toxicity to Mirror Carp (Cyprinus carpio), DACO: 9.5.2.3
1213246	1996, Glyphosate Acid: Acute toxicity to Sheepshead Minnow (Cyprinodon variegatus). DACO: 9.5.2.4

1213248	1997, Glyphosate Acid: Acute Oral toxicity (LD50) to Bobwhite Quail, DACO: 9.6.2.1
1213249	1997, Glyphosate Acid: Dietary LC50 to the Bobwhite Quail, DACO: 9.6.2.4
1213250	1997, Glyphosate Acid: Dietary LC50 to the Mallard Duck, DACO: 9.6.2.5
1213251	1999, Glyphosate Acid: A Reproduction Study with the Northern Bobwhite (Colinus virginianus), DACO: 9.6.3.1
1213252	1999, Glyphosate Acid: A Reproduction Study with the Mallard (Anas platyrhynchos), DACO: 9.6.3.2
1213253	1995, Glyphosate Acid: toxicity to the Green Alga (Selenastrum capricornutum), DACO: 9.8.2
1213254	1996, Glyphosate Acid: toxicity to Blue-Green Alga (Anabaena flos-aquae), DACO: 9.8.2
1213255	1996, Glyphosate Acid: toxicity to the Freshwater Diatom Navicula pelliculosa, DACO: 9.8.2
1213256	1994, AMPA: Testing of toxic Effects of Aminomethyl Phosphonic Acid (AMPA) on the Single Cell Green Alga Scenedesmus subspicatus, DACO: 9.8.2
1213257	1999, Glyphosate: Toxicity to the Green Alga <i>Selenastrum capricornutum</i> of a 360g/L SL Formulation, DACO: 9.8.2
1213258	1996, Glyphosate Acid: Toxicity to the Marine Alga <i>Skeletonema costatum</i> , DACO: 9.8.3
1213259	1996, Glyphosate Acid: A Tier II Glasshouse Study to assess the Effects on Seedling Emergence of Terrestrial Non-target Plants, DACO: 9.8.4
1213260	1996, Glyphosate Acid: A Tier II Glasshouse Study to Assess the Effects on Vegetative Vigour of Terrestrial Non-target Plants, DACO: 9.8.4
1213261	1996, Glyphosate Acid: toxicity to Duckweed (Lemna gibba), DACO: 9.8.5
1414963	2003, Acute toxicity of CHA 4521 to Daphnia magna in 48-Hour Immobilization Test. Final Analytical Report to Acute toxicity of CHA 4521 to Daphnia magna in a 48-Hour Immobilization Test, DACO: 9.3,9.3.1,9.3.5
1414964	2003, Acute toxicity of CHA 4521 to Rainbow Trout (Oncorhynchus mykiss) in a 96-Hour Static Test. Final Analytical Report to: Acute toxicity of CHA 4521 to Rainbow Trout (Oncorynchus mykiss) in a 96-Hour Static Test, DACO: 9.5,9.5.1,9.5.4

1414965	2000, CHA 4520, CHA 4521, and CHA 45EXT (SL formulations with Glyphosate): Alga, Growth inhibition Test with the Freshwater Algae Pseudokirchneriella Subcapitata, DACO: 9.8,9.8.1,9.8.6
1415025	2003, Acute toxicity of CHA 4525 to Daphnia magna in a 48-Hour Immobilization Test. Final Analytical Report to Acute toxicity of CHA 4525 to Daphnia magna in a 48-Hour Immobilization Test, DACO: 9.3,9.3.1,9.3.5
1415026	2003, Acute toxicity of CHA 4525 to Rainbow Trout (Oncorhynchus mykiss) in a 96-Hour Static Test. Final Analytical Report to: Acute toxicity of CHA 4525 to Rainbow Trout (Oncorhynchus mykiss) in a 96-Hour Static Test, DACO: 9.5,9.5.1,9.5.4
1415027	2003, toxicity of CHA 4525 to Pseudokirchneriella subcapitata in an Algal Growth inhibition Test. Final Analytical Report to toxicity of CHA 4525 to Pseudokirchneriella subcapitata in an Algal Growth inhibition Test, DACO: 9.8,9.8.1,9.8.6
1883054	1998, Effects of Sub-Lethal Rates of Roundup Herbicides on Green Ash, DACO: 9.8.7
2020241	2009, Biological Evaluation of the phytotoxicity of A12798QA - Diammonium-Glyphosate SL360 after soil Pre-Plant incorporation (PPI) and post emergence application, DACO: 9.8.4
2032017	2011, A Summary of Relevant Existing information on the Aquatic toxicity of Glyphosate Acid, Glyphosate Salts, Glyphosate-based formulations and formulation Components to Amphibians and Fish, DACO: 9.9
2134645	2011, A 96-hour Flow-Through Shell Deposition Test with the Eastern Oyster, DACO: 9.4.4,9.4.6
2134650	2011, A 96-hour Static Acute toxicity Test with the Sheepshead Minnow, DACO: 9.5.2.4,9.5.4
2162228	2012, A 96-hour Static Acute toxicity Test with the Saltwater Mysid (Americanysis bahia), DACO: 9.4.2,9.4.6
2162290	2012, Acute toxicity Test (Embryo-Larval) with Eastern Oyster (Crassostrea virginica) Under Static Conditions, DACO: 9.4.3,9.4.6
2201993	2011, Wetland Habitat Quality Study - Potential Effects of Glyphosate Herbibicide Applications on Forest Wetland and Amphibian Breeding Success - Annual Report - MNR Competitive Research Programs, DACO: 9.9
2203572	2012, Acute toxicity of Thirty Four Pesticide formulations to Amphibians, Fish, invertebrates, Bacteria, and Algae, and a Comparative Analysis of Their Relative Sensitivity, DACO: 9.9
2211852	2012, Glyphosate SL (A13013M) - Evaluation of the Phytotoxicity to Non Target Terrestrial Plant Vegetative Vigour Test, DACO: 9.8.4
2211858	2012, TK0060935, DACO: 9.8.4
2223076	2012, MON 2139: Acute toxicity Test (Embryo-Larval) with Eastern Oyster (Crassostrea virginica), DACO: 9.4.3,9.4.6

2223078	2012, MON 2139: A 96-Hour Static Acute toxicity Test with the Sheepshead Minnow (Cyprinodon variegatus), DACO: 9.5.2.4,9.5.4
2469799	2012, Effets des pesticides de la vigne sur le cycle biologique de l'escargot dans divers contextes d'exposition - , DACO: 9.2.7,9.3.4
2469803	2007, EPA DER of Bowman, J.H. 1991. Acute toxicity of AMPA to rainbow trout (Oncorhynchus mykiss) - EPA DER 43334713, DACO: 9.5.2.1
2469813	2013, Assessment of herbicide effect on terrestrial plants and habitats in agroecosystems - Final report submitted to the Pest Management regulatory Agency (Health Canada), DACO: 9.8.1
2469823	2012, Glyphosate: An Acute Oral toxicity Study with the Canary (Serinus canaria), DACO: 9.6.2.3
2469824	2012, MON 2139: a 96-Hour Shell Deposition Test with the Eastern Oyster (Crassostrea virginica), DACO: 9.4.4
2469825	2012, MON 2139: A 96-hour flow-through acute toxicity test with the white shrimp (Litopenaeous vannamei), DACO: 9.4.4
2469826	2012, MON 2139: A 96-hour static acute toxicity test with the saltwater mysid (Americamysis bahia), DACO: 9.4.2

# ADDITIONAL INFORMATION CONSIDERED

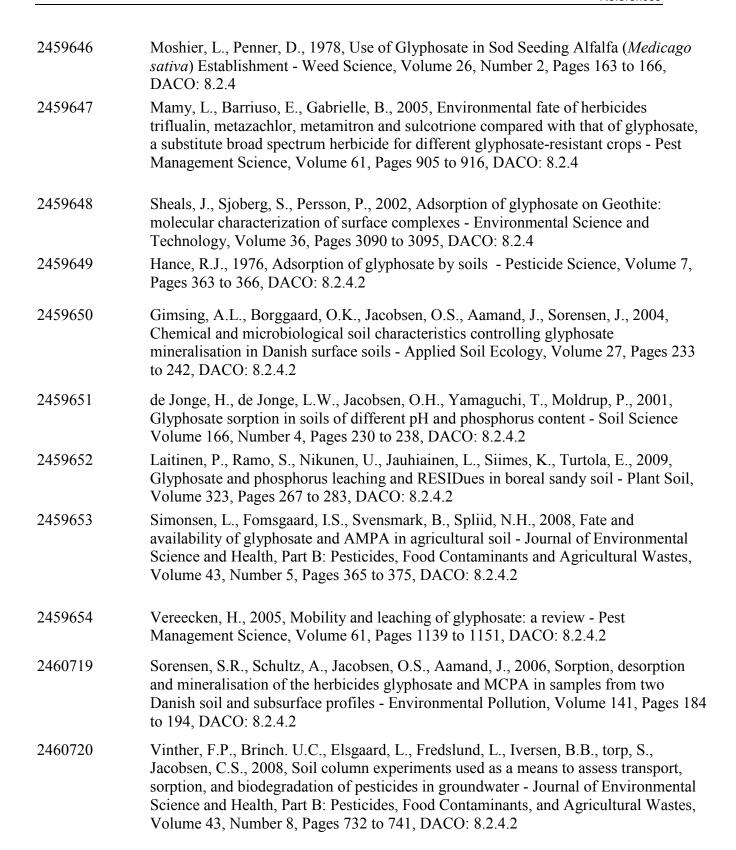
#### **Published Information**

1307571	Giroux, i., 2002, Ministère de l'environnement, direction des écosystèmes aquatiques,
	contamination de l'eau par les pesticides dans les régions de culture de maïs et de soya
	au Québec; résultats des campagnes d'échantillonnage 1999, 2000 et 2001 et évolution
	temporelle de 1992 à 2001., envirodog env/2002/0365, qe/137, DACO: 8.6
1311118	Anderson Anne-Marie, 2005, Alberta environment; Environmental monitoring and
	evaluation branch, Overview of pesticide data in Alberta surface waters since 1995,
	http://www3.gov.ab.ca/env/info/infocentre/publist.cfm DACO: 8.6
1398451	Giroux, I. et al, 2006, Ministère du Développement durable, de l'Environnement et des
	Parcs, Direction du suivi de l'état de l'environnement, Direction des politiques de
	l'eau et Centre d'expertise en analyse environnementale du Québec., Part 1: La
	présence de pesticides dans l'eau au Québec, Bilan dans les cours d'eau de zones en
	culture de maïs et de soya en 2002, 2003 et 2004 et dans les réseaux de distribution
	d'eau potable., http://www.mddep.gouv.qc.ca/pesticides/mais_soya/index.htm DACO: 8.6
1398452	Giroux, I. et al, 2006, Part 2: La présence de pesticides dans l'eau au Québec, Bilan
	dans les cours d'eau de zones en culture de maïs et de soya en 2002, 2003 et 2004 et
	dans les réseaux de distribution d'eau potable. Ministère du Développement durable,
	de l'Environnement et des Parcs, Direction du suivi de l'état de l'environnement,
	Direction des politiques de l'eau et Centre d'expertise en analyse environnementale du
	Québec., http://www.mddep.gouv.qc.ca/pesticides/mais_soya/index.htm DACO: 8.6

1398453	Giroux, I. et al, 2006, Part 3: La présence de pesticides dans l'eau au Québec, Bilan dans les cours d'eau de zones en culture de maïs et de soya en 2002, 2003 et 2004 et dans les réseaux de distribution d'eau potable. Ministère du Développement durable, de l'Environnement et des Parcs, Direction du suivi de l'état de l'environnement, Direction des politiques de l'eau et Centre d'expertise en analyse environnementale du Québec., http://www.mddep.gouv.qc.ca/pesticides/mais_soya/index.htm DACO: 8.6
1560632	2003 Pesticide Sampling Program for Selected Municipal Drinking Water Supplies in New Brunswick.: Tables 4-6: Results by Municipality and QA/QC Samples. DACO: 8.6
1640595	Boldon, M., Harty, C., 2003 Pesticide Sampling Program for Selected Municipal Drinking Water Supplies in New Brunswick, DACO: 8.6
1739313	John Struger, Dean Thompson, Bozena Staznik, Pamela Martin, Tana McDaniel, Chris Marvin, 2007, Bulletin of Environmental Contamination and toxicology 80:378-384, Occurrence of Glyphosate in Surface Waters of Southern Ontario - Glyphosate, DACO: 8.6
2035772	Giroux, I. et al., 2010, Pesticides dans l'eau de surface d'une zone maraîchère Ruisseau Gibeault-Delisle dans les « terres noires » du bassin versant de la rivière Châteauguay de 2005 à 2007 Juin 2010, DACO: 8.6
2035772	Giroux, I. <i>et al.</i> , 2010, Pesticides dans l'eau de surface d'une zone maraîchère Ruisseau Gibeault-Delisle dans les « terres noires » du bassin versant de la rivière Châteauguay de 2005 à 2007 Juin 2010, DACO: 8.6
2102602	Giroux, I., 2010, Présence de pesticides dans l'eau au Québec - Bilan dans quatre cours d'eau de zones en culture de maïs et de soya en 2005, 2006 et 2007 et dans des réseaux de distribution d'eau potable, DACO: 8.6
2149078	Elliott, J. et al., 2011, (2010). Groundwater vulnerability to pesticide contamination in the Assiniboine Delta Aquifer. Environment Canada Pesticide Science Fund, DACO: 8.6
2306368	Giroux, I. and L. Pelletier, Présence de pesticides dans l'eau du Québec : bilan dans quatre cours d'eau de zones en culture de maïs et de soya en 2008, 2009 et 2010, DACO: 8.6
2368762	United States Geological Survey, 2013, Groundwater, DACO: 8.6
2417055	US EPA- STORET, STORET glyphosate data downloaded June 10, 2013, DACO: 8.6
2417068	USGS NAWQA, NAWQA glyphosate data downloaded June 10, 2013, DACO: 8.6
2417071	California Dept. of Pesticide Reg., CDPR glyphosate data downloaded June 10, 2013, DACO: 8.6
2417074	US EPA- STORET, STORET AMPA data downloaded June 10, 2013, DACO: 8.6
2417075	USGS NAWQA, NAWQA AMPA data downloaded June 10, 2013, DACO: 8.6
2417077	California Dept. of Pesticide Reg., CDPR AMPA data downloaded June 10, 2013, DACO: 8.6

2423830	Messing, P.G., Farenhorst, A., Waite, D.T., McQueen, D.A.R., Sproull, J.F., Humpries, D.A. and L.L. Thompson, 2011, Predicting wetland contamination from atmospheric deposition measurements of pesticides in the Canadian prairie pothole region, DACO: 8.6
2423832	Battaglin, W.A., Kolpin, D.W., Scribner, E.A., Kuivila, K.M. and M.W. Sandstrom, 2005, Glyphosate, other herbicides, and transformation products in Midwestern streams, 2002, DACO: 8.6
2423834	Edge, C.B., Thompson, D.G., Hao, C. and J.E. Houlahan, 2012, A silviculture application of the glyphosate-based herbicide VisionMAX to wetlands has limited direct effects on amphibian larvae, DACO: 8.6
2459612	Rueppel, M.L., Brightwell, B.B., Schaefer, J., Marvel J.T., 1977, Metabolism and Degradation of Glyphosate in Soil and Water - Journal of Agricultural and Food Chemistry, Volume 25, Number 3, Pages 517 to 528, DACO: 8.2.3.3.1
2459613	Barrett, K.A., McBride, M.B., 2005, Oxidative Degredation of Glyphosate and Aminomethylphosphonate by Manganese Oxide - Environmental Science and Technology Volume 39, Pages 9223 to 9228, DACO: 8.2.3.3.1
2459614	Lund-Hoie, K., Friestad, H.O., 1986, Photodegradation of the Herbicide Glyphosate in Water - Bulletin of Environmental Contamination and toxicolog, Volume 36, Pages 723 to 729, DACO: 8.2.3.3.2
2459616	R. Atkinson, 1988, Estimation of gas-phase hydroxyl radical rate of constants for organic chemicals - Environmental toxicology and Chemistry, Volume 7, Pages 435 to 442, DACO: 8.2.3.3.3
2459617	Jacob, G.S., Garbow, J.R., Hallas, L.E., Kimack, N.M., Kishore, G.M., 1988, Metabolism of glyphosate in Pseudomonas sp. Strain L Br Applied and Environmental Microbiology, Volume 54, Number 12, Pages 2953 to 2958, DACO: 8.2.3.4.2
2459619	Dick, R.E., Quinn, J.P., 1995, Glyphosate-degrading isolates from environmental samples: occurrence and pathways of degredation - Applied Microbial Biotechnology, Volume 43, Pages 545 to 550, DACO: 8.2.3.4.2
2459620	Kishore, G.M., Jacob, G.S., 1987, Degredation of Glyphosate by Pseudomonas sp. PG2982 via a Sarcosine intermedate - Journal of Biological Chemistry, Volume 262, Number 25, Pages 12164 to 12168, DACO: 8.2.3.4.2
2459621	Borggaard, O.K., Gimsing, A.L., 2008, Fate of glyphosate in soil and the possibility of leaching to ground and surface waters: a review - Pest Management Science, Volume 64, Pages 441 to 456, DACO: 8.2.3.4.2,8.2.4
2459622	Grundmann, S. Dorfler, U., Ruth, B., Loos, C., Wagner, T., Karl, H., Munch, C. Schroll, R., 2008, Mineralization and Transfer Process of <sup>14</sup> C- labeled Pesticides in Outdorr Lysimeters - Water Air Soil Pollution Focus Volume 8, Pages 177 to 185, DACO: 8.2.3.4.2,8.2.4

2459623	Accinelli, C., Koskinen, W.C., Seebinger, J.D., Vicari, A., Sadowsky, M.J., 2005, Effects of incorporated Corn RESIDues on Glyphosate Mineralization and Sorption in Soil - Journal of Agricultural and Food Chemistry, Volume 53, Pages 4110 to 4117, DACO: 8.2.3.4.2
2459624	Laitinen, P, Siimes, K., Eronen, L., Samo, S., Welling, L., Oinonen, S., Mattsoff, L., Ruohonen-Lehto, M., 2006, Fate of the herbicides glyphosate, glufosinate-ammonium, phenmedipham, ethofusmesate and metamitron in two Finnish arable soils - Pest Management Science, Volume 62, Pages 473 to 491, DACO: 8.2.3.4.2
2459625	Al-Rajab, A.J., Schiavon, M., 2010, Degradation of <sup>14</sup> C-glyphosate and aminomethylphosphonic acid (AMPA) in three agricultural soils - Journal of Environmental Science, Volume 22, Number 9, Pages 1374 to 1380, DACO: 8.2.3.4.2
2459629	Bergstrom, L., Borjesson, E. Stenstrom, J., 2011, Laboratory and Lysimeter Studies of Glyphoste and Aminomeethylphosphonic Acid in Sand and a Clay Soil - Journal of Environmental Quality, Volume 40, Pages 98 to 108, DACO: 8.2.3.4.2,8.2.4
2459630	Landry, D., Dousset, S., Fournier, J-C., Andreux, G., 2005, Leaching of glyphosate and AMPA under two soil management practices in Burgundy vineyards - Environmental Pollution Volume 138, Pages 191 to 200, DACO: 8.2.4
2459631	Strange-Hansen, R., Holm, P.E., Jacobsen, O.S., Jacobsen, C.S., 2004, Sorption, mineralization and mobility of N-(phosphonomehtyl)glycine (glyphosate) in five different types of gravel - Pest Management Science Volume 60, Pages 570 to 578, DACO: 8.2.3.3.1,8.2.4
2459632	Gimsing, A.L., Borggaard, O.K., Bang, M., 2004, influence of soil composition on adsorption of glyphosate and phosphate by contrasting Danish surface soils - European Journal of Soil Science, Volume 55, Pages 183 to 191, DACO: 8.2.4,8.2.4.2
2459633	California Department of Pesticide Regulation, 1998, Environmental Fate of Glyphosate, DACO: 8.2.3.2
2459634	California Department of Pesticide Regulation, 1995, interim report of the pesticide chemistry database - Appendix , DACO: 8.2.3.2
2459636	Tu, M., Hurd, C. Randall, J.M. and the Nature Conservancy, 2001, Weed Control Methods Handbook: tools and Techniques for use in Natural Areas - All US Government Documents (Utah Regional Depository) Paper 533, DACO: 8.2.3.3.2
2459639	Carlisle, S.M., Trevors, J.T., 1988, Glyphosate in the Environment - Review article - Water, Air and Soil Pollution Volume 39, Pages 409 to 420, DACO: 8.2.3.3.2
2459642	Chang, F-C., Simcik, M.F., Capel, P.D., 2011, Occurrence and fate of the herbicide glyphosate and its degradate aminomehtylphosphonic acid in the atmosphere - Environmental toxicology and Chemistry, Volume 30, Number 3, Pages 548 to 555, DACO: 8.2.3.3.3
2459645	Food and Agriculture Organization of the United Nations (FAO), 2001, FOA specifications and evaluations for plant protection products: glyphosate, DACO: 8.2.3.2



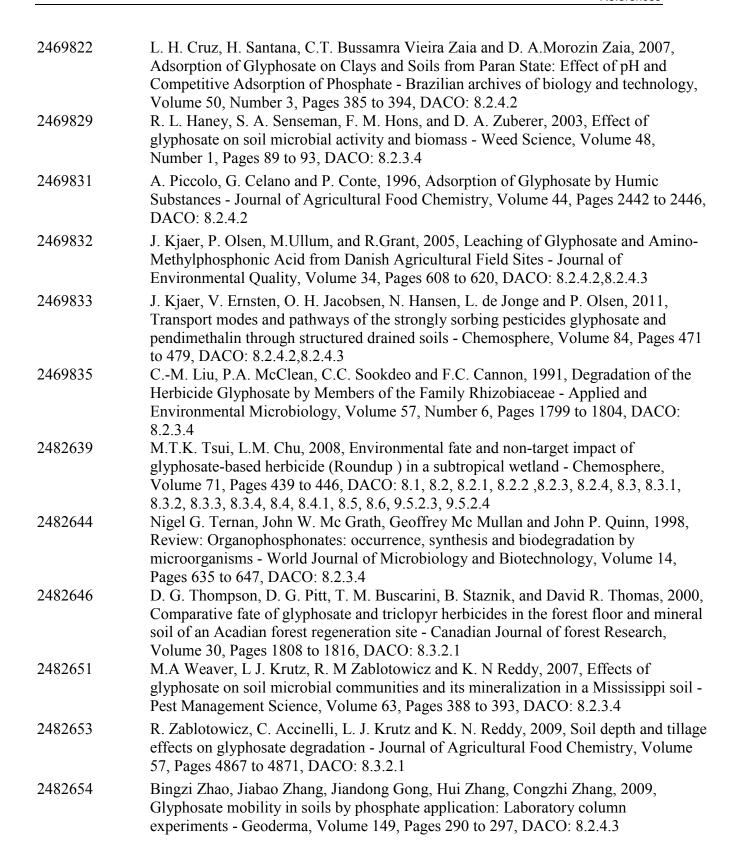
2460721	Xu, D., Meyer, S., Gaultier, J., Farenhorst, A., Pennock, D., 2009, Land use and riparian effects on prairies wetland sediment properties and herbicide sorption coefficients - Journal of Environmental Quality, Volume 28, Pages 1757 to 1765, DACO: 8.2.4.2
2460722	Vinther, F.P., Brinch. U.C., Elsgaard, L., Fredslund, L., Iversen, B.B., torp, S., Jacobsen, C.S., 2008, Field-scale variation in microbial activity and soil properties in relation to mineralization and sorption of pesticides in a sandy soil - Journal of Environmental Quality, Volume 37, Pages 1710 to 1718, DACO: 8.2.4.2
2460723	Piccolo, A., Celano, G., Arienzo, M., Mirabella, A., 1994, Adsorption and desorption of glyphosate in some European soils - Journal of Environmental Science and Health Volume B29, Number 6, Pages 1105 to 1115, DACO: 8.2.4.2
2460724	Cheah, U-B., Kirkwood, R.C., Lum, K-Y., 1997, Adsorption, Desorption and mobility of four commonly used pesticides in Malaysian Agricultural soils - Pesticide Science, Volume 50, Pages 53 to 63, DACO: 8.2.4.2
2460725	Glass, R., 1987, Adsorption of glyphosate by soils and clay minerals - Journal of Agricultural Food Chemistry, Volume 35, Pages 497 to 500, DACO: 8.2.4.2
2460727	Sprankle, P., Meggitt, W.F., Penner, D., 1975, Adsorption, Mobility and Microbial Degradation of glyphosate in the soil - Weed Science, Volume 23, Number 3, Pages 229 to 234, DACO: 8.2.4
2460728	Fomsgaard, I.S. Spliid, N.H., Felding, G., 2003, Leaching of Pesticides through normal-tillage and low-tillage soil - A lysimeter study. II. Glyphosate - Journal of environmental Science and Health, Part B: Pesticides, Food Contaminants, and Agricultural Wastes, Volume B38, Number 1, Pages 19 to 35, DACO: 8.2.4
2460729	Laitinen, P., Ramo, S., Siimes, K., 2007, Glyphosate translocation from plants to soil - does this constitute a significant proportion of Residues in soil? - Plant Soil Volume 300, Pages 51 to 60, DACO: 8.2.4
2460730	Grolimund, D., Borkovec, M., Barmettler, K. and Sticher, H., 2006, Colloid-facilitated transport of strongly sorbing contaminants in natural porous media: A laboratory column study - Environmental Science and Technology, Volume 30, Pages 3118 to 3123, DACO: 8.2.4
2460731	de Jonge, L.W., Kjaergaard, C., Moldrup, P., 2004, Colloids and colloid-facilitated transport of contaminants in soils: An introduction - Vadose Zone Journal, Volume 3, Pages 321 to 325, DACO: 8.2.4
2460733	Ragab, M.T.H., Abdel-Kader, M.K.H., Stiles, D.A., 1985, Fate of glyphosate in a sandy loam soil and analysis for residues in field-grown crops - Proceedings of the Nova Scotia institute of Science, Volume 35, Pages 67 to 70, DACO: 8.3.2
2460734	Screpanti, C., Accinelli, C., Vicari, A., Catizone, P., 2005, Glyphosate and glufosinate-ammonium runoff from a corn-growing area in Italy - Agronomy for Sustainable Development, Volume 25, Pages 407-412, DACO: 8.2.4
2460735	E. Capri and A. Vicari, 2010, Environmental fate and behaviour of glyphosate and its main metabolite - European Glyphosate Environmental information Source (EGEIS),

	DACO: 8.2.4
2460736	Newton, M., Howard, K.,M., Kelpsas, B.R., Danhaus, R., Lottman, C.M., Dubelman, S, 1984, Fate of glyphosate in an Oregon forest ecosystem - Journal of Agricultural Food Chemistry, Volume 32, Pages 1144 to 1151, DACO: 8.2.4
2460737	Roy, D.N., Konar, S.K., Banerjee, S., Charles, D.A., Thompson, D.G., Prasad, R., 1989, Persistence, movement and degradation of glyphosate in selected Canadian Boreal forest soils - Journal of Agricultural Food Chemistry, Volume 37, Pages 437 to 440, DACO: 8.2.4
2460738	Degenhardt, D., Humphries, D., Cessna, A.J., Messing, P., Badious, P.H., Raina, R., forenhorst, A, Pennock, D.J., 2012, Dissipation of glyphosate and aminomethylphosphonic acid in water and sediment of two Canadian prairie wetlands - Journal of Environmental Science and Health, Part B: Pesticides, Food Contaminants, and Agricultural Wastes, Volume 47, Number 7, Pages 631 to 639, DACO: 8.3.3.1
2460739	Gimsing, A.L., Borggaard, O.K., Sestoft, P., 2004, Modeling the kenetics of competitive adsorption and desorption of glyphosate and phosphate on Goethite and Gibbsite and in soils - Environmental Science and Technology, Volume 38, Pages 1718 to 1722, DACO: 8.2.4.2
2460740	Goldsborough, L.G., Brown, D.J., 1993, Dissipation of glyphosate and aminomethylphosphonic acid in water and sediment of Boreal forest Ponds - Environmental toxicology and Chemistry, Volume 12, Pages 1139 to 1147, DACO: 8.3.3.1
2460741	Newton, M., Horner, L.M., Cowell, J.E., White, D.E., Cole, E.C., 1994, Dissipation of glyphosate and aminomethylphosphonic acid in North American forests - Journal of Agricultural Food Chemistry, Volume 42, Pages 1795 to 1802, DACO: 8.3.3.2
2460744	Quaghebeur, D., De Smet, B., De Wulf, E., Steurbaut, W., 2004, Pesticides in rainwater in Flanders, Belgium: results from the monitoring program 1997 to 2001 - Journal of Environmental Monitoring, Volume 6, Pages 182 to 190, DACO: 8.2.4.5
2460745	University of Herforshire, UK., 2013, IUPAC - Global availability of information on agrochemicals - Aminomethylphosphonic acid - PPDB, DACO: 8.2.3.4.2
2460746	Canadian Council of Ministers of the Environment, 2012, Canadian Water Quality Guidelines for the Protection of Aquatic Life: Glyphosate. in: Canadian environmental quality guidelines - Environment Canada Publication No. 1299 ISBN 1-896997-34-1, DACO: 8.6
2460747	Scribner, E.A., Battaglin, W.A., Gillion, R.J., Meyer, M.T., 2007, Concentrations of glyphosate, its degradation product, aminomethylphosphonic acid, and glufosinate in ground- and surface-water, rainfall and soil samples collected in the United States 2001-06 - U.S. Geological Survey Scientific investigations Report 2007-5122,, DACO: 8.6
2460748	Coupe, R.H., Kalkhoff, S.J., Capel, P.D., Gregoire, C., 2011, Fate and transport of glyphosate and aminomethylphosphonic acid in surface waters of agricultural basins - Pest Management Science, Volume 68, Pages 16 to 30, DACO: 8.2.4,8.3.3
2460749	Annett, R., Habibi, H.R., Hontela, A., 2014, Impact of glyphosate and glyphosate-based herbicides on the freshwater environment - Journal of Applied toxicology,

2460750 2460751	DACO: 8.6 Sanchis, J., Kantiani, L., Llorca, M., Rubio, F., Ginebreda, A., Fraile, J., Garrido, T., Farre, M., 2011, Determination of glyphosate in groundwater samples using an ultrasensitive immunoassay and confirmation by on-line solid-phase extraction followed by liquid chromatography coupled to tandem mass spectrometry - Analytical and Bioanalytical Chemistry, Volume 402, Pages 2335 to 2345, DACO: 8.2.4,8.3.3 Beauchemin, S., Simard, R.R., 1999, Soil phosphorus saturation degree: Review of some indices and their suitability for P management in Quibec, Canada - Canadian
	Journal of Soil Science, Pages 615 to 624, DACO: 8.2.4
2460752	Ekholm, P., Turtola, E., Gronroos, J., Seuri, P., Ylivainio, K., 2005, Phosphorus loss from different farming systems estimated from soil surface phosphorus balance - Agriculture, Ecosystems and Environment, Volume 110, Pages 266 to 278, DACO: 8.2.4
2460753	Uln, B., Jacobsson, C., 2005, Critical evaluation of measures to mitigate phosphorus losses from agricultural land to surface waters in Sweden - Science of the total Environment Volume 344, Pages 37 to 50, DACO: 8.2.4
2460754	Sims, J.T., Simard, R.R. and Joern, B.C., 1998, Phosphorus loss in agricultural drainage: Historical perspective and current research - Journal of Environmental Quality, Volume 27, Pages 277 to 293, DACO: 8.2.4
2460755	Feng, J.C., Thompson, D.G., Reynolds, P.E., 1990, Fate of glyphosate in a Canadian forest Wetland. 1. Aquatic residues and Off-Target Deposit Assessment - Journal of Agricultural Food Chemistry, Volume 38, Pages 1110 to 1118, DACO: 8.3.3
2460756	Anton, F.A., Cuadra, L.M., Gutierrez, P., Laborda, E. Laborda, P., 1993, Degradational behaviour of the pesticides glyphosate and diflubenzuron in water - Bulletin of Environmental Contamination toxicology, Volume 51, Pages 881 to 888, DACO: 8.2.3.2
2460757	Yuan, G., Lavkulich, L.M., 1994, Phosphate sorption in relation to extractable iron and aluminum in spodosols - Soil Science Society of America Journal, Volume 58, Pages 343 to 346, DACO: 8.2.4
2460758	Mckeague, J.A., Brydon, J.E., Miles, N.M., 1971, Differentiation of forms of extractable iron and aluminum in soils - Soil Science Society of America Journal, Volume 35, Pages 33 to 37, DACO: 8.2.4
2460759	Syracuse Environmental Research Associates inc, 2011, Glyphosate - Human Health and Ecological Risk Assessment Final Report SERA TR-052-22-03b - SERA TR-052-22-03b, DACO: 8.2.4.2
2460760	Syracuse Environmental Research Associates inc, 2003, Glyphosate - Human Health and Ecological Risk Assessment Final Report SERA TR 02-43-09-04a - SERA TR 02-43-09-04a, DACO: 8.2.4.2
2460768	Beltran, J. Gerritse, R.G., Hernandex, F., 1998, Effects of flow rate on the adsorption and desorption of glyphosate, simazine and atrazine in columns of sandy soils - European Journal of Soil Science Volume 49, Pages 149 to 156, DACO: 8.2.4.3

2462220	Stuart, M., Lapworth, D., Crane, E., Hart, A., 2012, Review of risk from potential emerging contaminants in UK groundwater - Science of the total Environment, Volume 416, Pages 1 to 21, DACO: 8.2.3.4.2
2462221	Borggaard, O.K., 2011, Does phosphate affect soil sorption of degradation of glyphosate? - A review - Trends in Soil Science and Plant Nutrition Journal, Volume 2, Number 1, Pages 16 to 27, DACO: 8.2.4.3
2462222	Battaglin, W.A., Kolpin, D.W., Scribner, E.A., Kuivila, K.M. Sandstrom, M.W., 2005, Glyphosate, other herbicides, and transformation products in midwestern streams, 2002 - Journal of the American Water Resources Association, DACO: 8.3
2462223	Gregpor, C., Payraudeau, S., Domange, N., 2010, Use and fate of 17 pesticides applied on a vineyard catchment - international Journal of Environmental Analytical Chemistry, Volume 90, P (3-6):406-420, DACO: 8.3
2462224	Siimes, K., Ramo, S. Welling, L., Nikunen, U., Laitinen, P., 2006, Comparison of the behaviour of three herbicides in a field experiment under bare soil conditions - Agriculture Water Management, Volume 84, Pages 53 to 64, DACO: 8.3
2462225	Struger, J., Thompson, D., Staznik, B., Martin, P., McDaniel, T., Marvin, C., 2008, Occurrence of glyphosate in surface waters in Southern Ontario - Bulletin of Environmental Contamination and toxicology Volume 80, Pages 378 to 384, DACO: 8.3
2462226	Edwards, W.M., Triplett, G.B., Kramer, R.M., 1980, A watershed study of glyphosate transport in runoff - Journal of Environmental Quality, Volume 9, Pages 661 to 665, DACO: 8.3
2462252	Takacs, P., Martin, P.A., Struger, J., 2002, Pesticides in Ontario: A critical assessment of potential toxicity of agricultural products to wildlife, with consideration for endocrine disruption Volume 2: Triazine herbicides, glyphosate and metolachlor - Environment Canada Technical Report Series: Number 369, DACO: 8.5,8.6
2462253	International Program on Chemical Safety, inCHEM, 1994, 1994, Environmental health criteria 159; glyphosate, DACO: 8.6,9.9
2462254	Miles, C.J., Moye, H.A., 1988, Extraction of glyphosate herbicide from soil and clay minerals and determination of residues in soils - Journal of Agricultural Food Chemistry, Volume 36, Pages 486 to 491, DACO: 8.2.4.2
2462255	Heinonen-Tanski, H., 1989, The effect of temperature and liming on the degradation of glyphosate in two arctic forest soils - Soil Biology and Biochemistry, Volume 21, Number 2, Pages 313 to 317, DACO: 8.2.4.2
2462258	Aparicio, V.C., De Geronimo, E., Marino, D. Primost, J., Carriquiriborde, P., Costa, J.L., 2013, Environmental fate of glyphosate and aminomethylphosponic acid in surface water and soil of agricultural basins - Chemosphere, Volume 93, Number 9, Pages 1866 to 1873, DACO: 8.5
2469252	Madhun, Y.A., Young, J.L., Freed, V.H., 1986, Binding of Herbicides by Watersoluble Organic materials from Soil - Journal of Environmental Quality, Volume 15, Pages 64 to 68, DACO: 8.2.4.2
2469253	McConnell, J.S., Hossner, L.R., 1985, pH-Dependent Adsorption Isotherms of Glyphosate - Journal of Agricultural Food Chemistry. 33:1075-1078, DACO: 8.2.4.2

2469254 Feng, J.C., Thompson, D.G., 1990, Fate of glyphosate in a Canadian forest Watershed. 2. Persistence in Foliage and Soils - Journal of Agricultural Food Chemistry, Volume 38, Pages 1118 to 1125, DACO: 8.3.2.1 2469256 van Ginkel, C.G., Stroo, C.A., Kroon, A.G.M., 1993, Biodegradability of ethoxylated fatty amines: detoxification through a central fission of these surfactants - The Science of the total Environment, Supplement. Pages 689 to 697, DACO: 8.2.2.1 van Ginkel, C.G., Kroon, A.G.M., 1993, Metabolic pathway for the degradation of 2469258 octadedyl bis(2-hydroxyethyl)amine - Biodegradation, Volume 3, Pages 435 to 443, DACO: 8.2.3.4 2469259 Krogh, A.K., Halling-Sorensen, B., Morgensen, B.B., Vejrup, K.J., 2004, Chapter 26: The environmental impact of surfactant ingredients in pesticide formulations - Special focus on alcohol dethoxylates and alkylamine ethoxylates - The Danish University of Pharmaceutical Sciences, Copenhagen, Denmark. National Environmental Research institute, Roskilde, Denmark I., DACO: 8.2.4.2 2469265 Akzo Nobel, 2010, Surface Chemistry, General Catalog - Surface Chemistry, General Catalog. Publication SC-10-06, DACO: 8.2.1 Akzo Nobel Surface Chemistry AB, 2010, Environmental assessment: Tallow 2469272 alkylamine ethoxylate, DACO: 8.2.1 Lang, R.F., Parra-Diaz, D., Jacobs, D., 1999, Analysis of ethoxylated fatty amines. 2469273 Comparison of methods for the determination of molecular weight - Journal of surfactants and Detergents, Volume 2, Number 4, Pages 503 to 513, DACO: 8.2.1 2469805 Benetoli, L.O.B., Santana, H., Carneiro, C.E.A. Zaia, D.A., 2010, Adsorption of glyphosate in a forest soil: a study using Mossbauer and FT-IR spectroscopy -Ouimica Nova, Volume 33, Number 4, Pages 855 to 859, DACO: 8.2.4.2 Toni, L.R.M, Santana, H. and Zaia, D.A., 2006, Adsorção de glifosato sobre solos e 2469806 minerais - Quimica Nova, Volume 29, Number 4, Pages 829 to 833, DACO: 8.2.4.2 2469812 Ying, G.G., 2006, Fate, behavior and effects of surfactants and their degradation products in the environment - Environmental international, Volume 32, Pages 417 to 431, DACO: 8.2.4.2 A.J. Al-Rajab, S. Amellal and M. Schiavon, 2008, Sorption and leaching of <sup>14</sup>C-2469816 glyphosate in agricultural soils - Agronomy for Sustainable Development, Volume 28, Pages 419 to 428, DACO: 8.2.4.2 C. N. Albers, G. T. Banta, P. E. Hansen and O. S. Jacobsen, 2009, The influence of 2469817 organic matter on sorption and fate of glyphosate in soil - Comparing different soils and humic substances - Environmental Pollution, Volume 157, Pages 2865 to 2870, DACO: 8.2.4.2 2469819 A.S.F. Araujo, R.T.R. Monteiro and R.B. Abarkeli, 2003, Effect of glyphosate on the microbial activity of two Brazilian soils - Chemosphere, Volume 52, Pages 799 to 804, DACO: 8.2.3.4.2 2469821 Sari Autio, Katri Siimes, Pirkko Laitinen, Sari Ramo, Seija Oinonen and Liisa Eronen, 2004, Adsorption of sugar beet herbicides to Finnish soils - Chemosphere, Volume 55, Pages 215 to 226, DACO: 8.2.4.2



711135	Forbis, A.D., 1987, Chronic toxicity of <sup>14</sup> C-SC-0224 to <i>Daphnia magna</i> Under Flow Through Test Conditions, DACO: 9.3.3
711141	Smyth, D.V.; Tapp, J.F., 1988, Determination of toxicity to the green alga <i>Selenastrum capricornutum</i> , DACO: 9.8.2
1767122	Govindarajulu, P.P. (2008) Literature Review of impacts of glphosate herbicide on amphibians: What risks can the silvicultural use of this herbicide pose for amphibians in B.C. British Columbia Ministry of the Environment. Wildlife Report No. R-28.
2032019	Abel, P.D. and Skidmore, J.F., 1975, toxic Effects of an Anionic Detergent on the Gills of Rainbow Trout, DACO: 9.9
2032022	Bernal, M.H. et al, 2009, toxicity of formulated Glyphosate (Glyphos) and Cosmo-Flux to Larval Colombian Frogs 1. Laboratory Acute toxicity, DACO: 9.9
2032031	Dinehart, Simon K. et al, 2010, Acute and Chronic toxicity of Roundup Weathermax and Ignite 280 SL to Larval Spea Multiplicata and S. Bombifrons from the Southern High Plains, USA, DACO: 9.9
2032032	Edginton, Andrea N. et al, 2004, Comparative Effects of pH and Vision Herbicide on Two Life Stages of Four Anuran Amphibian Species, DACO: 9.9
2032034	Folmar, L.C. et al, 1979, toxicity of the Herbicide Glyphosate and Several of its formulations to Fish and Aquatic invertebrates, DACO: 9.9
2032035	Giesy, John P. et al, 2000, Ecotoxicological Risk Assessment for Roundup Herbicide, DACO: 9.9
2032037	Hildebrand, Lloyd D. et al, 1982, Experimental Studies of Rainbow Trout Populations Exposed to Field Applications of Roundup Herbicide, DACO: 9.9
2032039	Howe, Christina M. et al, 2004, toxicity of Glyphosate-Based Pesticides to Four North American Frog Species, DACO: 9.9
2032040	Janz, David M. et al, 1991, Acute Physiological Stress Responses of Juvenile Coho Salmon (Oncorhynchus Kisutch) to Sublethal Concentrations of Garlon 4, Garlon 3A and Vision Herbicides, DACO: 9.9
2032050	Liong, P.C. et al, 1988, toxicity of Some Pesticides towards Freshwater Fishes, DACO: 9.9
2032052	Mann, R.M. and Bidwell, J.R., 1999, The toxicity of Glyphosate and Several Glyphosate formulations to Four Species of Southwestern Australian Frogs, DACO: 9.9
2032053	Mayer, Foster L. and Ellersieck, Mark R., 1986, Manual of Acute toxicity: interpretation and Data Base for 410 Chemicals and 66 Species of Freshwater Animals, DACO: 9.9
2032054	Mitchell, David G. et al, 1987, Acute toxicity of Roundup and Rodeo Herbicides to Rainbow Trout, Chinook, and Coho Salmon, DACO: 9.9
2032055	Morgan, M.J. and Kiceniuk, J.W., 1992, Response of Rainbow Trout to a Two Month Exposure to Vision, a Glyphosate Herbicide, DACO: 9.9
2032057	Neskovic, N.K. et al, 1996, Biochemical and Histopathological Effects of Glyphosate on Carp, <i>Cyprinus Carpio</i> L., DACO: 9.9

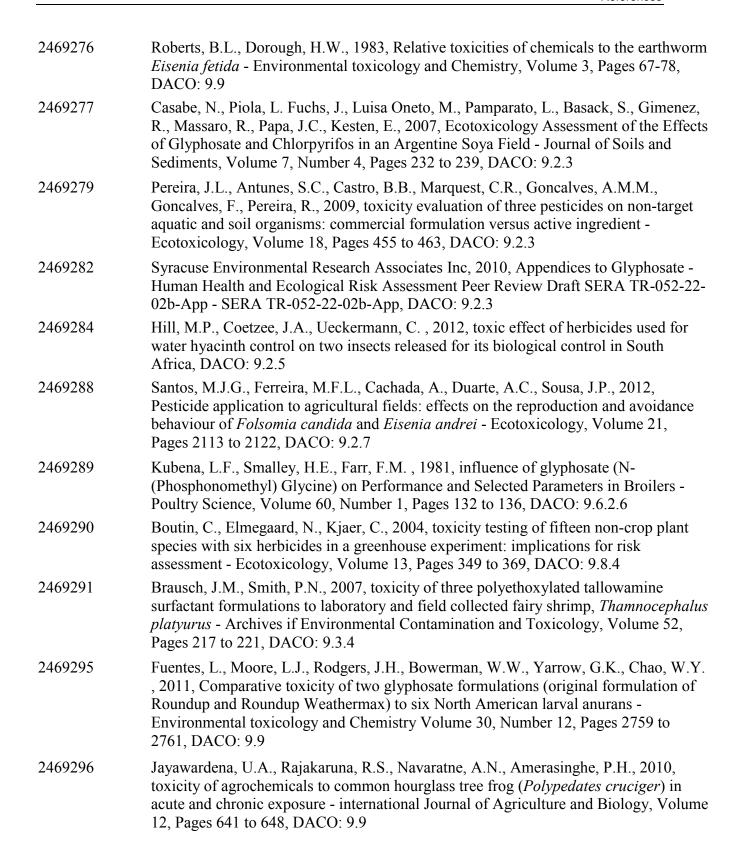
2032058	Perkins, Peggy J. et al, 2000, toxicity of Glyphosate and Triclopyr Using the Frog Embryo Teratogenesis Assay - <i>Xenopus</i> , DACO: 9.9
2032060	Relyea, Rick A. and Jones, Devin K., 2009, The toxicity of Roundup Original Max to 13 Species of Larval Amphibians, DACO: 9.9
2032065	Servizi, J.A. et al, 1987, Acute toxicity of Garlon 4 and Roundup Herbicides to Salmon, Daphnia, and Trout, DACO: 9.9
2032071	Thompson, Dean G. et al, 2004, Chemical and Biomonitoring to Assess Potential Acute Effects of Vision Herbicide on Native Amphibian Larvae in Forest Wetlands, Environmental toxicology and Chemistry, Volume 23, Page 843 to 849. DACO: 9.9
2032074	Wan, M.T. et al, 1989, Effects of Different Dilution Water Tpyes on the Acute toxicity to Juvenile Pacific Salmonids and Rainbow Trout of Glyphosate and Its formulated Products, DACO: 9.9
2032077	Wojtaszek, Barbara F. et al, 2004, Effects of Vision Herbicide on Mortality, Avoidance Response, and Growth of Amphibian Larvae in Two forest Wetlands, DACO: 9.9
2104780	Wang, N. et al., 2005, influence of Sediment on the Fate and toxicity of a Polyethoxylated Tallowamine Surfactant System (MON 0818) in Aquatic Microcosms, DACO: 9.9
2160347	Elliott, J.E. et al, 2011, Chapter 9 - Amphibians are Not Ready for Roundup - Wildlife Ecotoxicology: Forensic Approaches, Emerging Topics in Ecotoxicology 3, DOI 10.1007/978-0-387-89432-4_9, DACO: 11.1,9.9
2160348	Solomon, Keith R., E.J.P. Marshall, and Gabriel Carrasquilla, 2009, Human Health and Environmental Risk from the Use of Glyphosate Formulations to Control the Production of Coca in Columbia: Overview and Conclusions - Journal of Toxicology and Environmental Health, Part A, Volume 72, Pages 914 to 920, DACO: 11.1,9.9
2160350	M.H. Bernal, K.R. Solomon, and G. Carrasquilla, 2009, Toxicity of Formulated Glyphosate (Glyphos) and Cosmo-Flux to Larval Columbian Frogs 1. Laboratory Acute Toxicity - Journal of Toxicology and Environmental Health, Part A, Volume 72, Pages 961 to 965, DACO: 11.1,9.9
2160351	M.H. Bernal, K.R. Solomon, and G. Carrasquilla, 2009, toxicity of formulated Glyphosate (Glyphos) and Cosmo-Flux to Larval and Juvenile Columbian Frogs 2. Field and Laboratory Microcosm Acute toxicity - Journal of toxicology and Environmental Health, Part A. Volume 72, Pages 966 to 973, DACO: 11.1,9.9
2160353	Gahl, Meagan K, Bruce D. Pauli, and Jeff E. Houlahan, 2011, Effects of Chytrid Fungus and a Glyphosate-Based Herbicide on Survival and Growth of Wood Frogs (Lithobates sylvaticus) - Ecological Applications, Volume 21, Number 7, Pages 2521 to 2529, DACO: 11.1,9.9
2160354	Mann, Reinier M., Ross V. Hyne, Catherine B. Choung, and Scott P. Wilson, 2009, Amphibians and Agricultural Chemicals: Review of the Risk in a Complex Environment - Environmental Pollution, Volume 157, Pages 2903 to 2927, DACO: 11.1,9.9

2203551	Moore, Lindsay J., 2012, Relative toxicity of the Components of the Original formulation of Roundup to Five North American Anurans - Ecotoxicology and Environmental Safety, Volume 78, Pages 128 to 133, DACO: 9.9
2201979	Popescu, Viorel D. et al, 2012, The Role of Forest Harvesting and Subsequent Vegetative Regrowth in Determining Patterns of Amphibian Habitat Use - Forest Ecology and Management, Volume 270, Pages 163 to 174, DACO: 9.9
2201984	Thompson. 2012. Natural Resources Canada, 2012, Forest Herbicide Research Bulletin 53, DACO: 9.9
2201988	Chen, Celia Y., Kevin M. Hathaway, and Carol L. Folt, 2004, Multiple Stress Effects of Vision Herbicide, pH, and Food on Zooplankton and Larval Amphibian Species from Forest Wetlands - Environmental Toxicology and Chemistry, Volume 23, Number 4, Pages 823 to 831, DACO: 9.9
2460742	Wang, Y-S., Yen, J-H., Hsieh, Y-N., Chen, Y-L., 1994, Dissipation of 2,4-D, glyphosate and paraquat in river water - Water, Air and Soil Pollution Volume 72, Pages 1 to 7, DACO: 9.4.8
2460743	Wang, Y-S., Jaw, C-G., Chen, Y-L., 1994, Accumulation of 2,4-D and glyphosate in Fish and water Hyacinth - Water, Air and Soil Pollution, Volume 74, Pages 397 to 403, DACO: 9.4.8
2462227	Romero, D.M., de Molina. M.C.R., Juarez, A.B., 2011, Oxidative stress induced by a commercial glyphosate formulation in a tolerant strain of <i>Chlorella kessleri</i> - Ecotoxicology and Environmental Safety, Volume 74, Pages 741 to 747, DACO: 9.8.2,9.8.3
2462228	Lipok, J., Studnik, H., Gruyaert, S., 2010, The toxicity of Roundup 360 SL formulation and its main constituents: Glyphosate and isopropylamine towards non-target water photoautotrophs - Ecotoxicology and Environmental Safety, Volume 73, Pages 1681 to 1688, DACO: 9.8.2,9.8.3
2462229	Shiogiri, N.S., Paulino, M.G., Carraschi, S.P., Baraldi, F.G., de Cruz, C., Fernandes, M.N., 2012, Acute exposure of a glyphosate-based herbicide affects the gills and liver of the Neotropical fish, <i>Piaractus mesopotamicus</i> - Environmental toxicology and Pharmacology, Volume 34, Pages 288 to 296, DACO: 9.5.2.3
2462230	Filizadeh, Y. Rajabi Islami, H., 2011, toxicity determination of three sturgeon species exposed to glyphosate - Iranian Journal of Fisheries Science, Volume 10, Number 3, Pages 383 to 392, DACO: 9.5.2.3
2462231	Vera-Candioti, J., Soloneski, S., Larramendy, M.L., 2012, Evaluation of the genotoxic and cytotoxic effects of glyphosate-based herbicides in the ten spotted live-bearer fish <i>Cnesterodon decemmaculatus</i> (jenyns, 1842) - Ecotoxicology and Environmental Safety, Volume 89, Pages 166 to 173, DACO: 9.5.2.3
2462232	Chandrasekera, W.U., Weeratunga, N.P., 2012, The lethal impacts of roundup (glyphosate) ont eh fingerlings of guppy, <i>Poecilia reticulata</i> Peters, 1859 - Aquatculture Asia, Volume XVII, Number 1, Pages 39, DACO: 9.5.2.3

2462233 Didigwu Nwani, C., Nagpure, N.S., Kumar, R., Kushwaha, B., Kumar, P., Lakra, W.S., 2010, Lethal concentration and toxicity stress of Carbosulfan, Glyphosate and Atrazine to freshwater air breathing fish *Channa punctatus* (Bloch) - international Aquatic Research, Volume 2, Pages 105 to 111, DACO: 9.5.2.3 2462234 Hued, A.C., Oberhofer, S., Bistoni, M.A., 2012, Exposure to a commercial glyphosate formulation (Roundup) alters normal gill and liver histology and affects male sexual activity of Jenynsia multidentata (Anablepidae, Cyprinodontiformes) - Archives of Environmental Contamination and toxicology, Volume 62, Pages 107 to 117, DACO: 9.5.2.3 2462235 Shiogiri, N.S., Carraschi, S.P., Cubo, P., Schiavetti, B.L., da Cruz, C., Pitelli, R.A., 2010, Ecotoxicity of glyphosate and aterbane br surfactant on guaru (*Phalloceros* caudimaculatus) - Maringa Volume 32, Number 3, Pages 285 to 289, DACO: 9.5.2.3 Tatum, V.L., Borton, D.L., Streblow, W.R., Louch, J., Shepard, J.P., 2011, Acute 2462236 toxicity of Commonly used forestry Herbicide Mixtures to Ceriodaphnia dubia and Pimephales promelas - Environmental toxicology, Volume 27, Pages 671 to 684, DACO: 9.5.2.3 2462237 Cuhra, M., Traavid, T., Bohn, T., 2013, Clone- and age-dependent toxicity of a glyphosate commercial formulation and its active ingredient in Daphnia magna -Ecotoxicology, Volume 22, Pages 251 to 262, DACO: 9.3.2 Uchida, M., Takumi, S., Tachikawa, K., Yamauchi, R., Goto, Y., Matsusaki, H., 2462238 Nakamura, H., Kagami, Y., Kusano, T., Arizonon, K., 2012, toxicity evaluation of glyphosate agrochemical components using Japanese medaka (Oryzias latipes) and DNA microarray gene expression analysis - The Journal of toxicology Sciences Volume 37, Number 2, Pages 245 to 254, DACO: 9.5.2.3 2462239 Le, T-H., Lim, E-S., Lee, S.K., Choi, Y-W., Kim, Y-W., Min, J., 2010, Effects of glyphosate and methidathion on the expression of the DHB, VTG, ARNT, CYP4 and CYP314 in *Daphnia magna* - Chemosphere, Volume 79, Pages 67 to 71, DACO: 9.3.2 2462240 Le Mer, C., Roy, R.L., Pellerin, J., Couillard, C.M., Maltais, D., 2013, Effects of chronic exposures to ther herbicides atrazine and glyphosate to larvae of the threespine (Gasterosteu aculeatus) - Ecotoxicology and Environmental Safety, Volume 89, Pages 174 to 181, DACO: 9.5.2.4 Akcha, F., Spagnol, C., Rouxel, J., 2012, Genotoxicity of diuron and glyphosate in 2462241 oyster spermatozoa and embryos - Aquatic toxicology, Volumes 106 to 107, Pages 104 to 113, DACO: 9.4.3 2462242 Mottier, A., Kientz-Bouchart, V., Serpentinit, A., Lebel, J.M., Jha, A.N., Costil, K., 2013, Effects of glyphosate-based herbicides on embryo-larval development and metamorphosis in the Pacific Oyseter, Crassostrea gigas - Aquatic toxicology, Volumes 128 to 129, Pages 67 to 78, DACO: 9.4.3 2462243 Osterberg, J.S., Darnell, K.M., Dlickley, T.M., Romano, J.A., Rottschof, D., 2012, Acute toxicity and sub-lethal effects of common pesticides in post-larval and juvenile blue crabs, Callinectes sapidus - Journal of Experimental Marine Biology and Ecotoxicology, Volumes 424 to 425, Pages 5 to 14, DACO: 9.4.2

2462244 Bonneneau, C., Gallard Sague, I. Urrea, G., Guasch, H., 2012, Light history modulates antioxidant and photosynthetic responses of biofilms to both natural (light) and chemical (herbicides) stressors - Ecotoxicology, Volume 21, Pages 1208 to 1224, DACO: 9.8.2 Bernard, M.B., Cole, P., Kobelt, A., Horne, P.A., Altmann, J., Wratten, S.D., Yen, 2462245 A.L., 2010, Reducing the Impact of Pesticides on Biological Control in Australian Vineyards: Pesticide Mortality and Fecundity Effects on an indicator Species, the Predatory Mite Euseius victoriensis (Acari: Phytoseiidae) - Journal of Economic Entomology, Volume 103, Number 6, Pages 2061 to 2071, DACO: 9.2.5 2462246 Barky, F.A., Abdelsalam, H.A., Mohmoud, M.B., Hamdi, S.A.H., 2012, influence of Atrazine and Roundup pesticides on biochemical and molecular aspects of Biomphalaria alexandrina snails - Pesticide Biochemistry and Physiology, Volume 104, Pages 9 to 18, DACO: 9.2.7 2462247 Druart, C., Scheirfler, R., Millet, M. de Vaufleury, A., 2012, Land snail eggs bioassays: A new tool to assess embryotoxicity of contaminants in the solid, liquid or gaseous phase of soil - Applied Soil Ecology, Volume 53, Pages 56 to 64, DACO: 9.2.7 2462248 Druart, C., Scheirfler, R., de Vaufleury, A., 2010, towards the development of an embryotoxicity bioassay with terrestrial snails: Screening approach for cadmium and pesticides - Journal of Hazardous Materials, Volume 184, Pages 26 to 33, DACO: 9.2.7 2462249 Santos et al, 2011, Evaluation of the joint effect of glyphosate and dimethoate using a small-scale terrestrial ecosystem - Ecotoxicology and Environmental Safety, Volume 74, Pages 1994 to 2001, DACO: 9.2.3 2462250 Wang, Y., Wu, S., Chen, L. Wu, C., Yu, R., Wang, Q., Zhao, X., 2012, toxicity assessment of 45 pesticides to the epigeic earthworm Eisenia fetida - Chemosphere, Volume 88, Pages 484 to 491, DACO: 9.2.3 2462251 Zhou, C-F., Wang, Y-J. Yu, Y-C., Sun, R-J., Zhu, X-D., Zhang, H-L., Zhou, D-M., 2012, Does glyphosate impact on Cu uptake by, and toxicity to, the earthworm *Eisenia* fetida? - Ecotoxicology, Volume 21, Pages 2297 to 2305, DACO: 9.2.3 2462256 Folmar, L.C., Sanders, H.O., Julin, A.M., 1979, toxicity of the herbicide glyphosate and several of its transformation to fish and aquatic invertebrates - Archives of Environmental Contamination and toxicology, Volume 8, Pages 269 to 278, DACO: 9.3.2,9.3.4,9.5.2.1,9.5.2.2 2462257 Brewster, D.W., Warren, J., Hopkins, W.E., 1991, Metabolism of glyphosate in Sprague-Dawley Rats: Tissue Distribution, identification and Quantitation of Glyphosate-Derived Material following a single Oral Dose - Fundamental and Applied toxicology, Volume 17, Pages 43 to 51, DACO: 9.7 2469274 Correia, F.V., Moreira, J.C., 2010, Effects of Glyphosate and 2,4-D on earthworms (Eisenia fetida) in Laboratory Tests - Bulletin of Environmental Contamination and

Toxicology, Volume 85, Pages 264 to 268, DACO: 9.2.3



2469299 2469300	Jayawardena, U.A., Navaratne, A.N., Amerasinghe, P.H., Rajakaruna, R.S., 2011, Acute and chronic toxicity of four commonly used agricultural pesticides on the Asian common toad, <i>Bufo melanostictus</i> Schneider - Journal of the National Science Foundation of Sri Lanka, Volume 39, Number 3, Pages 267 to 276, DACO: 9.9 Jones, D.K., John, L., Hammond, J.I., Relyea, R.A., 2010, Roundup and amphibians; the importance of concentration, application time and stratification - Environmental toxicology and Chemistry, Volume 29, Number 9, Pages 2016 to 2025, DACO: 9.9
2469301	Jones, D.K., Hammond, J.I., Relyea, R.A., 2010, Competitive stress can make the herbicide Roundup more deadly to larval amphibians - Environmental toxicology and Chemistry Volume 30, Number 2, Pages 446 to 454, DACO: 9.9
2469302	Edge, C.B., Gahl, M.K., Pauli, B.D., Thompson, D.G., Houlahan, J.E., 2011, Exposure of juvenile green frogs ( <i>Lithobates clamitans</i> ) in littoral enclosures to a glyphosate-based herbicide - Ecotoxicology Environmental Safety, Volume 74, Pages 1363 to 1369, DACO: 9.9
2469303	Tsui, M.T.K., Chu, L.M., 2003, Aquatic toxicity of glyphosate-based formulations: comparison between different organisms and the effects of environmental factors - Chemosphere, Volume 52, Pages 1189 to 1197, DACO: 9.4.3
2469311	Reinecke, A,J. Helling, B., Louw, K., Fourie, J. and Reinecke, S.A., 2002, The impact of different herbicides and cover crops on soil biological activity in vineyards in the Western Cape, South Africa - Pedobiologia, Volume 46, Pages 475 to 484, DACO: 9.2.7
2469317	Renaud, A, Poinsot-Balaguer, Cortet, J. Le Petit, J., 2004, influence of four soil maintenance practices on collembola communities in a Mediterranean vineyard - Pedobiologia, Volume 48, Pages 623 to 630, DACO: 9.2.7
2469318	Sullivan, T.P. and Sullivan, D.S., 2003, Vegetation management and ecosystem disturbance: impact of glyphosate herbicide on plant and animal diversity in terrestrial systems - Environmental Review, Volume 11, Pages 37 to 59, DACO: 9.2.7
2469320	Haughton, A.L., Bell, J.R., Boatman, N.D. and Wilcox, A., 2001, The effect of the herbicide glyphosate on non-target spiders: Part II. indirect effects on <i>Lepthyphantes tenuis</i> in field margins - Pest management Science, Volume 57, Pages 1037 to 1042, DACO: 9.2.7
2469321	House, G.J., 1989, Soil arthropods from weed and crop roots of an agroecosystem in a wheat-soybean-corn rotation: impact of tillage and herbicides - Agriculture, Ecosystems and Environment, Volume 25, Pages 233 to 244, DACO: 9.2.7
2469322	Abdelghani, A.A., Tchounwou, P.B., Anderson, A.C., Sujono, H., Heyer, L.R. and Monkiedje, A., 1997, toxicity evaluation of single and chemical mixtures of Roundup, Garlon-3A, 2,4-D, and Syndets surfactant to channel catfish ( <i>Ictalurus punctatus</i> ), bluegill sunfish ( <i>Lepomis microchirus</i> ) and crawfish ( <i>Procambarus spp.</i> ) - Environmental toxicology and Water Quality, Volume 12, Pages 237 to 243, DACO: 9.3.4,9.5.2.2,9.5.2.3

2469323 Servizi, J.A., Gordon, R.W. and Martens, D.W., 1987, Acute toxicity of Garlon 4 and Roundup herbicides to salmon, daphnia and trout - Bulletin of Environmental Contamination and toxicology, Volume 39, Pages 15 to 22, DACO: 9.3.2,9.5.2.1,9.5.2.4 2469324 Wang, N. Besser, J.M., Buckler, D.R., Honegger, J.L., Ingersolls, C.G., Johnson, B.T., Kurtzweil, M.L., Macgregor, J. and McKee, M.J., 2005, influence of sediment on the fate and toxicity of a polyethoxylated tallowamine surfactant system (MON 1818) in aquatic microcosms - Chemosphere, Volume 59, Pages 545 to 551, DACO: 9.3.2 2469798 Braush, J.M., Beall, B. and Smith, P.N., 2007, Acute and sub-lethal toxicity of three POEA surfactant formulation to Daphnia magna - Bulletin of Environmental Contamination and toxicology, Volume 78, Pages 510 to 514, DACO: 9.3.2 2469800 Bringolf, R.B., Cope, W.G., Mosher, S., Barnhart, M.C. and Shea, D., 2007, Acute and chronic toxicity of glyphosate compounds to Glochidia and juveniles of *Lampsilis* siliquoidea (Unionidae) - Environmental toxicology and chemistry, Volume 26, Number 10, Pages 2094 to 2100, DACO: 9.3.4 2469801 Kelly, D.W., Poulin, R., Tompkins, D.M. and Townsend, C.R., 2010, Synergistic effects of glyphosate formulation and parasite infection on fish malformations and survival - Journal of Applied Ecology, Volume 47, Pages 498 to 504, DACO: 9.5.2.3 do Carmo Langiano, V. and Martinez, C.B.R., 2008, toxicity and effects of a 2469802 glyphosate-based herbicide on the Neotropical fish *Prochilodus lineatus* -Comparative Biochemistry and Physiology, Part C, Volume 147, Pages 222 to 231, DACO: 9.5.2.3 2469807 Vendrell, E., Gomez, D., Ferraz, B., Sabater, C. and Carrasco, J.M., 2009, Effect of glyphosate on growth of four freshwater species of phytoplankton: a microplate bioassay - Bulletin of Environmental Contamination and Toxicology, Volume 82, Pages 538 to 542, DACO: 9.8.2 Cedergreen, N. and Streibig, J.C., 2005, The toxicity of herbicides to non-target 2469808 aquatic plants and algae: assessment of predictive factors and hazard - Pest management Science, Volume 61, Pages 1152 to 1160, DACO: 9.8.2,9.8.5 2469809 Relyea, R.A., 2005, The lethal impacts of Roundup and predatory stress on six species of North American tadpoles - Archives of Environmental Contamination and toxicology, Volume 48, Pages 351 to 357, DACO: 9.9 K. Cauble, R. S. Wagner, 2005, Sublethal Effects of the Herbicide Glyphosate on 2469810 Amphibian - Bulletin of Environmental Contamination and toxicology, Volume 75, Pages 429 to 435, DACO: 9.9 Achiorno, Villalobos and Ferrari, 2008, toxicity of the herbicide glyphosate to 2469814 Chordodes nobilii (Gordiida, Nematomorpha) - Chemosphere, Volume 71, Pages 1816 to 1822, DACO: 9.3.4 2469815 J. L. Alberdi, M. E. Senz, W. D. Di Marzio, M. C. tortorelli, 1996, Comparative Acute toxicity of Two Herbicides, Paraguat and Glyphosate, to *Daphnia magna* and *D*. spinulata - Bulletin of Environmental Contamination and toxicology, Volume 57, Pages 229 to 235, DACO: 9.3.2,9.3.4

2469827	United States Environmental Protection Agency, 2008, Risks of glyphosate use to Federally threatened California red-legged frog ( <i>Rana aurora draytonii</i> ) - , DACO: 9.9
2469828	W.H. Haller and R.K. Stocker, 2011, toxicity of 19 adjuvants to juvenile <i>Lepomis macrochirus</i> (bluegill sunfish) - Environmental toxicology and Chemistry, Volume 22, Pages 3, Pages 615 to 619, DACO: 9.5.2.2
2469830	C.J. Henry, K.F. Higgins and K.J. Buhl, 1994, Acute toxicity and Hazard Assessment of Rodeo, X-77 Spreader, and Chem-Trol to Aquatic invertebrates - Archives of Environmental Contamination and toxicology. 27: 392-399, DACO: 9.3.4
2469834	R. C. Lajmanovich, M. T. Sandoval and P. M. Peltzer, 2003, induction of Mortality and Malformation in <i>Scinax nasicus</i> Tadpoles Exposed to Glyphosate formulations - Bulletin of Environmental Contamination and toxicology, Volu70:612-618, DACO: 9.9
2469836	M.T. K. Tsui and L. M. Chu, 2004, Comparative toxicity of Glyphosate-Based Herbicides: Aqueous and Sediment Porewater Exposures - Archives of Environmental Contamination and toxicology, Volume 46, Pages 316 to 323, DACO: 9.3.4
2482635	Sabine Stachowski-Haberkorna, Beatriz Becker, Dominique Mariec, Hansy Haberkornd, Louis Coroller and Denis de la Broisea, 2008, Impact of Roundup on the marine microbial community, as shown by an in situ microcosm experiment - Aquatic toxicology, Volume 89, Pages 232 to 241, DACO: 9.9
2482636	Sullivan, D.S. and Sullivan, T.P., 1997, Non-Target Impacts of the Herbicide Glyphosate: a Compendium of References And Abstracts - information Report. Applied Mammal Research institute; 4th Edition, DACO: 9.9
2482637	Kaifeng Sun, Weijie Liu, Lili Liu, Na Wang and Shunshan Duan, 2013, Ecological risks assessment of organophosphorus pesticides on bloom of <i>Microcystis wesenbergii</i> - international Biodeterioration and Biodegradation, Volume 77, Pages 98 to 105, DACO: 9.8.2
2482638	Srinivas Sura, Marley Waiser, Vijay Tumber, John R. Lawrence, Allan J. Cessna, and Nancy Glozier, 2013, Effects of Glyphosate and Two Herbicide Mixtures on Microbial Communities in Prairie Wetland Ecosystems: A Mesocosm Approach - Journal of Environmental Quality, Volume 41, Pages 732 to 743, DACO: 9.8.2
2482640	C.G. van Ginkel, C. Gancet, M. Hirschen, M. Galobardes, Ph. Lemaire and J. Rosenblom, 2008, Improving ready biodegradability testing of fatty amine derivatives - Chemosphere, Volume 73, Pages 506 to 510, DACO: 9.9
2482641	White, A.L. and Boutin, C., 2007, Herbicidal effects of non-target vegetation: Investigating the limitation of current pesticide registration guidelines - Environmental toxicology and Chemistry, Volume 26, Number 12, Pages 2634 to 2643, DACO: 9.9
2482642	J.B. Wyrill, III and O.C. Burnside, 1977, Glyphosate toxicity to Common Milkweed and Hemp Dogbane as influenced by Surfactants - Weed Science, Volume 25, Number 3, Pages 275 to 287, DACO: 9.9
2482643	Dong-Mei Zhou, Yu-Jun Wang, Long Cang, Xiu-Zhen Hao, Xiao-San Luo, 2004, Adsorption and cosorption of cadmium and glyphosate on two soils with different characteristics- Chemosphere, Volume 57, Pages 1237 to 1244, DACO: 9.9

2482645	D.G. Thompson, 2011, Ecological Impacts of Major forest-Use Pesticides - Ecological Impacts of toxic Chemicals, Chapter 5, Pages 88 to 110, DACO: 9.9
2482647	I.D. Thompson, J. A. Baker, C.R Jastrebski, J. Dacosta, J. Fryxell and D. Corbett, 2008, Effects of post-harvest silviculture on use of boreal forest stands by amphibians and marten in Ontario - The forestry Chronicle, Volume 84, Number 5, Pages 741 to 747, DACO: 9.9
2482648	H. M. Thompso, S. L. Levine, J. Doering, S. Norman, P. Manson, P. Sutton and G. von Mrey., 2014, Evaluating exposure and potential effects on honeybee brood ( <i>Apis mellifera</i> ) development using glyphosate as an example - integrated Environmental Assessment and Management, Volume 10, Issue 3, Pages 463 to 470, DACO: 9.2.4.3
2482649	M. S. Vera, L. Lagomarsino, M. Sylvester, G. L. Perez, P. Rodriguez, H. Mugni, R. Sinistro, M. Ferraro, C. Bonetto, H. Zagarese and H. Pizarro, 2010, New evidences of Roundup (glyphosate formulation) impact on the periphyton community and the water quality of freshwater ecosystems - Ecotoxicology, Volume 19, Pages 710 to 721, DACO: 9.8.2
2482650	M. S. Vera, E. Di Fiori, L. Lagomarsino, R. Sinistro, R. Escaray, M. M. Iummato, A. Juarez, M. d. C. Rios de Molina, G.Tell and H. Pizarro, 2012, Direct and indirect effects of the glyphosate formulation Glifosato Atanor on freshwater microbial communities - Ecotoxicology, Volume 21, Pages 1805 to 1816, DACO: 9.8.2
2482652	Barabara F. Wojtaszek, Bozena Stazbik, Derek T. Chartrand, Gerald R. Stephenson and Dean G. Thompson, 2004, Effects of Vision Herbicide on mortality, avoidance response and growth of amphibian larvae in two forest wetlands - Environmental toxicology and Chemistry, Volume 23, Number 4, Pages 832 to 842, DACO: 9.9
2482655	Y. Zhou, Y. Wang, D. Hunkeler, F.Zwahlen and J. Boillat, 2010, Differential Transport of Atrazine and Glyphosate in Undisturbed Sandy Soil Column - Soil and Sediment Contamination, Volume 19, Pages 365 to 377, DACO: 9.2.3
2482656	Chui-Fan Zhou, Yu-Jun Wang, Cheng-Cheng Li, Rui-Juan Sun, Yuan-Chun Yu and Dong-Mei Zhou, 2013, Subacute toxicity of copper and glyphosate and their interaction to earthworm ( <i>Eisenia fetida</i> ) - Environmental Pollution, Volume 180, Pages 71 to 77, DACO: 9.2.3
2203558	United States Environmental Protection Agency, 2009, Registration Review - Preliminary Problem formulation for the Ecological Risk and Drinking Water Exposure Assessments for Glyphosate and Its Salts, DACO: 12.5
2203559	United States Environmental Protection Agency, 2008, Risk of Glyphosate Use to Federally Threatened California Red-Legged Frog ( <i>Rana aurora draytonii</i> ) - Pesticide Effects Determination, DACO: 12.5
2203560	United States Environmental Protection Agency, 1993, Reregistration Eligibility Decision (RED) Glyphosate, DACO: 12.5
2391580	Joint Meeting on Pesticide Residues, 2004, Pesticide Residues in Food - 2004 - Joint FAO/WHO Meeting on Pesticide Residues - Part II - toxicological, DACO: 12.5.4

2391581	European Food Safety Authority, 2009, Reasoned Opinion - Modification of the Residue Definition of Glyphosate in Genetically Modified Maize Grain and Soybeans, and in Products of Animal Origin - Summary: ESFA Journal 2009, Volume 7, Number 9, DACO: 12.5.4
2443642	Pesticide Safety Directorate, 2011, AIR 2 Project: Renewal of the inclusion of Active Substances in Annex I to Council Directive 91/414/EEC, DACO: 12.5
2443643	European Commission, 2002, Review report for the active substance glyphosate Finalised in the Standing Committee on Plant Health at its meeting on 29 June 2001 in view of the inclusion of glyphosate in Annex I of Directive 91/414/EEC, DACO: 12.5
2443644	European Food Safety Authority, 2014, REASONED OPINION Modification of the Residue definition of glyphosate in genetically modified maize grain and soybeans, and in products of animal origin, DACO: 12.5
2443645	Shaner, Dale L., 1999, The impact of glyphosate-tolerant crops on the use of other herbicides and on resistance management - Pest Management Science, Volume 56, Pages 320 to 326, DACO: 12.5
2443646	United States Environmental Protection Agency, 2007, Federal Register, Volume 72, Number 22, Friday, February 2, 2007 - Notices, DACO: 12.5
2443647	United States Environmental Protection Agency, 2013, Federal Register, Volume 78, Number 84, Wednesday, May 1, 2013 - Rules and Regulations, DACO: 12.5
2443648	United States Environmental Protection Agency, 2009, Glyphosate. Human-Health Assessment Scoping Document in Support of Registration Review., DACO: 12.5
2443650	United States Environmental Protection Agency, 2009, Glyphosate Summary Document Registration Review: initial Docket, DACO: 12.5
2443651	United States Environmental Protection Agency, 2008, Glyphosate and Pyrithiobac Sodium Summary of Analytical Chemistry and RESIDue Data DP Number: 346713, DACO: 12.5
2443653	United States Environmental Protection Agency, 2006, Glyphosate Human Health Risk Assessment for Proposed Use on Indian Mulberry and Amended Use on Pea, Dry. PC Code: 417300, Petition No: 5E6987, DP Num: 321992, Decision No. 360557., DACO: 12.5
2459635	European Commission, 2002, European Commission Review report for the active substance glyphosate, DACO: 12.5
2460765	United States Environmental Protection Agency, 2000, Dix, M. E. 1998. Glyphosate acid - Determination of aquatic metabolism under anaerobic conditions. Springborn Laboratories Study No.: 13582.0795.6101.755. Unpublished study performed by Springborn Laboratories, inc., Wareham, MA; and submitted by industria Prodotti Chimici S.P.A. Milan, ITALY US EPA DER MRID 44621801, DACO: 12.5,8.2.3.5.4
2469262	United States Environmental Protection Agency, 2009, Guidance for Selecting input Parameters in Modelling the Environmental Fate and Transport of Pesticides: Version 2.1, DACO: 12.5.8

2469811	Water Framework Directive - United Kingdom Technical Advisory Group (WFD-UKTAG), 2010, Metamorphosis and Development Proposed EQS for Water Framework Directive Annex VIII substances: glyphosate (For consultation), DACO: 12.5.8,12.5.9
2469818	Chemical Review Section, National Registration Authority for Agricultural and Veterinary Chemicals of Australia, 1996, NRA Special review of glyphosate, DACO: 12.5
2469820	M.C. Arregui, et al, 2010, informe acerca del grado de toxicidad del glifosato - Direccion de Asuntos Juridicios. Universidad Nacional del Littoral, Republica de Argentina. Expte No 542212., DACO: 12.5

# **Unpublished Information**

1213200	2006, Tier II Summary: Environmental Chemistry and Fate Data. Includes Appendix 1-4. Note to the Reviewer: Glyphosate Acid Technical Herbicide - Summary of Physiochemical Properties, DACO: 12.7,8.1,8.2.1,8.2.3.1,8.2.4.1
1213222	2006, Tier II Summary: Environmental toxicology Data, DACO: 12.7,9.1,9.2.1,9.2.4.2,9.3.1,9.4.1,9.5.1,9.6.1,9.7.1,9.8.1
2439855	2010. Phosphate Ester, Tallowamine, Ethoxylated. Human health risk assessment to support proposed exemption from the requirement of a tolerance when used as inert ingredients in pesticide formulations. DACO: 12.5
1767175	1996, National Registration Authority - NRA Special Review of Glyphosate, DACO: 8.6,9.9
2459643	1999, Glyphosate Acid-determination of Soil Metabolism under aerobic conditions - US EPA DER MRID 44125717, DACO: 12.5,8.2.3.4.2
2459644	1998, Metabolism under aerobic conditions - US EPA DER MRID 44125717, DACO: 12.5,8.2.4.2
2460726	1996, Glyphosate acid: adsorption and desorption properties of 5 soils, DACO: 12.5,8.2.4.3
2460732	1983, Solubility, volatility, adsorption and partition coefficients, leaching and aquatic metabolism of MON 0573 and MON 0101 , DACO: 12.5,8.2.4.3
2460761	1996, Glyphosate acid: [p-methylene- <sup>14</sup> C] glyphosate acid: photodegradation inion soil by natural sunlight. PTRL Project No.: 547W. DACO: 12.5,8.2.3.3.1
2460762	1996. Glyphosate acid: [P-methylene- <sup>14</sup> C] glyphosate acid: aerobic soil metabolism. Laboratory Project ID: 548W. DACO: 12.5,8.2.3.4.2
2460763	1996. Aerobic metabolism of [1~CJg1yphosate in sandy loam and silt loam soils with biometer flask. PTRL Report ND. 1301. PTRL Study No. 368. R.D. No. 1031. DACO: 12.5,8.2.3.4.2
2460764	1999. Glyphosate Acid - Determination of Aquatic Metabolism Under Anaerobic Conditions. DACO: 12.5,8.2.3.5.4
2460766	1990. Anaerobic aquatic metabolism of [14C] glyphosate. DACO: 12.5,8.2.3.5.4

2460767	1999. Field Soil Dissipation of Glyphosate Acid. DACO: 12.5,8.3.2
2462211	2000. Glyphosate acid: residue levels in soil after applications to turf and to bare soil for trials conducted in California during 1995-1996. DACO: 12.5,8.3.3
2462212	1985. ZPMG-95-SD-0 1. DACO: 12.5,9.4.8
2462213	1982, US EPA DER of forest ecosystem study - residues of glyphosate, aminomethylphosphoric acid and N-nitroglyphosate in forest foliage and litter and on Mylar spray interceptors following aerial application (US EPA MRID 246658). DACO: 12.5,8.3.3.2
2462214	1985, US EPA DER of two studies (MRID 00093922 and 00084657) - residues of glyphosate, aminomethylphosphonic acid and N-nitrosoglyphosate in forest soil and water following aerial application - US EPA DER MRID 2008884, DACO: 12.5,8.3.3.2
2462215	1992. Dissipation of glyphosate and aminomethylphosphonic acid in forestry sites. (MRID 41552801) - US EPA DER MRID 2008911, DACO: 12.5,8.3.3.2
2462216	1984. Roundup herbicide dissipation in cool climate forest soil and leaf litter - US EPA DER MRID 2008874, DACO: 12.5,8.3.3.1
2462217	1992. Dissipation of glyphosate and aminomethylphosphonic acid in forestry sites. (MRID 41552801) - US EPA DER MRID 2020439, DACO: 12.5,8.3.3.2
2462218	1982. Roundup Herbicide forest Ecosystem Study; part I: residues of Glyphosate, Aminomethylphosphonic Acid and N-Nitroso-glyphosate in forest Soil and Water following Aerial application of Roundup Herbicide - US EPA DER MRID 2008872, DACO: 12.5,8.3.3.2
2462219	1992, Aerobic biotransformation of a variety of studies (MRIDs 41742901, 41723701, 41723601, 41543202, 41543201, 40541305, 40881601) - US EPA DER MRID 2008913, DACO: 12.5,8.2.3.4.2
2469255	2010, Ecological risk assessment of surfactants associated with herbicide applications in rights-of-way areas - Ph.D. theses: Division of Crop and Pest Science, Massachusetts Department of Agricultural Resources, DACO: 12.5.9
2469304	2001. Glyphosate: Acute toxicity to larvae of the Pacific oyster ( <i>Crassostrea gigas</i> ) of an SL formulation - US EPA DER MRID 45374006, DACO: 12.5,9.4.3
2469305	2002. Glyphosate: Acute toxicity to mysid shrimp ( <i>Mysidopsis bahia</i> ) of a SL formulation - US EPA DER MRID 45374004, DACO: 12.5,9.4.2
2469307	1981. Acute toxicity of MON-8000 to embryos - larvae of eastern oysters ( <i>Crassostrea virginica</i> ) - US EPA DER MRID 2050537, DACO: 12.5,9.4.2
2469310	1981. Acute toxicity of MON-8000 to mysid shrimp ( <i>Mysidopsis bahia</i> ) - US EPS DER MRID 2050538, DACO: 12.5,9.4.2
2469261	2013, Report 2: Study Design and Methodology of the 2012 ELA POEA Mesocosm Experiments - Report prepared for: National Contaminants Advisory Group, Ecosystem Science, Fisheries and Oceans Canada, DACO: 8.3.3.1,9.5.2.2